

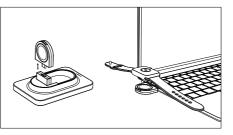
PDF

Charge your watch wirelessly

Click the power button and attach the watch to the watch module to charge the watch.

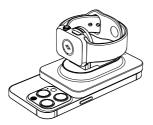


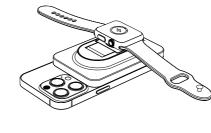
Modular design, detachable watch module can be connected to the power supply for independent use.



Wirelessly charge mobile phones and watches at the same time

1.When charging a mobile phone, attach the watch to the watch module to wirelessly charge the watch. 2.When the device is in a shutdown state, you need to click the power button to turn on the device before it can be turned on Wireless charging of watches





Mobile phone stand function Open the watch module bracket to use the bracket function.

90° 🧪



Charging Precautions

- This device is not compatible with non-MagSafe phone cases. • Do not use an adapter less than 5W.For better performance, it is recommended to use an adapter above 20W. · Wireless charging is more convenient, but limited by the current wireless charging technology, the charging speed will be slower than wired charging.
- · High temperatures will decrease charging speed and limit power, which is a physical phenomena for all chargers.
- It is recommended to use it below 25°C for better performance. Both the phone case and the distance between phone and charger will affect charging speed, which is decreased by distance augment.

Safety Precautions

- Store this product in a cool dry place.
- Do not store this product in a high temperature or humid environment.
- The operating temperature should be between 0°C and 40°C (32°F and 104°F).
- · If this product needs service or repair, please contact qualified repair personnel. Incorrect reassembly may result in a fire or risk of personal injury.
- The product may generate heat during charging, which is a normal phenomenon and there is nothing to worry about. . Do not expose this product to heat or fire.
- Do not use harmful chemicals or detergents to clean this product. Improper use, dropping or excessive force may cause damage to this product.

Applicable equipment

Applicable devices for wireless charging

Samsung S9 Plus/S10/S10 Plus/Note 10/Note 10 Plus and above models

Huawei P30 Pro/Mate 30/Mate 30 Pro/P40 Pro and above models

lphone 8/lphone 8Plus/lphone X/lphone XS Max/Xr/11/11 Pro /11 Pro Max and above

Applicable devices for magnetic wireless charging Iphone 12/13/14 series and above models and all Apple Watch series

Specification

Model: Capacity: Rated capacity: Type-C input: Type-C output: Wireless output: Watch module input: Watch module output: Transmission distance: Charging efficiency: Size: Weight:

L-WP-05A1 5000mAh/3.85V/19.25wh 3000mAh(5V2A) 5V3A, 9V2.2A, 12V1.67A 5V2A, 9V2 2A, 12V1 67A 5W. 7.5W. 10W. 15W 5V1A 3W max ≤3**-**6mm ≥75% 104×70×17mm ≈143G (NW

Standard accessories



2 in 1 magnetic wireless charging power bank C to C charging cable



Product manual

FCC Warnning:

This equipment has been tested and found to comply with the limits for a Class B digital device, pursuant to part 15 of the FCC Rules. These limits are designed to provide reasonable protection againstharmful interference in a residential installation. This equipment generates, uses and can radiateradio frequency energy and, if not installed and used in accordance with the instructions, maycause harmful interference to radio communications. However, there is no guarantee thatinterference will not occur in a particular installation. If this equipment does cause harmfulinterference to radio or television reception, which can be determined by turning the equipmentoff and on, the user is encouraged to try to correct the interference by one or more of thefollowing measures:

· Reorient or relocate the receiving antenna.

Increase the separation between the equipment and receiver.
Connect the equipment into an outlet on a circuit different from that to which the receiver is connected.

• Consult the dealer or an experienced radio/TV technician for help.

Caution: Any changes or modifications to this device not explicitly approved by manufacturer could void your authority to operate this equipment.

This device complies with part 15 of the FCC Rules. Operation is subject to the following two conditions:

(1)This device may not cause harmful interference, and (2) this device must accept any interference received, including interference that may cause undesired operation. This equipment complies with FCC radiation exposure limits set forth for an uncontrolled environment. This equipment should be installed and operated with minimum distance 0cm between the radiator and your body.