Configuration Photographs

Radiated Emissions (30MHz - 1GHz)



(Front View)

The EUT is placed at the center of the turn table

Configuration Photographs


Radiated Emissions (30MHz - 1GHz)



The EUT is placed at the center of the turn table

Configuration Photographs

Radiated Emissions (Above 1GHz)



The EUT is placed at the center of the turn table

Configuration Photographs

Radiated Emissions (Above 1GHz)

(Back View)




The EUT is placed at the center of the turn table

Configuration Photographs


Worst-Case Conducted Emissions

(Front View)



Configuration Photographs

Worst-Case Conducted Emissions



(Left View)

Configuration Photographs

Worst-Case Conducted Emissions

