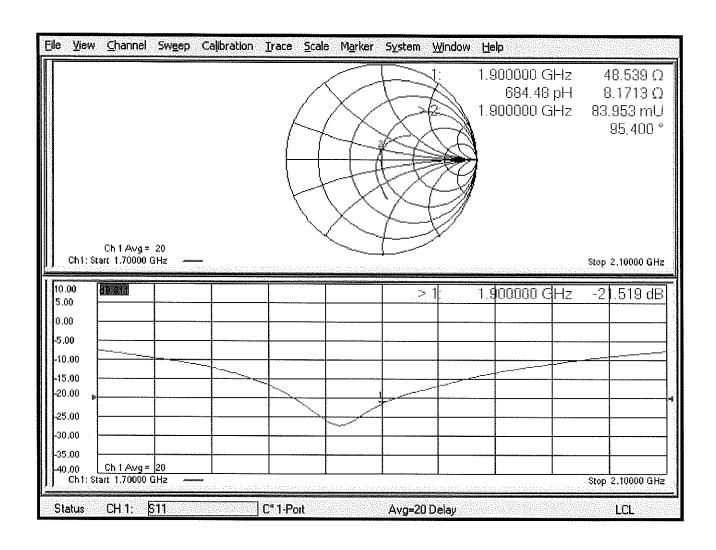
Impedance Measurement Plot for Body TSL



Calibration Laboratory of Schmid & Partner Engineering AG Zeughausstrasse 43, 8004 Zurich, Switzerland





Schweizerischer Kalibrierdienst Service suisse d'étalonnage Servizio svizzero di taratura Swiss Calibration Service

Accredited by the Swiss Accreditation Service (SAS)

The Swiss Accreditation Service is one of the signatories to the EA

Multilateral Agreement for the recognition of calibration certificates

Accreditation No.: SCS 0108

Client

PC Test

Certificate No: D2450V2-719_Aug17

CALIBRATION CERTIFICATE

Object

D2450V2 - SN:719

Calibration procedure(s)

QA CAL-05.v9 (3) A. 42-1 (444-4) (44-4-4)

Calibration procedure for dipole validation kits above 700 MHz

8/27/17

Extended

Calibration date:

August 17, 2017 (1995) 17 (1995) 18 (1995) 1995

7/19/2018

This calibration certificate documents the traceability to national standards, which realize the physical units of measurements (SI). The measurements and the uncertainties with confidence probability are given on the following pages and are part of the certificate.

All calibrations have been conducted in the closed laboratory facility: environment temperature $(22 \pm 3)^{\circ}$ C and humidity < 70%.

Calibration Equipment used (M&TE critical for calibration)

Primary Standards	ID#	Cal Date (Certificate No.)	Scheduled Calibration
Power meter NRP	SN: 104778	04-Apr-17 (No. 217-02521/02522)	Apr-18
Power sensor NRP-Z91	SN: 103244	04-Apr-17 (No. 217-02521)	Apr-18
Power sensor NRP-Z91	SN: 103245	04-Apr-17 (No. 217-02522)	Apr-18
Reference 20 d8 Attenuator	SN: 5058 (20k)	07-Apr-17 (No. 217-02528)	Apr-18
Type-N mismatch combination	SN: 5047.2 / 06327	07-Apr-17 (No. 217-02529)	Apr-18
Reference Probe EX3DV4	SN: 7349	31-May-17 (No. EX3-7349_May17)	May-18
DAE4	SN: 601	28-Mar-17 (No. DAE4-601_Mar17)	Mar-18
Secondary Standards	1D #	Check Date (in house)	Scheduled Check
Power meter EPM-442A	SN: GB37480704	07-Oct-15 (in house check Oct-16)	în house check: Oct-18
Power sensor HP 8481A	SN: US37292783	07-Oct-15 (in house check Oct-16)	In house check: Oct-18
Power sensor HP 8481A	SN: MY41092317	07-Oct-15 (in house check Oct-16)	In house check: Oct-18
RF generator R&S SMT-06	SN: 100972	15-Jun-15 (in house check Oct-16)	In house check: Oct-18
Network Analyzer HP 8753E	SN: US37390585	18-Oct-01 (in house check Oct-16)	in house check: Oct-17
	Name	Function	Signature
Calibrated by:	Michael Weber	Laboratory Technician	H.Hebes
Approved by:	Katja Pokovic	Technical Manager	All H

Issued: August 17, 2017

This calibration certificate shall not be reproduced except in full without written approval of the laboratory.

Calibration Laboratory of

Schmid & Partner
Engineering AG
Zeughausstrasse 43, 8004 Zurich, Switzerland





S Schweizerischer Kalibrierdienst
C Service suisse d'étalonnage
Servizio svizzero di taratura

Swiss Calibration Service

Accredited by the Swiss Accreditation Service (SAS)

The Swiss Accreditation Service is one of the signatories to the EA

Multilateral Agreement for the recognition of calibration certificates

Accreditation No.: SCS 0108

Glossary:

TSL

tissue simulating liquid

ConvF

sensitivity in TSL / NORM x,y,z

N/A

not applicable or not measured

Calibration is Performed According to the Following Standards:

- a) IEEE Std 1528-2013, "IEEE Recommended Practice for Determining the Peak Spatial-Averaged Specific Absorption Rate (SAR) in the Human Head from Wireless Communications Devices: Measurement Techniques", June 2013
- b) IEC 62209-1, "Measurement procedure for the assessment of Specific Absorption Rate (SAR) from hand-held and body-mounted devices used next to the ear (frequency range of 300 MHz to 6 GHz)", July 2016
- c) IEC 62209-2, "Procedure to determine the Specific Absorption Rate (SAR) for wireless communication devices used in close proximity to the human body (frequency range of 30 MHz to 6 GHz)", March 2010
- d) KDB 865664, "SAR Measurement Requirements for 100 MHz to 6 GHz"

Additional Documentation:

e) DASY4/5 System Handbook

Methods Applied and Interpretation of Parameters:

- Measurement Conditions: Further details are available from the Validation Report at the end
 of the certificate. All figures stated in the certificate are valid at the frequency indicated.
- Antenna Parameters with TSL: The dipole is mounted with the spacer to position its feed point exactly below the center marking of the flat phantom section, with the arms oriented parallel to the body axis.
- Feed Point Impedance and Return Loss: These parameters are measured with the dipole
 positioned under the liquid filled phantom. The impedance stated is transformed from the
 measurement at the SMA connector to the feed point. The Return Loss ensures low
 reflected power. No uncertainty required.
- Electrical Delay: One-way delay between the SMA connector and the antenna feed point. No uncertainty required.
- SAR measured: SAR measured at the stated antenna input power.
- SAR normalized: SAR as measured, normalized to an input power of 1 W at the antenna connector.
- SAR for nominal TSL parameters: The measured TSL parameters are used to calculate the nominal SAR result.

The reported uncertainty of measurement is stated as the standard uncertainty of measurement multiplied by the coverage factor k=2, which for a normal distribution corresponds to a coverage probability of approximately 95%.

Certificate No: D2450V2-719_Aug17

Page 2 of 8

Measurement Conditions

DASY system configuration, as far as not given on page 1.

DASY Version	DASY5	V 52.10.0
Extrapolation	Advanced Extrapolation	
Phantom	Modular Flat Phantom	
Distance Dipole Center - TSL	10 mm	with Spacer
Zoom Scan Resolution	dx, dy , $dz = 5 mm$	
Frequency	2450 MHz ± 1 MHz	

Head TSL parameters

The following parameters and calculations were applied.

	Temperature	Permittivity	Conductivity
Nominal Head TSL parameters	22.0 °C	39.2	1.80 mho/m
Measured Head TSL parameters	(22.0 ± 0.2) °C	37.8 ± 6 %	1.86 mho/m ± 6 %
Head TSL temperature change during test	< 0.5 °C		

SAR result with Head TSL

SAR averaged over 1 cm ³ (1 g) of Head TSL	Condition	
SAR measured	250 mW input power	13.3 W/kg
SAR for nominal Head TSL parameters	normalized to 1W	51.9 W/kg ± 17.0 % (k=2)

SAR averaged over 10 cm ³ (10 g) of Head TSL	condition	
SAR measured	250 mW input power	6.15 W/kg
SAR for nominal Head TSL parameters	normalized to 1W	24.3 W/kg ± 16.5 % (k=2)

Body TSL parameters

The following parameters and calculations were applied.

	Temperature	Permittivity	Conductivity
Nominal Body TSL parameters	22.0 °C	52.7	1.95 mho/m
Measured Body TSL parameters	(22.0 ± 0.2) °C	51.9 ± 6 %	2.03 mho/m ± 6 %
Body TSL temperature change during test	< 0.5 °C		

SAR result with Body TSL

SAR averaged over 1 cm ³ (1 g) of Body TSL	Condition	
SAR measured	250 mW input power	12.8 W/kg
SAR for nominal Body TSL parameters	normalized to 1W	50.1 W/kg ± 17.0 % (k=2)

SAR averaged over 10 cm ³ (10 g) of Body TSL	condition	
SAR measured	250 mW input power	6.00 W/kg
SAR for nominal Body TSL parameters	normalized to 1W	23.7 W/kg ± 16.5 % (k=2)

Certificate No: D2450V2-719_Aug17

Appendix (Additional assessments outside the scope of SCS 0108)

Antenna Parameters with Head TSL

Impedance, transformed to feed point	$55.7 \Omega + 7.0 j\Omega$
Return Loss	- 21.4 dB

Antenna Parameters with Body TSL

Impedance, transformed to feed point	51.4 Ω + 8.1 jΩ
Return Loss	- 21.8 dB

General Antenna Parameters and Design

Electrical Delay (one direction)	1.150 ns
	<u> </u>

After long term use with 100W radiated power, only a slight warming of the dipole near the feedpoint can be measured.

The dipole is made of standard semirigid coaxial cable. The center conductor of the feeding line is directly connected to the second arm of the dipole. The antenna is therefore short-circuited for DC-signals. On some of the dipoles, small end caps are added to the dipole arms in order to improve matching when loaded according to the position as explained in the "Measurement Conditions" paragraph. The SAR data are not affected by this change. The overall dipole length is still according to the Standard.

No excessive force must be applied to the dipole arms, because they might bend or the soldered connections near the feedpoint may be damaged.

Additional EUT Data

Manufactured by	SPEAG
Manufactured on	September 10, 2002

DASY5 Validation Report for Head TSL

Date: 17.08.2017

Test Laboratory: SPEAG, Zurich, Switzerland

DUT: Dipole 2450 MHz; Type: D2450V2; Serial: D2450V2 - SN: 719

Communication System: UID 0 - CW; Frequency: 2450 MHz

Medium parameters used: f = 2450 MHz; $\sigma = 1.86$ S/m; $\epsilon_r = 37.8$; $\rho = 1000$ kg/m³

Phantom section: Flat Section

Measurement Standard: DASY5 (IEEE/IEC/ANSI C63.19-2011)

DASY52 Configuration:

• Probe: EX3DV4 - SN7349; ConvF(8.12, 8.12, 8.12); Calibrated: 31.05.2017;

• Sensor-Surface: 1.4mm (Mechanical Surface Detection)

Electronics: DAE4 Sn601; Calibrated: 28.03.2017

Phantom: Flat Phantom 5.0 (front); Type: QD 000 P50 AA; Serial: 1001

DASY52 52.10.0(1446); SEMCAD X 14.6.10(7417)

Dipole Calibration for Head Tissue/Pin=250 mW, d=10mm/Zoom Scan (7x7x7)/Cube 0:


Measurement grid: dx=5mm, dy=5mm, dz=5mm

Reference Value = 112.8 V/m; Power Drift = -0.01 dB

Peak SAR (extrapolated) = 26.9 W/kg

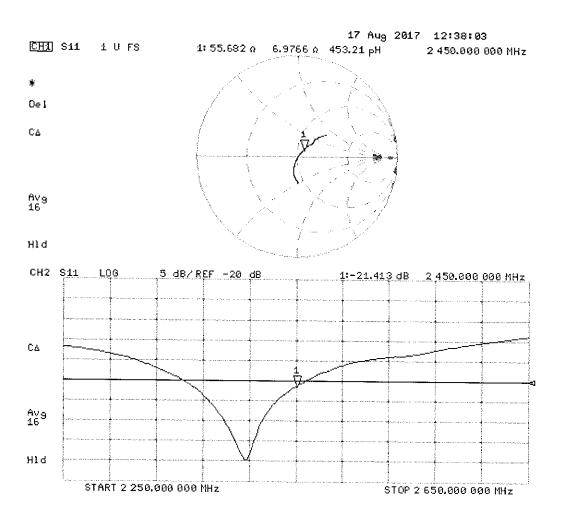
SAR(1 g) = 13.3 W/kg; SAR(10 g) = 6.15 W/kg

Maximum value of SAR (measured) = 21.6 W/kg



0 dB = 21.6 W/kg = 13.34 dBW/kg

Impedance Measurement Plot for Head TSL



DASY5 Validation Report for Body TSL

Date: 17.08.2017

Test Laboratory: SPEAG, Zurich, Switzerland

DUT: Dipole 2450 MHz; Type: D2450V2; Serial: D2450V2 - SN: 719

Communication System: UID 0 - CW; Frequency: 2450 MHz

Medium parameters used: f = 2450 MHz; $\sigma = 2.03$ S/m; $\varepsilon_r = 51.9$; $\rho = 1000$ kg/m³

Phantom section: Flat Section

Measurement Standard: DASY5 (IEEE/IEC/ANSI C63.19-2011)

DASY52 Configuration:

• Probe: EX3DV4 - SN7349; ConvF(8.1, 8.1, 8.1); Calibrated: 31.05.2017;

• Sensor-Surface: 1.4mm (Mechanical Surface Detection)

Electronics: DAE4 Sn601; Calibrated: 28.03.2017

Phantom: Flat Phantom 5.0 (back); Type: QD 000 P50 AA; Serial: 1002

• DASY52 52.10.0(1446); SEMCAD X 14.6.10(7417)

Dipole Calibration for Body Tissue/Pin=250 mW, d=10mm/Zoom Scan (7x7x7)/Cube 0:


Measurement grid: dx=5mm, dy=5mm, dz=5mm


Reference Value = 103.0 V/m; Power Drift = -0.07 dB

Peak SAR (extrapolated) = 25.2 W/kg

SAR(1 g) = 12.8 W/kg; SAR(10 g) = 6 W/kg

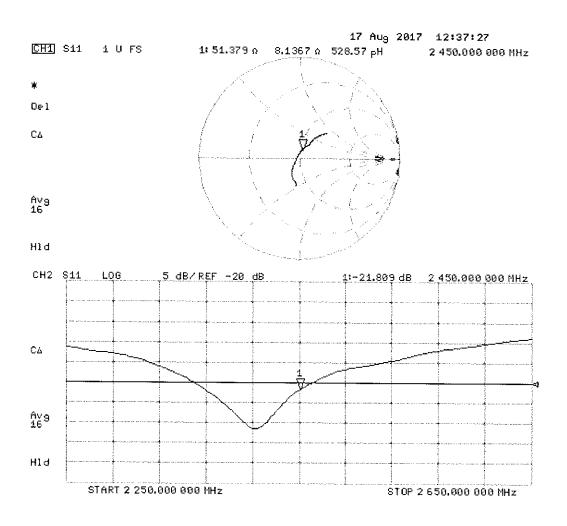
Maximum value of SAR (measured) = 19.8 W/kg





0 dB = 19.8 W/kg = 12.97 dBW/kg

Impedance Measurement Plot for Body TSL



PCTEST ENGINEERING LABORATORY, INC.



7185 Oakland Mills Road, Columbia, MD 21046 USA Tel. +1.410.290.6652 / Fax +1.410.290.6654 http://www.pctest.com



Certification of Calibration

Object D2450V2 – SN: 719

Calibration procedure(s) Procedure for Calibration Extension for SAR Dipoles.

Extended Calibration date: 07/18/2018

Description: SAR Validation Dipole at 2450 MHz.

Calibration Equipment used:

Manufacturer	Model	Description	Cal Date	Cal Interval	Cal Due	Serial Number
Agilent	E4438C	ESG Vector Signal Generator	3/24/2017	Biennial	3/24/2019	MY42082385
Agilent	8753ES	S-Parameter Network Analyzer	9/14/2017	Annual	9/14/2018	US39170118
Amplifier Research	15S1G6	Amplifier	CBT	N/A	CBT	433971
Anritsu	ML2495A	Power Meter	11/28/2017	Annual	11/28/2018	1039008
Anritsu	MA2411B	Pulse Power Sensor	3/2/2018	Annual	3/2/2019	1207364
Anritsu	MA2411B	Pulse Power Sensor	11/15/2017	Annual	11/15/2018	1339007
Control Company	4040	Therm./Clock/Humidity Monitor	3/31/2017	Biennial	3/31/2019	170232394
Control Company	4352	Ultra Long Stem Thermometer	5/2/2017	Biennial	5/2/2019	170330156
Keysight	772D	Dual Directional Coupler	CBT	N/A	CBT	MY52180215
Keysight Technologies	85033E	Standard Mechanical Calibration Kit (DC to 9GHz, 3.5mm)	6/4/2018	Annual	6/4/2019	MY53401181
Mini-Circuits	BW-N20W5+	DC to 18 GHz Precision Fixed 20 dB Attenuator	CBT	N/A	CBT	N/A
Mini-Circuits	NLP-2950+	Low Pass Filter DC to 2700 MHz	CBT	N/A	CBT	N/A
Narda	4772-3	Attenuator (3dB)	CBT	N/A	CBT	9406
Pasternack	PE2209-10	Bidirectional Coupler	CBT	N/A	CBT	N/A
Pasternack	PE5011-1	Torque Wrench	7/19/2017	Biennial	7/19/2019	N/A
SPEAG	DAE4	Dasy Data Acquisition Electronics	3/7/2018	Annual	3/7/2019	1368
SPEAG	DAE4	Dasy Data Acquisition Electronics	8/9/2017	Annual	8/9/2018	1323
SPEAG	DAK-3.5	Dielectric Assessment Kit	9/12/2017	Annual	9/12/2018	1091
SPEAG	ES3DV3	SAR Probe	3/13/2018	Annual	3/13/2019	3319
SPEAG	ES3DV3	SAR Probe	8/14/2017	Annual	8/14/2018	3332

Measurement Uncertainty = $\pm 23\%$ (k=2)

	Name	Function	Signature
Calibrated By:	Brodie Halbfoster	Test Engineer	BRODTE HALBFOSTER
Approved By:	Kaitlin O'Keefe	Senior Technical Manager	30K

Object:	Date Issued:	Dogo 1 of 4
D2450V2 – SN: 719	07/18/2018	Page 1 of 4

DIPOLE CALIBRATION EXTENSION

Per KDB 865664 D01, calibration intervals of up to three years may be considered for reference dipoles when it is demonstrated that the SAR target, impedance and return loss of a dipole have remained stable according to the following requirements:

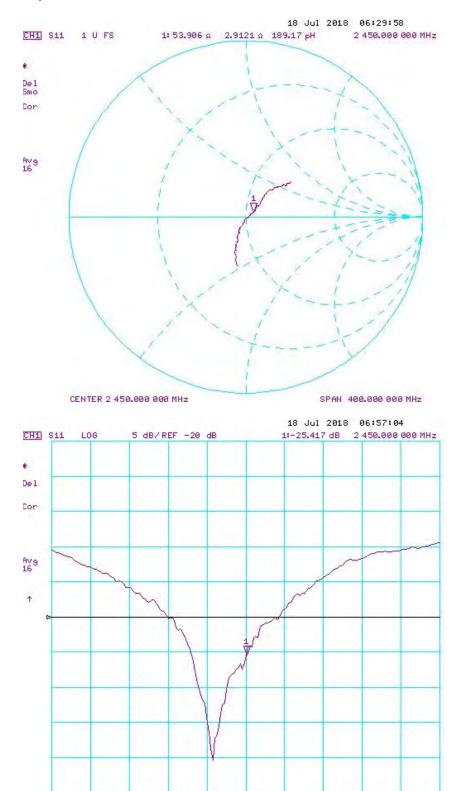
- 1. The measured SAR does not deviate more than 10% from the target on the calibration certificate.
- 2. The return-loss does not deviate more than 20% from the previous measurement and meets the required 20dB minimum return-loss requirement.
- 3. The measurement of real or imaginary parts of impedance does not deviate more than 5Ω from the previous measurement.

The following dipole was checked to pass the above 3 requirements to have 2-year calibration period from the calibration date:

Date	Extension Date	Certificate Electrical Delay (ns)	Head (1g) W/kg @ 20.0 dBm	dBm	(%)	VV/kg @ 20.0 dBm	(10g) W/kg @ 20.0 dBm		Certificate Impedance Head (Ohm) Real	Measured Impedance Head (Ohm) Real	Difference (Ohm) Real	Certificate Impedance Head (Ohm) Imaginary	Measured Impedance Head (Ohm) Imaginary	Difference (Ohm) Imaginary	Certificate Return Loss Head (dB)	Head (dB)	Deviation (%)	
8/17/2017	7/18/2018	1.150	5.19	5.46	5.20%	2.43	2.51	3.29%	55.7	53.9	1.8	7.0	2.9	4.1	-21.4	-25.4	-18.70%	PASS
Calibration Date	Extension Date	Certificate Electrical Delay (ns)		Body SAR (1g)	(9/)	Certificate SAR Target Body (10g) W/kg @ 20.0 dBm	(10a) W/ka @	Deviation 10g (%)	Certificate Impedance Body (Ohm) Real	Measured Impedance Body (Ohm) Real	Difference (Ohm) Real	Certificate Impedance Body (Ohm) Imaginary	Measured Impedance Body (Ohm) Imaginary	Difference (Ohm) Imaginary	Certificate Return Loss Body (dB)	Measured Return Loss Body (dB)	Deviation (%)	PASS/FAIL
8/17/2017	7/18/2018	1.150	5.01	5.19	3.59%	2.37	2.38	0.42%	51.4	50.2	1.2	8.1	5.9	2.2	-21.8	-24.6	-12.80%	PASS

Object:	Date Issued:	Dogo 2 of 4
D2450V2 – SN: 719	07/18/2018	Page 2 of 4

Impedance & Return-Loss Measurement Plot for Head TSL

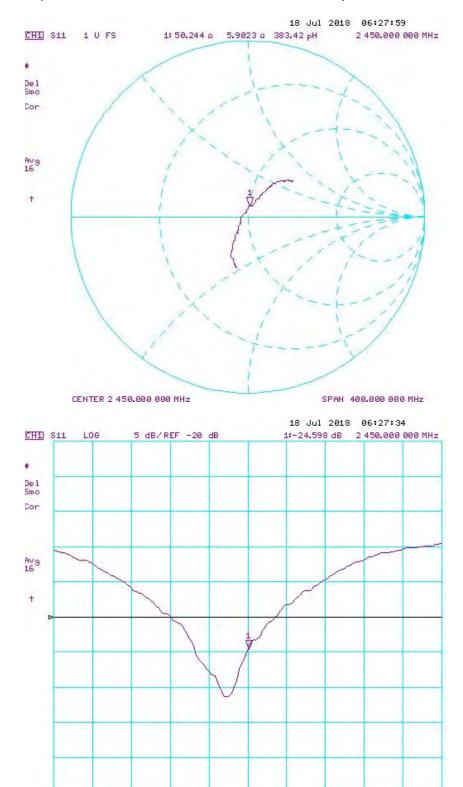


CENTER 2 450.000 000 MHz

Object:	Date Issued:	Dogo 2 of 4
D2450V2 – SN: 719	07/18/2018	Page 3 of 4

SPAN 400.000 000 MHz

Impedance & Return-Loss Measurement Plot for Body TSL



CENTER 2 450.000 000 MHz

Object:	Date Issued:	Dogo 4 of 4
D2450V2 – SN: 719	07/18/2018	Page 4 of 4

SPAN 400.000 000 MHz

Calibration Laboratory of Schmid & Partner **Engineering AG** Zeughausstrasse 43, 8004 Zurich, Switzerland





Schweizerischer Kallbrierdienst Service suisse d'étalonnage Servizio svizzero di taratura **Swiss Calibration Service**

Accredited by the Swiss Accreditation Service (SAS) The Swiss Accreditation Service is one of the signatories to the EA Multilateral Agreement for the recognition of calibration certificates Accreditation No.: SCS 0108

PC Test

Certificate No: D2450V2-797_Sep17

CALIBRATION CERTIFICATE

Object

D2450V2 - SN:797

Calibration procedure(s)

QA CAL-05.v9

Calibration procedure for dipole validation kits above 700 MHz

Calibration date:

September 11, 2017

700 MHz 360 17 10/03/2019 Extended PMV J/20/2018

This calibration certificate documents the traceability to national standards, which realize the physical units of measurements (SI). The measurements and the uncertainties with confidence probability are given on the following pages and are part of the certificate.

All calibrations have been conducted in the closed laboratory facility; environment temperature (22 ± 3) °C and humidity < 70%.

Calibration Equipment used (M&TE critical for calibration)

Primary Standards	ID#	Cal Date (Certificate No.)	Scheduled Calibration
Power meter NRP	SN: 104778	04-Apr-17 (No. 217-02521/02522)	Apr-18
Power sensor NRP-Z91	SN: 103244	04-Apr-17 (No. 217-02521)	Apr-18
Power sensor NRP-Z91	SN: 103245	04-Apr-17 (No. 217-02522)	Apr-18
Reference 20 dB Attenuator	SN: 5058 (20k)	07-Apr-17 (No. 217-02528)	Apr-18
Type-N mismatch combination	SN: 5047,2 / 08327	07-Apr-17 (No. 217-02529)	Apr-18
Reference Probe EX3DV4	SN: 7349	31-May-17 (No. EX3-7349_May17)	May-18
DAE4	SN: 601	28-Mar-17 (No. DAE4-601_Mar17)	Mar-18
Secondary Standards	ID#	Check Date (in house)	Scheduled Check
Power meter EPM-442A	SN: GB37480704	07-Oct-15 (in house check Oct-16)	In house check: Oct-18
Power sensor HP 8481A	SN; US37292783	07-Oct-15 (in house check Oct-16)	In house check: Oct-18
Power sensor HP 8481A	SN: MY41092317	07-Oct-15 (in house check Oct-16)	In house check: Oct-18
RF generator R&S SMT-08	SN: 100972	15-Jun-15 (in house check Oct-16)	in house check: Oct-18
Network Analyzer HP 8753E	SN: US37390585	18-Oct-01 (in house check Oct-16)	In house check: Oct-17
	Name	Function	Signature
Calibrated by:	Michael Weber	Laboratory Technician	MULCO
			11110X
Approved by:	Katja Pokovic	Technical Manager	Il M
		· · · · · · · · · · · · · · · · · · ·	10-00

Issued: September 11, 2017

Certificate No: D2450V2-797_Sep17

This calibration certificate shall not be reproduced except in full without written approval of the laboratory.

Calibration Laboratory of

Schmid & Partner Engineering AG Zeughausstrasse 43, 8004 Zurich, Switzerland





Schweizerlscher Kalibrierdienst S Service suisse d'étalonnage C Servizio svizzero di taratura **Swiss Calibration Service**

Accreditation No.: SCS 0108

Accredited by the Swiss Accreditation Service (SAS) The Swiss Accreditation Service is one of the signatories to the EA Multilateral Agreement for the recognition of calibration certificates

Glossarv:

TSL

tissue simulating liquid

ConvF

sensitivity in TSL / NORM x,v,z

N/A

not applicable or not measured

Calibration is Performed According to the Following Standards:

- a) IEEE Std 1528-2013, "IEEE Recommended Practice for Determining the Peak Spatial-Averaged Specific Absorption Rate (SAR) in the Human Head from Wireless Communications Devices: Measurement Techniques", June 2013
- b) IEC 62209-1, "Measurement procedure for the assessment of Specific Absorption Rate (SAR) from hand-held and body-mounted devices used next to the ear (frequency range of 300 MHz to 6 GHz)", July 2016
- c) IEC 62209-2, "Procedure to determine the Specific Absorption Rate (SAR) for wireless communication devices used in close proximity to the human body (frequency range of 30 MHz to 6 GHz)", March 2010
- d) KDB 865664, "SAR Measurement Requirements for 100 MHz to 6 GHz"

Additional Documentation:

e) DASY4/5 System Handbook

Methods Applied and Interpretation of Parameters:

- Measurement Conditions: Further details are available from the Validation Report at the end of the certificate. All figures stated in the certificate are valid at the frequency indicated.
- Antenna Parameters with TSL: The dipole is mounted with the spacer to position its feed point exactly below the center marking of the flat phantom section, with the arms oriented parallel to the body axis.
- Feed Point Impedance and Return Loss: These parameters are measured with the dipole positioned under the liquid filled phantom. The impedance stated is transformed from the measurement at the SMA connector to the feed point. The Return Loss ensures low reflected power. No uncertainty required.
- Electrical Delay: One-way delay between the SMA connector and the antenna feed point. No uncertainty required.
- SAR measured: SAR measured at the stated antenna input power.
- SAR normalized: SAR as measured, normalized to an input power of 1 W at the antenna connector.
- SAR for nominal TSL parameters: The measured TSL parameters are used to calculate the nominal SAR result,

The reported uncertainty of measurement is stated as the standard uncertainty of measurement multiplied by the coverage factor k=2, which for a normal distribution corresponds to a coverage probability of approximately 95%.

Measurement Conditions

DASY system configuration, as far as not given on page 1.

DASY Version	DASY5	V52.10,0
Extrapolation	Advanced Extrapolation	
Phantom	Modular Flat Phantom	-
Distance Dipole Center - TSL	10 mm	with Spacer
Zoom Scan Resolution	dx, dy , $dz = 5 mm$	
Frequency	2450 MHz ± 1 MHz	

Head TSL parameters

The following parameters and calculations were applied.

	Temperature	Permittivity	Conductivity
Nominal Head TSL parameters	22.0 °C	39.2	1.80 mho/m
Measured Head TSL parameters	(22.0 ± 0.2) °C	37.8 ± 6 %	1.86 mho/m ± 6 %
Head TSL temperature change during test	< 0.5 °C		

SAR result with Head TSL

SAR averaged over 1 cm ³ (1 g) of Head TSL	Condition	
SAR measured	250 mW input power	13.5 W/kg
SAR for nominal Head TSL parameters	normalized to 1W	52.7 W/kg ± 17.0 % (k=2)

SAR averaged over 10 cm ³ (10 g) of Head TSL	condition	
SAR measured	250 mW input power	6.28 W/kg
SAR for nominal Head TSL parameters	normalized to 1W	24.8 W/kg ± 16.5 % (k=2)

à

Body TSL parameters

The following parameters and calculations were applied.

	Temperature	Permittivity	Conductivity
Nominal Body TSL parameters	22.0 °C	52.7	. 1.95 mho/m
Measured Body TSL parameters	(22.0 ± 0.2) °C	51.9 ± 6 %	2.04 mho/m ± 6 %
Body TSL temperature change during test	< 0.5 °C	Military and	

SAR result with Body TSL

SAR averaged over 1 cm³ (1 g) of Body TSL	Condition	
SAR measured	250 mW input power	13.1 W/kg
SAR for nominal Body TSL parameters	normalized to 1W	51.1 W/kg ± 17.0 % (k≃2)

SAR averaged over 10 cm ³ (10 g) of Body TSL	condition	
SAR measured	250 mW input power	6.14 W/kg
SAR for nominal Body TSL parameters	normalized to 1W	24.2 W/kg ± 16.5 % (k=2)

Appendix (Additional assessments outside the scope of SCS 0108)

Antenna Parameters with Head TSL

Impedance, transformed to feed point	53.8 Ω + 7.4 jΩ
Return Loss	- 21.9 dB

Antenna Parameters with Body TSL

Impedance, transformed to feed point	49.7 Ω + 9.1 jΩ
Return Loss	- 20,9 dB

General Antenna Parameters and Design

	<u>,</u>
I Floatrical Delay (one direction)	l 1.152 ns l
Electrical Delay (one direction)	I 1.152 ns I

After long term use with 100W radiated power, only a slight warming of the dipole near the feedpoint can be measured.

The dipole is made of standard semirigid coaxial cable. The center conductor of the feeding line is directly connected to the second arm of the dipole. The antenna is therefore short-circuited for DC-signals. On some of the dipoles, small end caps are added to the dipole arms in order to improve matching when loaded according to the position as explained in the "Measurement Conditions" paragraph. The SAR data are not affected by this change. The overall dipole length is still according to the Standard.

No excessive force must be applied to the dipole arms, because they might bend or the soldered connections near the feedpoint may be damaged.

Additional EUT Data

Manufactured by	SPEAG
Manufactured on	January 24, 2006

-در در در

DASY5 Validation Report for Head TSL

Date: 11.09.2017

Test Laboratory: SPEAG, Zurich, Switzerland

DUT: Dipole 2450 MHz; Type: D2450V2; Serial: D2450V2 - SN: 797

Communication System: UID 0 - CW; Frequency: 2450 MHz

Medium parameters used: f = 2450 MHz; $\sigma = 1.86$ S/m; $\varepsilon_r = 37.8$; $\rho = 1000$ kg/m³

Phantom section: Flat Section

Measurement Standard: DASY5 (IEEE/IEC/ANSI C63.19-2011)

DASY52 Configuration:

• Probe: EX3DV4 - SN7349; ConvF(8.12, 8.12, 8.12); Calibrated: 31.05.2017;

• Sensor-Surface: 1.4mm (Mechanical Surface Detection)

Electronics: DAE4 Sn601; Calibrated: 28.03.2017

Phantom: Flat Phantom 5.0 (front); Type: QD 000 P50 AA; Serial: 1001

DASY52 52.10.0(1446); SEMCAD X 14.6.10(7417)

Dipole Calibration for Head Tissue/Pin=250 mW, d=10mm/Zoom Scan (7x7x7)/Cube 0:

Measurement grid: dx=5mm, dy=5mm, dz=5mm

Reference Value = 113.5 V/m; Power Drift = -0.08 dB

Peak SAR (extrapolated) = 26.9 W/kg

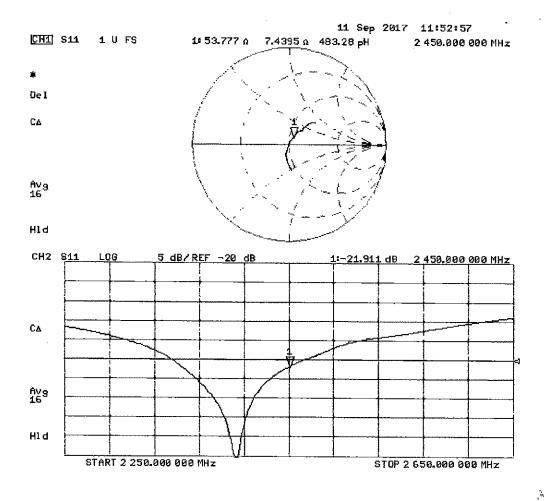
SAR(1 g) = 13.5 W/kg; SAR(10 g) = 6.28 W/kg

Maximum value of SAR (measured) = 21.6 W/kg



0 dB = 21.6 W/kg = 13.34 dBW/kg

Impedance Measurement Plot for Head TSL



DASY5 Validation Report for Body TSL

Date: 11.09.2017

Test Laboratory: SPEAG, Zurich, Switzerland

DUT: Dipole 2450 MHz; Type: D2450V2; Serial: D2450V2 - SN: 797

Communication System: UID 0 - CW; Frequency: 2450 MHz

Medium parameters used: f = 2450 MHz; $\sigma = 2.04$ S/m; $\epsilon_r = 51.9$; $\rho = 1000$ kg/m³

Phantom section: Flat Section

Measurement Standard: DASY5 (IEEE/IEC/ANSI C63.19-2011)

DASY52 Configuration:

Probe: EX3DV4 - SN7349; ConvF(8.1, 8.1, 8.1); Calibrated: 31.05.2017;

Sensor-Surface: 1.4mm (Mechanical Surface Detection)

Electronics: DAE4 Sn601; Calibrated: 28.03.2017

Phantom: Flat Phantom 5.0 (back); Type: QD 000 P50 AA; Serial: 1002

DASY52 52.10.0(1446); SEMCAD X 14.6.10(7417)

Dipole Calibration for Body Tissue/Pin=250 mW, d=10mm/Zoom Scan (7x7x7)/Cube 0:


Measurement grid: dx=5mm, dy=5mm, dz=5mm

Reference Value = 105.4 V/m; Power Drift = -0.08 dB

Peak SAR (extrapolated) = 25.6 W/kg

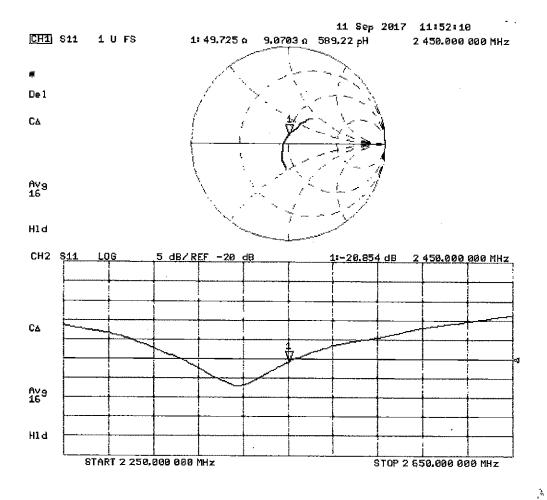
SAR(1 g) = 13.1 W/kg; SAR(10 g) = 6.14 W/kg

Maximum value of SAR (measured) = 20.3 W/kg



0 dB = 20.3 W/kg = 13.07 dBW/kg

Impedance Measurement Plot for Body TSL



PCTEST ENGINEERING LABORATORY, INC.



18855 Adams Ct, Morgan Hill, CA 95037 USA Tel, +1.410.290.6652 / Fax +1.410.290.6654 http://www.pctest.com



Certification of Calibration

Object

D2450V2 - SN: 797

Calibration procedure(s)

Procedure for Calibration Extension for SAR Dipoles.

Extended Calibration date:

September 11, 2018

Description:

SAR Validation Dipole at 2450 MHz.

Calibration Equipment used:

			Thousand one of Lancoon	months of the day of the control	Fig. Oncome Calmin Company (Co.	
Manufacturer	Model	Description	Cal Date	Cal Interval	Cal Due	Serial Number
Control Company	4040	Therm./Clock/Humidity Monitor	3/31/2017	Biennial	3/31/2019	170232394
Control Company	4352	Ultra Long Stem Thermometer	5/2/2017	Biennial	5/2/2019	170330156
Amplifier Research	15S1G6	Amplifier	CBT	N/A	CBT	433971
Narda	4772-3	Attenuator (3dB)	CBT	N/A	CBT	9406
Keysight	7720	Dual Directional Coupler	CBT	N/A	CBT	MY52180215
Keysight Technologies	85033E	Standard Mechanical Calibration Kit (DC to 9GHz, 3.5mm)	6/4/2018	Annuai	6/4/2019	MY53401181
Agilent	8753ES	S-Parameter Vector Network Analyzer	8/30/2018	Annuai	8/30/2019	MY40003841
Mini-Circuits	BW-N20W5+	DC to 18 GHz Precision Fixed 20 dB Attenuator	CBT .	N/A	CBT	N/A
SPEAG	DAK-3,5	Dielectric Assessment Kit	5/15/2018	Annual	5/15/2019	1070
SPEAG	EX3DV4	SAR Probe	7/20/2018	Annual	7/20/2019	7410
SPEAG	DAE4	Dasy Data Acquisition Electronics	7/11/2018	Annual	7/11/2019	1322
SPEAG	ES3DV3	SAR Probe	3/13/2018	Annual	3/13/2019	3319
SPEAG	DAE4	Dasy Data Acquisition Electronics	3/7/2018	Annual	3/7/2019	1368
Anritsu	MA2411B	Pulse Power Sensor	3/2/2018	Annual	3/2/2019	1207364
Anritsu	MA2411B	Puise Power Sensor	3/2/2018	Annual	3/2/2019	1339018
Anritsu	ML2495A	Power Meter	10/22/2017	Annual	10/22/2018	1328004
Aglient	N5182A	MXG Vector Signal Generator	4/18/2018	Annual	4/18/2019	MY47420800
Seekonk	NC-100	Torque Wrench	7/11/2018	Annual	7/11/2019	N/A
MiniCircuits	VLF-6000+	Low Pass Filter	CBT	N/A	СВТ	N/A
Narda	4014C-6	4 - 8 GHz SMA 6 dB Directional Coupler	СВТ	N/A	CBT	N/A

Note: CBT (Calibrated Before Testing). Prior to testing, the measurement paths containing a cable, amplifier, attenuator, coupler or filter were connected to a calibrated source (i.e. a signal generator) to determine the losses of the measurement path.

Measurement Uncertainty = $\pm 23\%$ (k=2)

	Name	Function	Signature
Calibrated By:	Brodie Halbfoster	Team Lead Engineer	BAOPTE HALBFOSTER
Approved By:	Kaitlin O'Keefe	Senior Technical Manager	20K

Object:	Date Issued:	Page 1 of 4
D2450V2 – SN; 797	09/11/2018	

DIPOLE CALIBRATION EXTENSION

Per KDB 865664 D01, calibration intervals of up to three years may be considered for reference dipoles when it is demonstrated that the SAR target, impedance and return loss of a dipole have remained stable according to the following requirements:

- 1. The measured SAR does not deviate more than 10% from the target on the calibration certificate.
- 2. The return-loss does not deviate more than 20% from the previous measurement and meets the required 20dB minimum return-loss requirement.
- 3. The measurement of real or imaginary parts of impedance does not deviate more than 5Ω from the previous measurement.

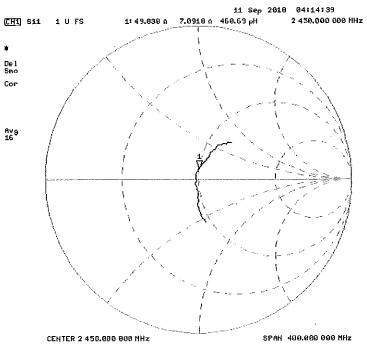
The following dipole was checked to pass the above 3 requirements to have 2-year calibration period from the calibration date:

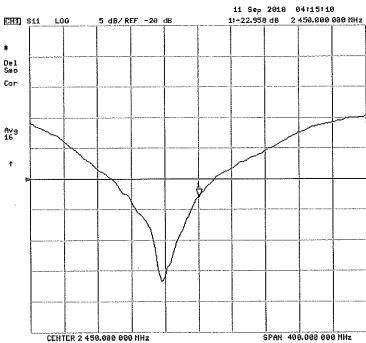
Calibration Date	Extension Date		Certificate SAR Target Head (1g) W/kg @ 20.0 dBm	Measured Head SAR (1g)	Deviation 1g (%)	Certificate SAR Target Head (10g) W/kg @ 20.0 dBm	Measured Head SAR (10g) W/kg @ 20.0 dBm	Deviation 10g (%)	Certificate Impedance Head (Ohm) Real	Measured Impedance Head (Ohm) Real	Difference (Ohm) Real	Certificate Impedance Head (Ohm) Imaginary	Measured Impedance Head (Ohm) Imaginary	(Ohm)	Certificate Return Loss Head (dB)	Measured Return Loss Head (dB)		PASS/FAIL
9/11/2017	9/11/2018	1.152	5.27	5.52	4.74%	2.48	2.54	2.42%	53.8	49.8	4	7.4	7.1	0.3	-21.9	-23	-4.80%	PASS

	Calibration Date	Extension Date	Certificate Electrical Delay (ns)	Certificate SAR Target Body (1g) W/kg @ 20.0 dBm	Body SAR (1g)	(%)	Certificate SAR Target Body (10g) W/kg @ 20.0 dBm	Measured Body SAR (10g) W/kg @ 20.0 dBm	Deviation 10g (%)		Measured Impedance Body (Ohm) Real	Difference (Ohm) Real	Certificate Impedance Body (Ohm) Imaginary	Measured Impedance Body (Ohm) Imaginary	Difference (Ohm) Imaginary	Certificate Return Loss Body (dB)	Measured Return Loss Body (dB)	Deviation (%)	PASS/FAIL
ſ	9/11/2017	9/11/2018	1.152	5.11	5.17	1.17%	2.42	2.37	-2.07%	49.7	49.8	0.1	9.1	7.2	1.9	-20.9	-22.6	-8.20%	PASS
				•															

Object:	Date Issued:	Page 2 of 4
D2450V2 – SN: 797	09/11/2018	Fage 2 01 4

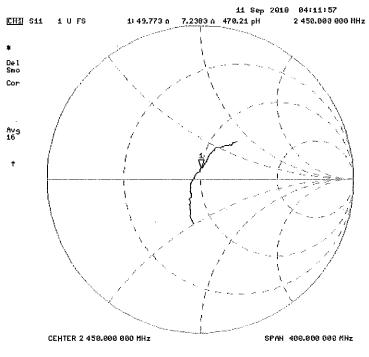
Impedance & Return-Loss Measurement Plot for Head TSL

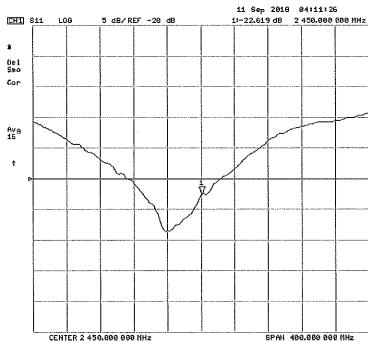




Object:	Date Issued:	Page 3 of 4
D2450V2 SN: 797	09/11/2018	r ago o or r

Impedance & Return-Loss Measurement Plot for Body TSL





Object:	Date Issued:	Page 4 of 4	ĺ
D2450V2 - SN: 797	09/11/2018	l age 4 of 4	

Calibration Laboratory of Schmid & Partner

Engineering AG
Zeughausstrasse 43, 8004 Zurich, Switzerland





Schweizerischer Kalibrierdienst
Service suisse d'étalonnage
Servizio svizzero di taratura
Swiss Calibration Service

Accreditation No.: SCS 0108

Accredited by the Swiss Accreditation Service (SAS)

The Swiss Accreditation Service is one of the signatories to the EA

Multilateral Agreement for the recognition of calibration certificates

Cilent

PC Test

Certificate No: D2600V2-1064_Jun17

CALIBRATION CERTIFICATE

Object

D2600V2 - SN:1064

Calibration procedure(s)

QA CAL-05.v9

Calibration procedure for dipole validation kits above 700 MHz

Calibration date:

June 07, 2017

This calibration certificate documents the traceability to national standards, which realize the physical units of measurements (SI). The measurements and the uncertainties with confidence probability are given on the following pages and are part of the certificate.

All calibrations have been conducted in the closed laboratory facility: environment temperature (22 ± 3)°C and humidity < 70%.

Calibration Equipment used (M&TE critical for calibration)

Primary Standards	ID#	Cal Date (Certificate No.)	Scheduled Calibration
Power meter NRP	SN: 104778	04-Apr-17 (No. 217-02521/02522)	Apr-18
Power sensor NRP-Z91	SN: 103244	04-Apr-17 (No. 217-02521)	Apr-18
Power sensor NRP-Z91	SN: 103245	04-Apr-17 (No. 217-02522)	Apr-18
Reference 20 dB Attenuator	SN: 5058 (20k)	07-Apr-17 (No. 217-02528)	Apr-18
Type-N mismatch combination	SN: 5047.2 / 06327	07-Apr-17 (No. 217-02529)	Apr-18
Reference Probe EX3DV4	SN: 7349	31-Dec-16 (No. EX3-7349_Dec16)	Dec-17
DAE4	SN: 601	28-Mar-17 (No. DAE4-601_Mar17)	Mar-18
	,		•
Secondary Standards	ID#	Check Date (in house)	Scheduled Check
Power meter EPM-442A	SN: GB37480704	07-Oct-15 (in house check Oct-16)	In house check: Oct-18
Power sensor HP 8481A	SN: US37292783	07-Oct-15 (in house check Oct-16)	In house check: Oct-18
Power sensor HP 8481A	SN: MY41092317	07-Oct-15 (in house check Oct-16)	In house check; Oct-18
RF generator R&S SMT-06	SN: 100972	15-Jun-15 (in house check Oct-16)	In house check: Oct-18
Network Analyzer HP 8753E	SN: US37390585	18-Oct-01 (in house check Oct-16)	In house check: Oct-17
	Name	Function	Signature
Calibrated by:	Johannes Kurikka	Laboratory Technician	mua un
Approved by:	Katja Pokovic	Technical Manager	C. U.S.

issued: June 8, 2017

This calibration certificate shall not be reproduced except in full without written approval of the laboratory.

Calibration Laboratory of

Schmid & Partner
Engineering AG
Zeughausstrasse 43, 8004 Zurich, Switzerland





S Schweizerischer Kallbrierdienst
Service suisse d'étalonnage
Servizio svizzero di taratura
Swiss Calibration Service

Accreditation No.: SCS 0108

Accredited by the Swiss Accreditation Service (SAS)

The Swiss Accreditation Service is one of the signatories to the EA

Multilateral Agreement for the recognition of calibration certificates

Glossary:

TSL

tissue simulating liquid

ConvF

sensitivity in TSL / NORM x,y,z

N/A

not applicable or not measured

Calibration is Performed According to the Following Standards:

- a) IEEE Std 1528-2013, "IEEE Recommended Practice for Determining the Peak Spatial-Averaged Specific Absorption Rate (SAR) in the Human Head from Wireless Communications Devices: Measurement Techniques", June 2013
- b) IEC 62209-1, "Measurement procedure for the assessment of Specific Absorption Rate (SAR) from hand-held and body-mounted devices used next to the ear (frequency range of 300 MHz to 6 GHz)", July 2016
- c) IEC 62209-2, "Procedure to determine the Specific Absorption Rate (SAR) for wireless communication devices used in close proximity to the human body (frequency range of 30 MHz to 6 GHz)", March 2010
- d) KDB 865664, "SAR Measurement Requirements for 100 MHz to 6 GHz"

Additional Documentation:

e) DASY4/5 System Handbook

Methods Applied and Interpretation of Parameters:

- Measurement Conditions: Further details are available from the Validation Report at the end of the certificate. All figures stated in the certificate are valid at the frequency indicated.
- Antenna Parameters with TSL: The dipole is mounted with the spacer to position its feed
 point exactly below the center marking of the flat phantom section, with the arms oriented
 parallel to the body axis.
- Feed Point Impedance and Return Loss: These parameters are measured with the dipole positioned under the liquid filled phantom. The impedance stated is transformed from the measurement at the SMA connector to the feed point. The Return Loss ensures low reflected power. No uncertainty required.
- Electrical Delay: One-way delay between the SMA connector and the antenna feed point.
 No uncertainty required.
- SAR measured: SAR measured at the stated antenna input power.
- SAR normalized: SAR as measured, normalized to an input power of 1 W at the antenna connector.
- SAR for nominal TSL parameters: The measured TSL parameters are used to calculate the nominal SAR result.

The reported uncertainty of measurement is stated as the standard uncertainty of measurement multiplied by the coverage factor k=2, which for a normal distribution corresponds to a coverage probability of approximately 95%.

Measurement Conditions

DASY system configuration, as far as not given on page 1.

DASY Version	DASY5	V52.10.0
Extrapolation	Advanced Extrapolation	-
Phantom	Modular Flat Phantom	
Distance Dipole Center - TSL	10 mm	with Spacer
Zoom Scan Resolution	dx, dy, dz = 5 mm	
Frequency	2600 MHz ± 1 MHz	

Head TSL parameters

The following parameters and calculations were applied.

	Temperature	Permittivity	Conductivity
Nominal Head TSL parameters	22.0 °C	39.0	1.96 mho/m
Measured Head TSL parameters	(22.0 ± 0.2) °C	37.3 ± 6 %	2.02 mho/m ± 6 %
Head TSL temperature change during test	< 0.5 °C		

SAR result with Head TSL

SAR averaged over 1 cm³ (1 g) of Head TSL	Condition	
SAR measured	250 mW input power	14.6 W/kg
SAR for nominal Head TSL parameters	normalized to 1W	57.0 W/kg ± 17.0 % (k=2)

SAR averaged over 10 cm ³ (10 g) of Head TSL	condition	
SAR measured	250 mW input power	6.46 W/kg
SAR for nominal Head TSL parameters	normalized to 1W	25.5 W/kg ± 16.5 % (k=2)

Body TSL parameters

The following parameters and calculations were applied.

	Temperature	Permittivity	Conductivity
Nominal Body TSL parameters	22.0 °C	52.5	2.16 mho/m
Measured Body TSL parameters	(22.0 ± 0.2) °C	51.7 ± 6 %	2.22 mho/m ± 6 %
Body TSL temperature change during test	< 0.5 °C		

SAR result with Body TSL

SAR averaged over 1 cm ³ (1 g) of Body TSL	Condition	
SAR measured	250 mW input power	13.9 W/kg
SAR for nominal Body TSL parameters	normalized to 1W	54.7 W/kg ± 17.0 % (k=2)

SAR averaged over 10 cm³ (10 g) of Body TSL	condition	
SAR measured	250 mW input power	6.15 W/kg
SAR for nominal Body TSL parameters	normalized to 1W	24.4 W/kg ± 16.5 % (k=2)

Certificate No: D2600V2-1064_Jun17 Page 3 of 8

Appendix (Additional assessments outside the scope of SCS 0108)

Antenna Parameters with Head TSL

Impedance, transformed to feed point	49.4 Ω - 6.3 jΩ
Return Loss	- 23.9 dB

Antenna Parameters with Body TSL

Impedance, transformed to feed point	46.4 Ω - 4.1 jΩ
Return Loss	- 25.0 dB

General Antenna Parameters and Design

Electrical Delay (one direction)	1.151 ns
----------------------------------	----------

After long term use with 100W radiated power, only a slight warming of the dipole near the feedpoint can be measured.

The dipole is made of standard semirigid coaxial cable. The center conductor of the feeding line is directly connected to the second arm of the dipole. The antenna is therefore short-circuited for DC-signals. On some of the dipoles, small end caps are added to the dipole arms in order to improve matching when loaded according to the position as explained in the "Measurement Conditions" paragraph. The SAR data are not affected by this change. The overall dipole length is still according to the Standard.

No excessive force must be applied to the dipole arms, because they might bend or the soldered connections near the feedpoint may be damaged.

Additional EUT Data

Manufactured by	SPEAG
Manufactured on	August 14, 2012

DASY5 Validation Report for Head TSL

Date: 07.06.2017

Test Laboratory: SPEAG, Zurich, Switzerland

DUT: Dipole 2600 MHz; Type: D2600V2; Serial: D2600V2 - SN:1064

Communication System: UID 0 - CW; Frequency: 2600 MHz

Medium parameters used: f = 2600 MHz; $\sigma = 2.02 \text{ S/m}$; $\varepsilon_r = 37.3$; $\rho = 1000 \text{ kg/m}^3$

Phantom section: Flat Section

Measurement Standard: DASY5 (IEEE/IEC/ANSI C63.19-2011)

DASY52 Configuration:

• Probe: EX3DV4 - SN7349; ConvF(7.96, 7.96, 7.96); Calibrated: 31.05.2017;

• Sensor-Surface: 1.4mm (Mechanical Surface Detection)

Electronics: DAE4 Sn601; Calibrated: 28.03.2017

• Phantom: Flat Phantom 5.0 (front); Type: QD 000 P50 AA; Serial: 1001

• DASY52 52.10.0(1446); SEMCAD X 14.6.10(7417)

Dipole Calibration for Head Tissue/Pin=250 mW, d=10mm/Zoom Scan (7x7x7)/Cube 0:


Measurement grid: dx=5mm, dy=5mm, dz=5mm

Reference Value = 115.9 V/m; Power Drift = -0.07 dB

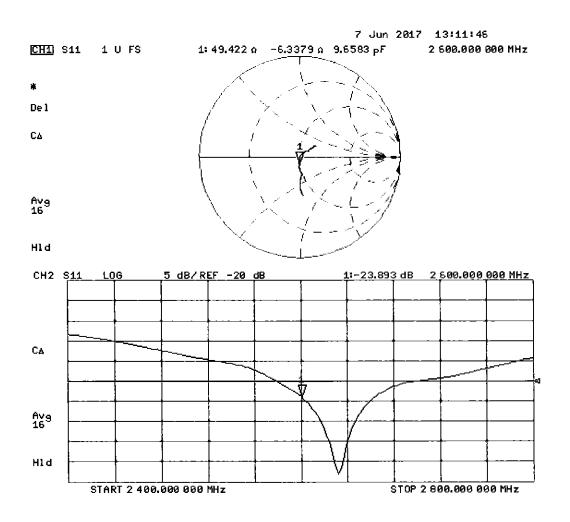
Peak SAR (extrapolated) = 32.1 W/kg

SAR(1 g) = 14.6 W/kg; SAR(10 g) = 6.46 W/kg

Maximum value of SAR (measured) = 24.5 W/kg



Impedance Measurement Plot for Head TSL



DASY5 Validation Report for Body TSL

Date: 07.06.2017

Test Laboratory: SPEAG, Zurich, Switzerland

DUT: Dipole 2600 MHz; Type: D2600V2; Serial: D2600V2 - SN:1064

Communication System: UID 0 - CW; Frequency: 2600 MHz

Medium parameters used: f = 2600 MHz; $\sigma = 2.22 \text{ S/m}$; $\varepsilon_r = 51.7$; $\rho = 1000 \text{ kg/m}^3$

Phantom section: Flat Section

Measurement Standard: DASY5 (IEEE/IEC/ANSI C63.19-2011)

DASY52 Configuration:

• Probe: EX3DV4 - SN7349; ConvF(7.94, 7.94, 7.94); Calibrated: 31.05.2017;

• Sensor-Surface: 1.4mm (Mechanical Surface Detection)

• Electronics: DAE4 Sn601; Calibrated: 28.03.2017

• Phantom: Flat Phantom 5.0 (back); Type: QD 000 P50 AA; Serial: 1002

• DASY52 52.10.0(1446); SEMCAD X 14.6.10(7417)

Dipole Calibration for Body Tissue/Pin=250 mW, d=10mm/Zoom Scan (7x7x7)/Cube 0:


Measurement grid: dx=5mm, dy=5mm, dz=5mm

Reference Value = 101.9 V/m; Power Drift = -0.04 dB

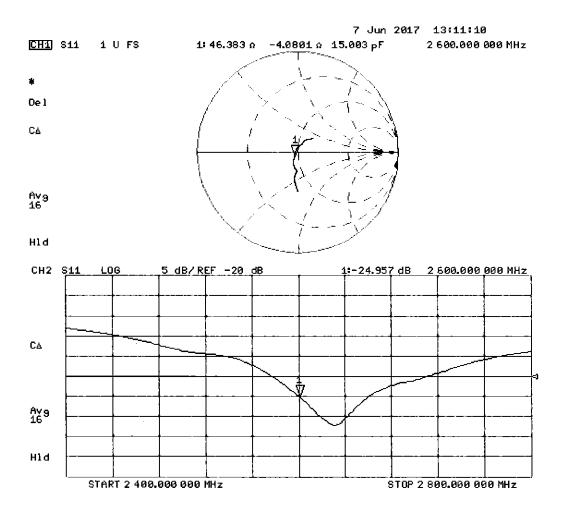
Peak SAR (extrapolated) = 29.8 W/kg

SAR(1 g) = 13.9 W/kg; SAR(10 g) = 6.15 W/kg

Maximum value of SAR (measured) = 22.4 W/kg



Impedance Measurement Plot for Body TSL



PCTEST ENGINEERING LABORATORY, INC.



7185 Oakland Mills Road, Columbia, MD 21046 USA Tel. +1.410.290.6652 / Fax +1.410.290.6654 http://www.pctest.com



Certification of Calibration

Object D2600V2 – SN: 1064

Calibration procedure(s) Procedure for Calibration Extension for SAR Dipoles.

Extended Calibration date: 06/04/2018

Description: SAR Validation Dipole at 2600 MHz.

Calibration Equipment used:

Manufacturer	Model	Description	Cal Date	Cal Interval	Cal Due	Serial Number
Agilent	E4438C	ESG Vector Signal Generator	3/24/2017	Biennial	3/24/2019	MY42082385
Agilent	8753ES	S-Parameter Network Analyzer	9/14/2017	Annual	9/14/2018	US39170118
Amplifier Research	15S1G6	Amplifier	CBT	N/A	CBT	433971
Anritsu	ML2495A	Power Meter	11/28/2017	Annual	11/28/2018	1039008
Anritsu	MA2411B	Pulse Power Sensor	3/2/2018	Annual	3/2/2019	1207364
Anritsu	MA2411B	Pulse Power Sensor	11/15/2017	Annual	11/15/2018	1339007
Control Company	4040	Therm./Clock/Humidity Monitor	3/31/2017	Biennial	3/31/2019	170232394
Control Company	4352	Ultra Long Stem Thermometer	5/2/2017	Biennial	5/2/2019	170330156
Keysight	772D	Dual Directional Coupler	CBT	N/A	CBT	MY52180215
Keysight Technologies	85033E	Standard Mechanical Calibration Kit (DC to 9GHz, 3.5mm)	6/4/2018	Annual	6/4/2019	MY53401181
Mini-Circuits	BW-N20W5+	DC to 18 GHz Precision Fixed 20 dB Attenuator	CBT	N/A	CBT	N/A
Mini-Circuits	NLP-2950+	Low Pass Filter DC to 2700 MHz	CBT	N/A	CBT	N/A
Narda	4772-3	Attenuator (3dB)	CBT	N/A	CBT	9406
Pasternack	PE2209-10	Bidirectional Coupler	CBT	N/A	CBT	N/A
Pasternack	PE5011-1	Torque Wrench	7/19/2017	Biennial	7/19/2019	N/A
SPEAG	DAE4	Dasy Data Acquisition Electronics	6/21/2017	Annual	6/21/2018	1333
SPEAG	DAE4	Dasy Data Acquisition Electronics	3/7/2018	Annual	3/7/2019	1368
SPEAG	DAKS-3.5	Portable Dielectric Assessment Kit	7/11/2017	Annual	7/11/2018	1039
SPEAG	ES3DV3	SAR Probe	8/14/2017	Annual	8/14/2018	3332
SPEAG	ES3DV3	SAR Probe	3/13/2018	Annual	3/13/2019	3319

Measurement Uncertainty = $\pm 23\%$ (k=2)

	Name	Function	Signature
Calibrated By:	Brodie Halbfoster	Test Engineer	BRODTE HALBFOSTER
Approved By:	Kaitlin O'Keefe	Senior Technical Manager	306

Object:	Date Issued:	Page 1 of 4	
D2600V2 - SN: 1064	06/04/2018	Page 1 of 4	

DIPOLE CALIBRATION EXTENSION

Per KDB 865664 D01, calibration intervals of up to three years may be considered for reference dipoles when it is demonstrated that the SAR target, impedance and return loss of a dipole have remained stable according to the following requirements:

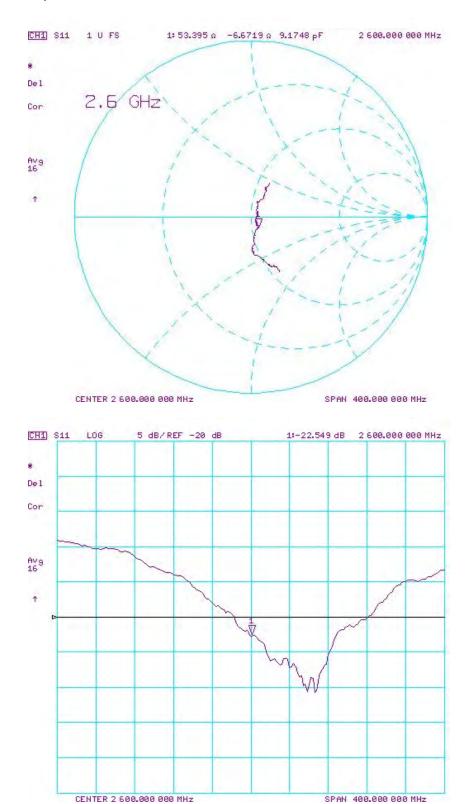
- 1. The measured SAR does not deviate more than 10% from the target on the calibration certificate.
- 2. The return-loss does not deviate more than 20% from the previous measurement and meets the required 20dB minimum return-loss requirement.
- 3. The measurement of real or imaginary parts of impedance does not deviate more than 5Ω from the previous measurement.

The following dipole was checked to pass the above 3 requirements to have 2-year calibration period from the calibration date:

Date	Extension Date	Certificate Electrical Delay (ns)	Head (1g) W/kg @ 20.0 dBm	Measured Head SAR (1g) W/kg @ 20.0 dBm	(%)	W/kg @ 20.0 dBm	(10g) W/kg @ 20.0 dBm		Certificate Impedance Head (Ohm) Real	Measured Impedance Head (Ohm) Real	Difference (Ohm) Real	Certificate Impedance Head (Ohm) Imaginary	Measured Impedance Head (Ohm) Imaginary	Difference (Ohm) Imaginary	Certificate Return Loss Head (dB)	Head (dB)	Deviation (%)	
6/7/2017	6/4/2018	1.151	5.70	5.71	0.18%	2.55	2.51	-1.57%	49.4	53.4	4.0	-6.3	-6.7	0.4	-23.9	-22.5	5.90%	PASS
Calibration Date	Extension Date	Certificate Electrical Delay (ns)		Muli- @ 20.0			(40-) M/II (0)	Deviation 10g (%)	Certificate Impedance Body (Ohm) Real	Measured Impedance Body (Ohm) Real	Difference (Ohm) Real	Certificate Impedance Body (Ohm) Imaginary	Measured Impedance Body (Ohm) Imaginary	Difference (Ohm) Imaginary	Certificate Return Loss Body (dB)	Measured Return Loss Body (dB)	Deviation (%)	PASS/FAIL
6/7/2017	6/4/2018	1.151	5.47	5.65	3.29%	2.44	2.48	1.64%	46.4	49.5	3.1	-4.1	-8.2	4.1	-25.0	-21.8	12.80%	PASS

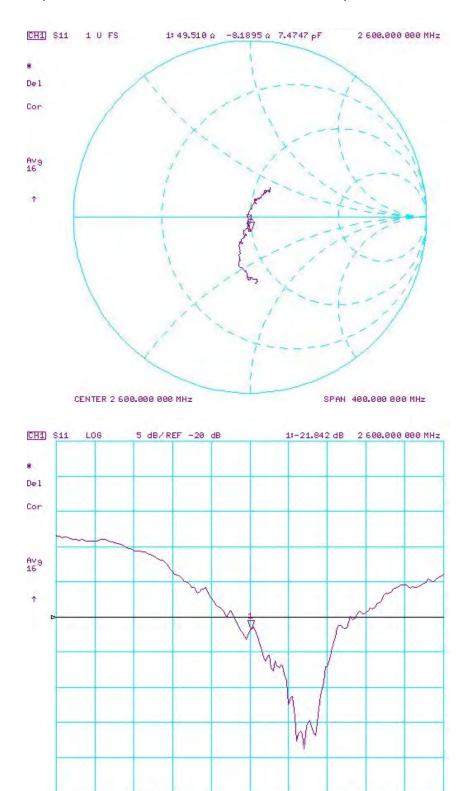
Object:	Date Issued:	Dogo 2 of 4
D2600V2 - SN: 1064	06/04/2018	Page 2 of 4

Impedance & Return-Loss Measurement Plot for Head TSL



Object:	Date Issued:	Page 3 of 4
D2600V2 - SN: 1064	06/04/2018	rage 3 01 4

Impedance & Return-Loss Measurement Plot for Body TSL



CENTER 2 600.000 000 MHz

Object:	Date Issued:	Dogo 4 of 4
D2600V2 - SN: 1064	06/04/2018	Page 4 of 4

SPAN 400.000 000 MHz

Calibration Laboratory of Schmid & Partner

Engineering AG Zeughausstrasse 43, 8004 Zurich, Switzerland





Schweizerischer Kalibrierdienst Service suisse d'étalonnage Servizio svizzero di taratura **Swiss Calibration Service**

Accredited by the Swiss Accreditation Service (SAS) The Swiss Accreditation Service is one of the signatories to the EA Multilateral Agreement for the recognition of calibration certificates

Accreditation No.: SCS 0108

Client

PC Test

! Certificate No: D2600V2-1071_Sep16

CALIBRATION CERTIFICATE

Object

D2600V2 - SN:1071

Calibration procedure(s)

QA CAL-05.v9

Calibration procedure for dipole validation kits above 700 MHz

Calibration date:

September 13, 2016

Extended PM \
9/20/2018

This callbration certificate documents the traceability to national standards, which realize the physical units of measurements (SI). The measurements and the uncertainties with confidence probability are given on the following pages and are part of the certificate,

All calibrations have been conducted in the closed laboratory facility; environment temperature (22 \pm 3)°C and humidity < 70%.

Calibration Equipment used (M&TE critical for calibration)

Primary Standards	ID#	Cal Date (Certificate No.)	Scheduled Calibration
Power meter NRP	SN: 104778	06-Apr-16 (No. 217-02288/02289)	Apr-17
Power sensor NRP-Z91	SN: 103244	06-Apr-16 (No. 217-02288)	Apr-17
Power sensor NRP-Z91	SN: 103245	06-Apr-16 (No. 217-02289)	Apr-17
Reference 20 dB Attenuator	SN: 5058 (20k)	05-Apr-16 (No. 217-02292)	Apr-17
Type-N mismatch combination	SN: 5047.2 / 06327	05-Apr-16 (No. 217-02295)	Apr-17
Reference Probe EX3DV4	SN: 7349	15-Jun-16 (No. EX3-7349_Jun16)	Jun-17
DAE4	SN: 601	30-Dec-15 (No. DAE4-601_Dec15)	Dec-16
Secondary Standards	וו מו	Check Date (in house)	Scheduled Check
Power meter EPM-442A	SN: GB37480704	07-Oct-15 (No. 217-02222)	In house check: Oct-16
Power sensor HP 8481A	SN: US37292783	07-Oct-15 (No. 217-02222)	In house check: Oct-18
Power sensor HP 8481A	SN: MY41092317	07-Oct-15 (No. 217-02223)	In house check: Oct-16
RF generator R&S SMT-06	SN: 100972	15-Jun-15 (in house check Jun-15)	In house check: Oct-16
Network Analyzer HP 8753E	SN: US37390585	18-Oct-01 (in house check Oct-15)	In house check: Oct-16
	Name	Function	Signature 2
Calibrated by:	Jeton Kastrati	Laboratory Technician	121/1
	•		9
Approved by:	, Kalja Pokovic	Technical Manager	1811C
		· · · · · · /	- Colored

issued: September 13, 2016

This calibration certificate shall not be reproduced except in full without written approval of the laboratory.

Certificate No: D2600V2-1071_Sep16

Page 1 of 8

Calibration Laboratory of

Schmid & Partner
Engineering AG
Zeughausstrasse 43, 8004 Zurlch, Switzerland





C

Sohweizerischer Kalibrierdienst Service suisse d'étalonnage Servizio svizzero di taratura Swiss Calibration Service

Appreditation No.: SCS 0108

Accredited by the Swiss Accreditation Service (SAS)

The Swiss Accreditation Service is one of the signatories to the EA Multilateral Agreement for the recognition of calibration certificates

Glossary:

TSL _

tissue simulating liquid

ConvF N/A sensitivity in TSL / NORM x,y,z not applicable or not measured

Calibration is Performed According to the Following Standards:

 a) IEEE Std 1528-2013, "IEEE Recommended Practice for Determining the Peak Spatial-Averaged Specific Absorption Rate (SAR) in the Human Head from Wireless Communications Devices: Measurement Techniques", June 2013

b) IEC 62209-1, "Procedure to measure the Specific Absorption Rate (SAR) for hand-held devices used in close proximity to the ear (frequency range of 300 MHz to 3 GHz)", February 2005

c) IEC 62209-2, "Procedure to determine the Specific Absorption Rate (SAR) for wireless communication devices used in close proximity to the human body (frequency range of 30 MHz to 6 GHz)". March 2010

d) KDB 865664, "SAR Measurement Requirements for 100 MHz to 6 GHz"

Additional Documentation:

e) DASY4/5 System Handbook

Methods Applied and Interpretation of Parameters:

- Measurement Conditions: Further details are available from the Validation Report at the end
 of the certificate. All figures stated in the certificate are valid at the frequency indicated.
- Antenna Parameters with TSL: The dipole is mounted with the spacer to position its feed point exactly below the center marking of the flat phantom section, with the arms oriented parallel to the body axis.
- Feed Point Impedance and Return Loss: These parameters are measured with the dipole
 positioned under the liquid filled phantom. The impedance stated is transformed from the
 measurement at the SMA connector to the feed point. The Return Loss ensures low
 reflected power. No uncertainty required.
- Electrical Delay: One-way delay between the SMA connector and the antenna feed point.
 No uncertainty required.
- SAR measured: SAR measured at the stated antenna input power.
- SAR normalized: SAR as measured, normalized to an input power of 1 W at the antenna connector.
- SAR for nominal TSL parameters: The measured TSL parameters are used to calculate the nominal SAR result.

The reported uncertainty of measurement is stated as the standard uncertainty of measurement multiplied by the coverage factor k=2, which for a normal distribution corresponds to a coverage probability of approximately 95%.

Measurement Conditions

DASY system configuration, as far as not given on page 1.

DASY Version	DASY5	V52.8.8
Extrapolation	Advanced Extrapolation	
Phantom	Modular Flat Phantom	
Distance Dipole Center - TSL	10 mm	with Spacer
Zoom Scan Resolution	dx, dy, dz = 5 mm	
Frequency	2600 MHz ± 1 MHz	

Head TSL parameters

The following parameters and calculations were applied.

	Temperature	Permittivity	Conductivity
Nominal Head TSL parameters	22.0 °C	39,0	1.96 mho/m
Measured Head TSL parameters	(22.0 ± 0.2) °C	37.3 ± 6 %	2.05 mho/m ± 6 %
Head TSL temperature change during test	< 0.5 °C		bà nà âr ann

SAR result with Head TSL

SAR averaged over 1 cm ³ (1 g) of Head TSL	Condition	
SAR measured	250 mW input power	14.5 W/kg
SAR for nominal Head TSL parameters	normalized to 1W	56.3 W/kg ± 17.0 % (k=2)

SAR averaged over 10 cm ³ (10 g) of Head TSL	condition	
SAR measured	250 mW input power	6.45 W/kg
SAR for nominal Head TSL parameters	normalized to 1W	25.3 W/kg ± 16.5 % (k=2)

Body TSL parameters

The following parameters and calculations were applied.

	Temperature	Permittivity	Conductivity
Nominal Body TSL parameters	22.0 °C	52.5	2,16 mho/m
Measured Body TSL parameters	(22.0 ± 0.2) °C	51.1 ± 6 %	2.22 mho/m ± 6 %
Body TSL temperature change during test	< 0.5 °C	. 14 16-44	

SAR result with Body TSL

SAR averaged over 1 cm ³ (1 g) of Body TSL	Condition	
SAR measured	250 mW Input power	13.8 W/kg
SAR for nominal Body TSL parameters	normalized to 1W	54.2 W/kg ± 17.0 % (k=2)

SAR averaged over 10 cm ³ (10 g) of Body TSL	condition	
SAR measured	250 mW input power	6.20 W/kg
SAR for nominal Body TSL parameters	normalized to 1W	24,5 W/kg ± 16.5 % (k=2)

Appendix (Additional assessments outside the scope of SCS 0108)

Antenna Parameters with Head TSL

Impedance, transformed to feed point	49.9 Ω - 6.7]Ω
Return Loss	- 23.5 dB

Antenna Parameters with Body TSL

Impedance, transformed to feed point	46.1 Ω - 2.1 jΩ
Return Loss	-26.7 dB

General Antenna Parameters and Design

Electrical Delay (one direction)	1.153 ns

After long term use with 100W radiated power, only a slight warming of the dipole near the feedpoint can be measured.

The dipole is made of standard semirigid coaxial cable. The center conductor of the feeding line is directly connected to the second arm of the dipole. The antenna is therefore short-circuited for DC-signals. On some of the dipoles, small end caps are added to the dipole arms in order to improve matching when loaded according to the position as explained in the "Measurement Conditions" paragraph. The SAR data are not affected by this change. The overall dipole length is still according to the Standard.

No excessive force must be applied to the dipole arms, because they might bend or the soldered connections near the feedpoint may be damaged.

Additional EUT Data

Manufactured by	SPEAG
Manufactured on	July 17, 2013

DASY5 Validation Report for Head TSL

Date: 13.09.2016

Test Laboratory: SPEAG, Zurich, Switzerland

DUT: Dipole 2600 MHz; Type: D2600V2; Serial: D2600V2 - SN:1071

Communication System: UID 0 - CW; Frequency: 2600 MHz

Medium parameters used: f = 2600 MHz; $\sigma = 2.05 \text{ S/m}$; $\varepsilon_r = 37.3$; $\rho = 1000 \text{ kg/m}^3$

Phantom section: Flat Section

Measurement Standard: DASY5 (IEEE/IEC/ANSI C63.19-2011)

DASY52 Configuration:

• Probe: EX3DV4 - SN7349; ConvF(7.56, 7.56, 7.56); Calibrated: 15.06.2016;

• Sensor-Surface: 1.4mm (Mechanical Surface Detection)

• Electronics: DAE4 Sn601; Calibrated: 30.12.2015

• Phantom: Flat Phantom 5.0 (front); Type: QD000P50AA; Serial: 1001

DASY52 52.8.8(1258); SEMCAD X 14.6.10(7372)

Dipole Calibration for Head Tissue/Pin=250 mW, d=10mm/Zoom Scan (7x7x7)/Cube 0:

Measurement grid: dx=5mm, dy=5mm, dz=5mm

Reference Value = 115.1 V/m; Power Drift = -0.02 dB

Peak SAR (extrapolated) = 30.4 W/kg

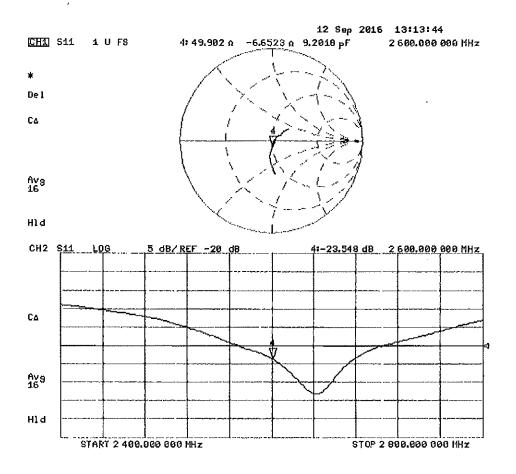
SAR(1 g) = 14.5 W/kg; SAR(10 g) = 6.45 W/kg

Maximum value of SAR (measured) = 24.6 W/kg



0 dB = 24.6 W/kg = 13.91 dBW/kg

Impedance Measurement Plot for Head TSL



DASY5 Validation Report for Body TSL

Date: 13.09.2016

Test Laboratory: SPEAG, Zurich, Switzerland

DUT: Dipole 2600 MHz; Type: D2600V2; Serial: D2600V2 - SN:1071

Communication System: UID 0 - CW; Frequency: 2600 MHz

Medium parameters used: f = 2600 MHz; $\sigma = 2.22 \text{ S/m}$; $\varepsilon_r = 51.1$; $\rho = 1000 \text{ kg/m}^3$

Phantom section: Flat Section

Measurement Standard: DASY5 (IEEE/IEC/ANSI C63.19-2011)

DASY52 Configuration:

Probe: EX3DV4 - SN7349; ConvF(7.48, 7.48, 7.48); Calibrated: 15.06.2016;

Sensor-Surface: 1.4mm (Mechanical Surface Detection)

Electronics: DAE4 Sn601; Calibrated: 30.12.2015

Phantom: Flat Phantom 5.0 (back); Type: QD000P50AA; Serial: 1002

• DASY52 52.8.8(1258); SEMCAD X 14.6.10(7372)

Dipole Calibration for Body Tissue/Pin=250 mW, d=10mm/Zoom Scan (7x7x7)/Cube 0:


Measurement grid: dx=5mm, dy=5mm, dz=5mm

Reference Value = 107.7 V/m; Power Drift = -0.03 dB

Peak SAR (extrapolated) = 28.3 W/kg

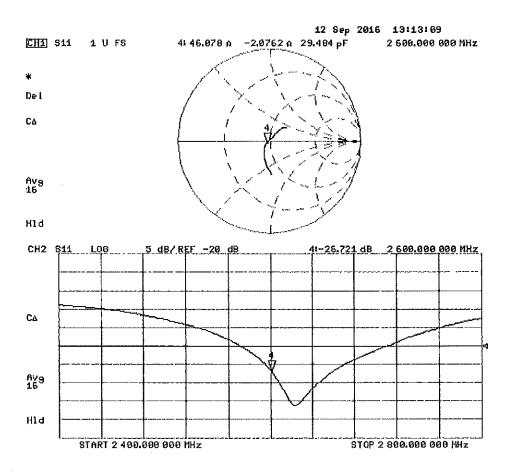
SAR(1 g) = 13.8 W/kg; SAR(10 g) = 6.2 W/kg

Maximum value of SAR (measured) = 23.3 W/kg



0 dB = 23.3 W/kg = 13.67 dBW/kg

Impedance Measurement Plot for Body TSL



PCTEST ENGINEERING LABORATORY, INC.



7185 Oakland Mills Road, Columbia, MD 21046 USA Tel. +1.410.290.6652 / Fax +1.410.290.6654 http://www.pctest.com



Certification of Calibration

Object

D2600V2 - SN: 1071

Calibration procedure(s)

Procedure for Calibration Extension for SAR Dipoles.

Calibration date:

09/07/2017

Description:

SAR Validation Dipole at 2600 MHz.

Calibration Equipment used:

Manufacturer	Model	Description	Cal Date	Cal Interval	Cal Due	Serial Number
Control Company	4040	Therm./Clock/Humidity Monitor	3/31/2017	Biennial	3/31/2019	170232394
Control Company	4352	Ultra Long Stem Thermometer	5/2/2017	Biennial	5/2/2019	170330156
Amplifier Research	15S1G6	Amplifier	CBT	N/A	CBT	433971
Narda	4772-3	Attenuator (3dB)	CBT	N/A	CBT	9406
Keysight	7720	Dual Directional Coupler	CBT	N/A	CBT	MY52180215
Keysight Technologies	85033E	Standard Mechanical Calibration Kit (DC to 9GHz, 3.5mm)	6/1/2017	Annual	6/1/2018	MY53401181
Agilent	8753ES	S-Parameter Network Analyzer	10/26/2016	Annual	10/26/2017	US39170118
Mini-Circuits	BW-N20W5+	DC to 18 GHz Precision Fixed 20 dB Attenuator	CBT	N/A	CBT	N/A
SPEAG	DAE4	Dasy Data Acquisition Electronics	7/13/2017	Annual	7/13/2018	1322
SPEAG	DAK-3,5	Dielectric Assessment Kit	5/10/2017	Annual	5/10/2018	1070
SPEAG	EX3DV4	SAR Probe	7/17/2017	Annual	7/17/2018	7410
Anritsu	MA2411B	Pulse Power Sensor	2/10/2017	Annual	2/10/2018	1207364
Anritsu	MA24118	Pulse Power Sensor	2/10/2017	Annual	2/10/2018	1339018
Anritsu	ML2495A	Power Meter	10/16/2015	Biennial	10/16/2017	941001
Agilent	N5182A	MXG Vector Signal Generator	2/28/2017	Annual	2/28/2018	MY47420800
Seekonk	NC-100	Torque Wrench	11/6/2015	Biennial	11/6/2017	N/A
Mini-Circuits	NLP-2950+	Low Pass Filter DC to 2700 MHz	CBT	N/A	CBT	N/A

Note: CBT (Calibrated Before Testing). Prior to testing, the measurement paths containing a cable, amplifier, attenuator, coupler or filter were connected to a calibrated source (i.e. a signal generator) to determine the losses of the measurement path.

Measurement Uncertainty = ±23% (k=2)

	Name	Function	Signature
Calibrated By:	Brodie Halbfoster	Test Engineer	BAOPTE HALBFOSTER
Approved By:	Kaitlin O'Keefe	Senior Technical Manager	70K-

Object:	Date Issued:	Page 1 of 4
D2600V2 SN: 1071	09/07/2017	·g- · ·

DIPOLE CALIBRATION EXTENSION

Per KDB 865664 D01, calibration intervals of up to three years may be considered for reference dipoles when it is demonstrated that the SAR target, impedance and return loss of a dipole have remained stable according to the following requirements:

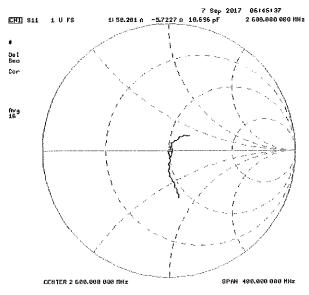
- 1. The measured SAR does not deviate more than 10% from the target on the calibration certificate.
- 2. The return-loss does not deviate more than 20% from the previous measurement and meets the required 20dB minimum return-loss requirement.
- 3. The measurement of real or imaginary parts of impedance does not deviate more than 5Ω from the previous measurement.

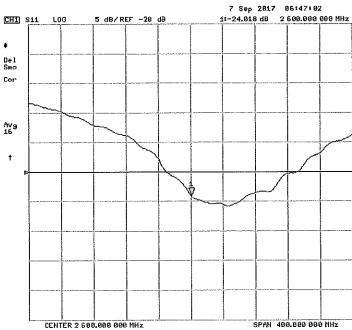
The following dipole was checked to pass the above 3 requirements to have 2-year calibration period from the calibration date:

Calibration Date	Extension Date	Certificate Electrical Delay (ns)	Certificate SAR Target Head (1g) W/kg @ 20.0 dBm	Measured Head SAR (1g) W/kg @ 20.0 dBm	70/)	Certificate SAR Target Head (10g) W/kg @ 20.0 dBm	Measured Head SAR (10g) W/kg @ 20.0 dBm	Deviation 10g (%)	Certificate Impedance Head (Ohm) Real	Measured Impedance Head (Ohm) Real	Difference (Ohm) Real	Certificate Impedance Head (Ohm) Imaginary	Measured Impedance Head (Ohm) Imaginary	Difference (Ohm) Imaginary	Certificate Return Loss Head (dB)	Measured Return Loss Head (dB)	Deviation (%)	PASS/FAIL
9/13/2016	9/7/2017	1.153	5.63	5.73	1.78%	2.53	2.52	-0.40%	49.9	50.3	0.4	-6.7	-5.7	1.0	-23.5	-24.0	-2.10%	PASS
Calibration Date	Extension Date	Certificate Electrical Delay (ns)	Certificate SAR Target Body (1g) W/kg @ 20.0 dBm	Measured Body SAR (1g) W/kg @ 20.0 dBm	Deviation 1g (%)	Certificate SAR Target Body (10g) W/kg @ 20.0 dBm		Deviation 10g (%)	Certificate Impedance Body (Ohm) Real	Measured Impedance Body (Ohm) Real	Difference (Ohm) Real	Certificate Impedance Body (Ohm) Imaginary	Measured Impedance Body (Ohm) Imaginary	Difference (Ohm) Imaginary	Certificate Return Loss Body (dB)	Measured Return Loss Body (dB)	Deviation (%)	PASS/FAIL
9/13/2016	9/7/2017	1.153	5.42	5.34	-1.48%	2.45	2.33	-4.90%	46.1	47.9	1.8	-2.1	-5.3	3.2	-26.7	-25.0	6.40%	PASS

Object:	Date Issued:	Page 2 of 4
D2600V2 - SN: 1071	09/07/2017	Page 2 of 4

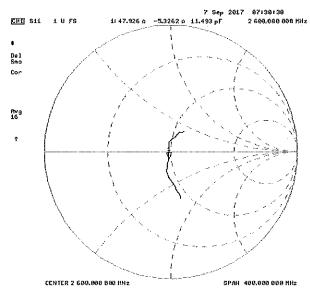
Impedance & Return-Loss Measurement Plot for Head TSL

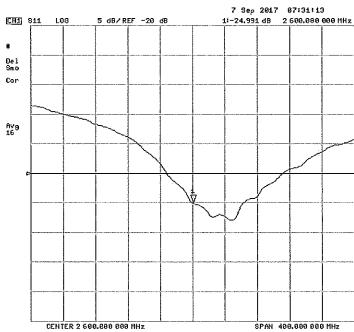




Object:	Date Issued:	Page 3 of 4
D2600V2 - SN: 1071	09/07/2017	rage 5 or 4

Impedance & Return-Loss Measurement Plot for Body TSL





Object:	Date Issued:	Page 4 of 4	
D2600V2 - SN: 1071	09/07/2017	1 age 4 01 4	

PCTEST ENGINEERING LABORATORY, INC. 7185 Oakland Mills Road, Columbia, MD 21046 USA



7185 Oakland Mills Road, Columbia, MD 21046 USA Tel. +1.410.290.6652 / Fax +1.410.290.6654 http://www.pctest.com



Certification of Calibration

Object

D2600V2 - SN: 1071

Calibration procedure(s)

Procedure for Calibration Extension for SAR Dipoles.

Calibration date:

09/11/2018

Description:

SAR Validation Dipole at 2600 MHz.

Calibration Equipment used:

			8 1485533555555		ECONOMIC TO THE PARTY OF THE PA		
Manufacturer	Model	Description	Cal Date	Cal Interval	Cal Due	Serial Number	
Control Company	4040	Therm./Clock/Humidity Monitor	3/31/2017	Biennial	3/31/2019	170232394	
Control Company	4352	Ultra Long Stem Thermometer	5/2/2017	Biennlal	5/2/2019	170330156	
Amplifier Research	15S1G6	Amplifier	CBT	N/A	CBT	433971	
Narda	4772-3	Attenuator (3dB)	CBT	N/A	CBT	9405	
Keysight	7720	Dual Directional Coupler	CBT	N/A	CBT	MY52180215	
Keysight Technologies	B5033E	Standard Mechanical Calibration Kit (DC to 9GHz, 3.5mm)	6/4/2018	Annual	6/4/2019	MY53401181	
Agilent	8753ES	S-Parameter Vector Network Analyzer	8/30/2018	Annual	8/30/2019	MY40003841 N/A	
Mini-Circuits	8W-N20W5+	DC to 18 GHz Precision Fixed 20 dB Attenuator	CBT	N/A	CBT		
SPEAG	DAK-3.5	Dielectric Assessment Kit	5/15/2018	Annual	5/15/2019	1070	
SPEAG	EX3DV4	SAR Probe	7/20/2018	Annual	7/20/2019	7410	
SPEAG	DAE4	Dasy Data Acquisition Electronics	7/11/2018	Annual	7/11/2019	1322	
SPEAG	ES3DV3	SAR Probe	3/13/2018	Annual	3/13/2019	3319	
SPEAG	DAE4	Dasy Data Acquisition Electronics	3/7/2018	Annual	3/7/2019	1368	
Anritsu	MA24118	Pulse Power Sensor	3/2/2018	Annual	3/2/2019	1207364	
Anritsu	MA2411B	Pulse Power Sensor	3/2/2018	Annual	3/2/2019	1339018	
Anritsu	ML2495A	Power Meter	10/22/2017	Annual	10/22/2018	1328004	
Agilent	N5182A	MXG Vector Signal Generator	4/18/2018	Annual	4/18/2019	MY47420800	
Seekonk	NC-100	Torque Wrench	7/11/2018	Annual	7/11/2019	N/A	
MiniCircuits	V£F-6000+	Low Pass Filter	CBT	N/A	CBT	N/A	
Narda	4014C-6	4 - 8 GHz SMA 6 dB Directional Coupler	CBT	N/A	CBT	N/A	

Note: CBT (Calibrated Before Testing). Prior to testing, the measurement paths containing a cable, amplifier, attenuator, coupler or filter were connected to a calibrated source (i.e. a signal generator) to determine the losses of the measurement path.

Measurement Uncertainty = ±23% (k=2)

	Name	Function	Signature
Calibrated By:	Brodie Halbfoster	Test Engineer	BRODIE HALBFOSTER
Approved By:	Kaitlin O'Keefe	Senior Technical Manager	30K-

Object:	Date Issued:	Dogo 4 of 4
D2600V2 - SN: 1071	09/11/2018	Page 1 of 4

DIPOLE CALIBRATION EXTENSION

Per KDB 865664 D01, calibration intervals of up to three years may be considered for reference dipoles when it is demonstrated that the SAR target, impedance and return loss of a dipole have remained stable according to the following requirements:

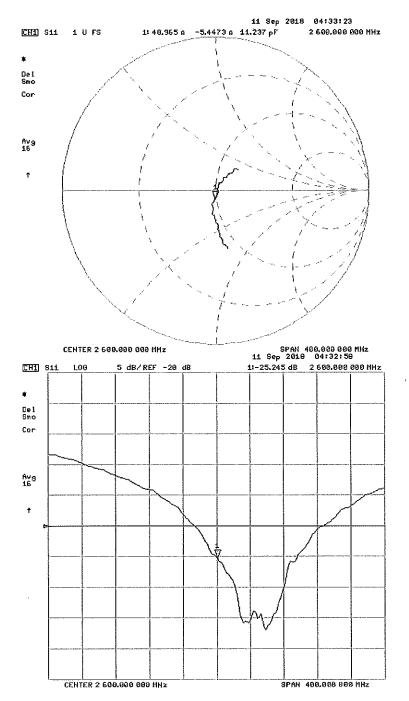
- 1. The measured SAR does not deviate more than 10% from the target on the calibration certificate.
- 2. The return-loss does not deviate more than 20% from the previous measurement and meets the required 20dB minimum return-loss requirement.
- 3. The measurement of real or imaginary parts of impedance does not deviate more than 5Ω from the previous measurement.

The following dipole was checked to pass the above 3 requirements to have 3-year calibration period from the calibration date:

Calibration Date	Extension Date	Certificate Electrical Delay (ns)		Measured Head SAR (1g) W/kg @ 20.0 dBm	(04)	Certificate SAR Target Head (10g) W/kg @ 20.0 dBm	(10a) W/ka @	Deviation 10g (%)	Certificate Impedance Head (Ohm) Real	Measured Impedance Head (Ohm) Real	Difference (Ohm) Real	Certificate Impedance Head (Ohm) Imaginary	Measured Impedance Head (Ohm) Imaginary	Difference (Ohm) Imaginary	Certificate Return Loss Head (dB)	Measured Return Loss Head (dB)	Deviation (%)	PASS/FAIL
9/13/2016	9/11/2018	1.153	5.63	5.52	-1.95%	2.53	2.47	-2.37%	49.9	49	0.9	-6.7	-5.4	1.3	-23.5	-25.2	-7.40%	PASS
Calibration Date	Extension Date	Certificate Electrical Delay (ns)		Measured Body SAR (1g) W/kg @ 20.0 dBm	(0/.)	Certificate SAR Target Body (10g) W/kg @ 20.0 dBm	(10a) M/ka @	Deviation 10g (%)	Certificate Impedance Body (Ohm) Real	Measured Impedance Body (Ohm) Real	Difference (Ohm) Real	Certificate Impedance Body (Ohm) Imaginary	Measured Impedance Body (Ohm) Imaginary	Difference (Ohm) Imaginary	Certificate Return Loss Body (dB)	Measured Return Loss Body (dB)	Deviation (%)	PASS/FAIL
9/13/2016	9/11/2018	1.153	5.42	5.57	2.77%	2.45	2.46	0.41%	46.1	47.7	1.6	-2.1	-4.6	2.5	-26.7	-25.6	4.30%	PASS

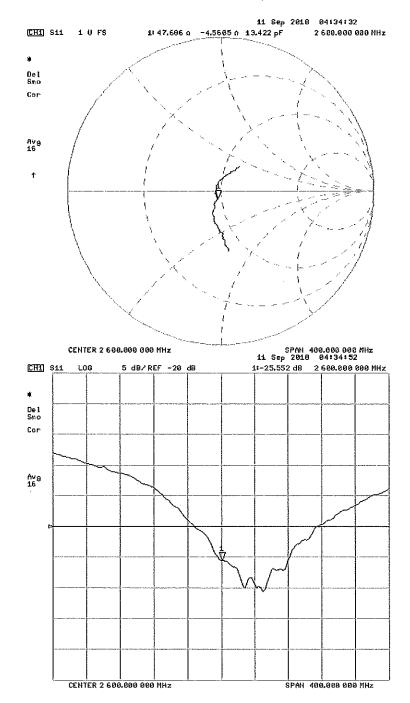
Object:	Date Issued:	Page 2 of 4
D2600V2 – SN: 1071	09/11/2018	rage 2 01 4

Impedance & Return-Loss Measurement Plot for Head TSL



Object:	Date Issued:	Page 3 of 4
D2600V2 - SN: 1071	09/11/2018	9

Impedance & Return-Loss Measurement Plot for Body TSL



Object:	Date Issued:	Page 4 of 4
D2600V2 - SN: 1071	09/11/2018	Page 4 of 4

Calibration Laboratory of Schmid & Partner **Engineering AG**

Zeughausstrasse 43, 8004 Zurich, Switzerland





Schweizerischer Kalibrierdienst Service suisse d'étalonnage C Servizio svizzero di taratura S Swiss Calibration Service

Accreditation No.: SCS 0108

Accredited by the Swiss Accreditation Service (SAS) The Swiss Accreditation Service is one of the signatories to the EA Multilateral Agreement for the recognition of calibration certificates

Client

PC Test

Certificate No: ES3-3213_Feb18

CALIBRATION CERTIFICATE

Object

ES3DV3 - SN:3213

Calibration procedure(s)

QA CAL-01.v9, QA CAL-23.v5, QA CAL-25.v6 Calibration procedure for dosimetric E-field probes

Calibration date:

February 13, 2018

This calibration certificate documents the traceability to national standards, which realize the physical units of measurements (SI). The measurements and the uncertainties with confidence probability are given on the following pages and are part of the certificate.

All calibrations have been conducted in the closed laboratory facility: environment temperature (22 ± 3)°C and humidity < 70%.

Calibration Equipment used (M&TE critical for calibration)

Primary Standards	ID	Cal Date (Certificate No.)	Scheduled Calibration
Power meter NRP	SN: 104778	04-Apr-17 (No. 217-02521/02522)	Apr-18
Power sensor NRP-Z91	SN: 103244	04-Apr-17 (No. 217-02521)	Apr-18
Power sensor NRP-Z91	SN: 103245	04-Apr-17 (No. 217-02525)	Apr-18
Reference 20 dB Attenuator	SN: S5277 (20x)	07-Apr-17 (No. 217-02528)	Apr-18
Reference Probe ES3DV2	SN: 3013	30-Dec-17 (No. ES3-3013_Dec17)	Dec-18
DAE4	SN: 660	21-Dec-17 (No. DAE4-660_Dec17)	Dec-18
Secondary Standards	ID	Check Date (in house)	Scheduled Check
Power meter E4419B	SN: GB41293874	06-Apr-16 (in house check Jun-16)	In house check: Jun-18
Power sensor E4412A	SN: MY41498087	06-Apr-16 (in house check Jun-16)	In house check: Jun-18
Power sensor E4412A	SN: 000110210	06-Apr-16 (in house check Jun-16)	In house check: Jun-18
RF generator HP 8648C	SN: US3642U01700	04-Aug-99 (in house check Jun-16)	In house check: Jun-18
Network Analyzer HP 8753F	SN: US37390585	18-Oct-01 (in house check Oct-17)	In house check: Oct-18

Function Name Calibrated by: Michael Weber Laboratory Technician

Approved by:

Katja Pokovic

Technical Manager

Issued: February 13, 2018

This calibration certificate shall not be reproduced except in full without written approval of the laboratory.

Certificate No: ES3-3213_Feb18

Page 1 of 39

Calibration Laboratory of

Schmid & Partner Engineering AG Zeughausstrasse 43, 8004 Zurich, Switzerland





Schweizerischer Kalibrierdienst S

Service suisse d'étalonnage

Accreditation No.: SCS 0108

C Servizio svizzero di taratura S Swiss Calibration Service

Accredited by the Swiss Accreditation Service (SAS)

The Swiss Accreditation Service is one of the signatories to the EA Multilateral Agreement for the recognition of calibration certificates

Glossarv:

tissue simulatina liquid **TSL** NORMx,y,z sensitivity in free space sensitivity in TSL / NORMx,y,z ConvF DCP diode compression point

crest factor (1/duty_cycle) of the RF signal CF modulation dependent linearization parameters A, B, C, D

φ rotation around probe axis Polarization φ

9 rotation around an axis that is in the plane normal to probe axis (at measurement center), Polarization 9

i.e., 9 = 0 is normal to probe axis

information used in DASY system to align probe sensor X to the robot coordinate system Connector Angle

Calibration is Performed According to the Following Standards:

a) IEEE Std 1528-2013, "IEEE Recommended Practice for Determining the Peak Spatial-Averaged Specific Absorption Rate (SAR) in the Human Head from Wireless Communications Devices: Measurement Techniques", June 2013

b) IEC 62209-1, ", "Measurement procedure for the assessment of Specific Absorption Rate (SAR) from handheld and body-mounted devices used next to the ear (frequency range of 300 MHz to 6 GHz)", July 2016

c) IEC 62209-2. "Procedure to determine the Specific Absorption Rate (SAR) for wireless communication devices used in close proximity to the human body (frequency range of 30 MHz to 6 GHz)", March 2010

d) KDB 865664, "SAR Measurement Requirements for 100 MHz to 6 GHz"

Methods Applied and Interpretation of Parameters:

- *NORMx,y,z:* Assessed for E-field polarization 9 = 0 (f ≤ 900 MHz in TEM-cell; f > 1800 MHz: R22 waveguide). NORMx,y,z are only intermediate values, i.e., the uncertainties of NORMx,y,z does not affect the E²-field uncertainty inside TSL (see below ConvF).
- NORM(f)x,y,z = NORMx,y,z * frequency_response (see Frequency Response Chart). This linearization is implemented in DASY4 software versions later than 4.2. The uncertainty of the frequency response is included in the stated uncertainty of ConvF.
- DCPx,v,z; DCP are numerical linearization parameters assessed based on the data of power sweep with CW signal (no uncertainty required). DCP does not depend on frequency nor media.
- PAR: PAR is the Peak to Average Ratio that is not calibrated but determined based on the signal characteristics
- Ax,y,z; Bx,y,z; Cx,y,z; Dx,y,z; VRx,y,z: A, B, C, D are numerical linearization parameters assessed based on the data of power sweep for specific modulation signal. The parameters do not depend on frequency nor media. VR is the maximum calibration range expressed in RMS voltage across the diode.
- ConvF and Boundary Effect Parameters: Assessed in flat phantom using E-field (or Temperature Transfer Standard for f ≤ 800 MHz) and inside waveguide using analytical field distributions based on power measurements for f > 800 MHz. The same setups are used for assessment of the parameters applied for boundary compensation (alpha, depth) of which typical uncertainty values are given. These parameters are used in DASY4 software to improve probe accuracy close to the boundary. The sensitivity in TSL corresponds to NORMx,y,z * ConvF whereby the uncertainty corresponds to that given for ConvF. A frequency dependent ConvF is used in DASY version 4.4 and higher which allows extending the validity from ± 50 MHz to ± 100
- Spherical isotropy (3D deviation from isotropy): in a field of low gradients realized using a flat phantom exposed by a patch antenna.
- Sensor Offset: The sensor offset corresponds to the offset of virtual measurement center from the probe tip (on probe axis). No tolerance required.
- Connector Angle: The angle is assessed using the information gained by determining the NORMx (no uncertainty required).

Certificate No: ES3-3213_Feb18 Page 2 of 39

February 13, 2018

Probe ES3DV3

SN:3213

Manufactured: October 14, 2008

Calibrated:

February 13, 2018

Calibrated for DASY/EASY Systems

(Note: non-compatible with DASY2 system!)

February 13, 2018

DASY/EASY - Parameters of Probe: ES3DV3 - SN:3213

Basic Calibration Parameters

	Sensor X	Sensor Y	Sensor Z	Unc (k=2)
Norm $(\mu V/(V/m)^2)^A$	1.43	1.32	1.29	± 10.1 %
DCP (mV) ^B	100.3	104.3	100.0	

Modulation Calibration Parameters

UID	Communication System Name		Α	В	С	D	VR	Unc ^Ŀ
			dB	dB√μV		dB	mV	(k=2)
0	CW	Х	0.0	0.0	1.0	0.00	219.3	±2.7 %
		Y	0.0	0.0	1.0		219.1	l:
		Z	0.0	0.0	1.0		213.7	

Note: For details on UID parameters see Appendix.

Sensor Model Parameters

į	C1 fF	C2 fF	α V⁻¹	T1 ms.V⁻²	T2 ms.V ⁻¹	T3 ms	T4 V⁻²	T5 V⁻¹	Т6
X	55.43	404.4	36.34	28.23	1.967	5.10	0.398	0.555	1.011
Υ	56.36	406.4	35.71	28.34	2.153	5.10	1.040	0.438	1.013
Z	52.80	385.3	36.34	28.19	1.829	5.10	0.000	0.541	1.011

The reported uncertainty of measurement is stated as the standard uncertainty of measurement multiplied by the coverage factor k=2, which for a normal distribution corresponds to a coverage probability of approximately 95%.

^A The uncertainties of Norm X,Y,Z do not affect the E²-field uncertainty inside TSL (see Pages 5 and 6).

Numerical linearization parameter: uncertainty not required.

E Uncertainty is determined using the max. deviation from linear response applying rectangular distribution and is expressed for the square of the field value.

ES3DV3- SN:3213

DASY/EASY - Parameters of Probe: ES3DV3 - SN:3213

Calibration Parameter Determined in Head Tissue Simulating Media

f (MHz) ^C	Relative Permittivity ^F	Conductivity (S/m) F	ConvF X	ConvF Y	ConvF Z	Alpha ^G	Depth ^G (mm)	Unc (k=2)
750	41.9	0.89	6.75	6.75	6.75	0.64	1.30	± 12.0 %
835	41.5	0.90	6.42	6.42	6.42	0.48	1.50	± 12.0 %
1750	40.1	1.37	5.45	5.45	5.45	0.52	1.41	± 12.0 %
1900	40.0	1.40	5.30	5.30	5.30	0.79	1.17	± 12.0 %
2300	39.5	1.67	4.94	4.94	4.94	0.59	1.37	± 12.0 %
2450	39.2	1.80	4.72	4.72	4.72	0.80	1.21	± 12.0 %
2600	39.0	1.96	4.53	4.53	4.53	0.72	1.33	± 12.0 %

February 13, 2018

^c Frequency validity above 300 MHz of ± 100 MHz only applies for DASY v4.4 and higher (see Page 2), else it is restricted to ± 50 MHz. The uncertainty is the RSS of the ConvF uncertainty at calibration frequency and the uncertainty for the indicated frequency band. Frequency validity below 300 MHz is ± 10, 25, 40, 50 and 70 MHz for ConvF assessments at 30, 64, 128, 150 and 220 MHz respectively. Above 5 GHz frequency validity can be extended to ± 110 MHz.

validity can be extended to ± 110 MHz.

F At frequencies below 3 GHz, the validity of tissue parameters (ε and σ) can be relaxed to ± 10% if liquid compensation formula is applied to measured SAR values. At frequencies above 3 GHz, the validity of tissue parameters (ε and σ) is restricted to ± 5%. The uncertainty is the RSS of the ConvE uncertainty for indicated target tissue parameters.

the ConvF uncertainty for indicated target tissue parameters.

Galpha/Depth are determined during calibration. SPEAG warrants that the remaining deviation due to the boundary effect after compensation is always less than ± 1% for frequencies below 3 GHz and below ± 2% for frequencies between 3-6 GHz at any distance larger than half the probe tip diameter from the boundary.

ES3DV3- SN:3213 February 13, 2018

DASY/EASY - Parameters of Probe: ES3DV3 - SN:3213

Calibration Parameter Determined in Body Tissue Simulating Media

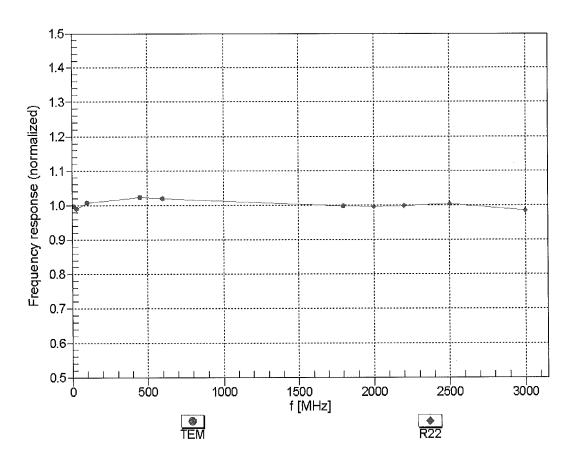
f (MHz) ^C	Relative Permittivity ^F	Conductivity (S/m) F	ConvF X	ConvF Y	ConvF Z	Alpha ^G	Depth ^G (mm)	Unc (k=2)
750	55.5	0.96	6.30	6.30	6.30	0.80	1.13	± 12.0 %
835	55.2	0.97	6.20	6.20	6.20	0.41	1.66	± 12.0 %
1750	53.4	1.49	5.10	5.10	5.10	0.37	1.82	± 12.0 %
1900	53.3	1.52	4.88	4.88	4.88	0.59	1.51	± 12.0 %
2300	52.9	1.81	4.62	4.62	4.62	0.80	1.30	± 12.0 %
2450	52.7	1.95	4.53	4.53	4.53	0.80	1.25	± 12.0 %
2600	52.5	2.16	4.33	4.33	4.33	0.80	1.25	± 12.0 %

 $^{^{\}rm C}$ Frequency validity above 300 MHz of \pm 100 MHz only applies for DASY v4.4 and higher (see Page 2), else it is restricted to \pm 50 MHz. The uncertainty is the RSS of the ConvF uncertainty at calibration frequency and the uncertainty for the indicated frequency band. Frequency validity below 300 MHz is \pm 10, 25, 40, 50 and 70 MHz for ConvF assessments at 30, 64, 128, 150 and 220 MHz respectively. Above 5 GHz frequency validity can be extended to \pm 110 MHz.

F At frequencies below 3 GHz, the validity of tissue parameters (ε and σ) can be relaxed to ± 10% if liquid compensation formula is applied to measured SAR values. At frequencies above 3 GHz, the validity of tissue parameters (ε and σ) is restricted to ± 5%. The uncertainty is the RSS of the ConvF uncertainty for indicated target tissue parameters.

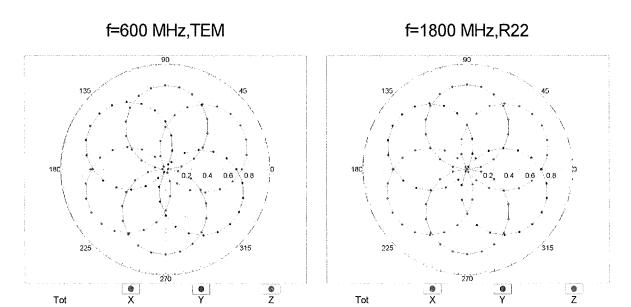
^G Alpha/Depth are determined during calibration. SPEAG warrants that the remaining deviation due to the boundary effect after compensation is always less than ± 1% for frequencies below 3 GHz and below ± 2% for frequencies between 3-6 GHz at any distance larger than half the probe tip diameter from the boundary.

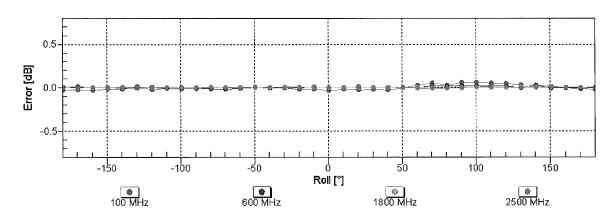
Frequency Response of E-Field (TEM-Cell:ifi110 EXX, Waveguide: R22)



Uncertainty of Frequency Response of E-field: ± 6.3% (k=2)

Receiving Pattern (ϕ), $\vartheta = 0^{\circ}$

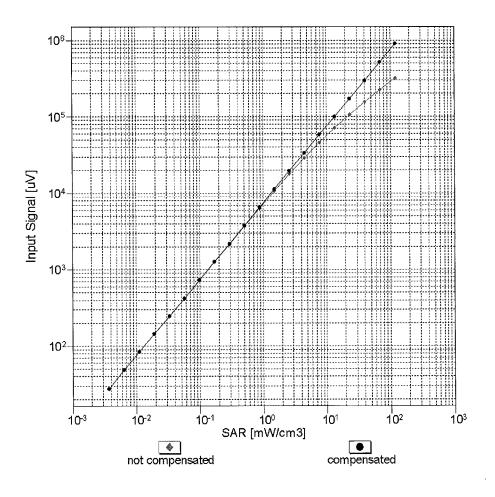


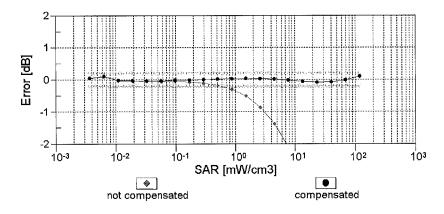


Uncertainty of Axial Isotropy Assessment: ± 0.5% (k=2)

February 13, 2018

Dynamic Range f(SAR_{head}) (TEM cell , f_{eval}= 1900 MHz)



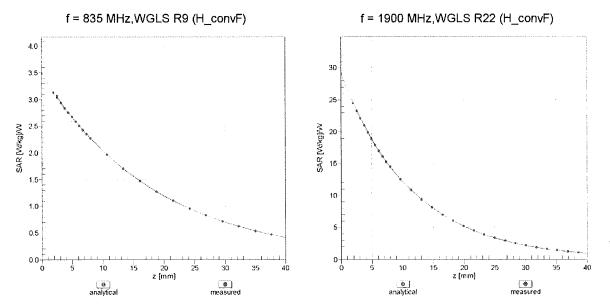


Uncertainty of Linearity Assessment: ± 0.6% (k=2)

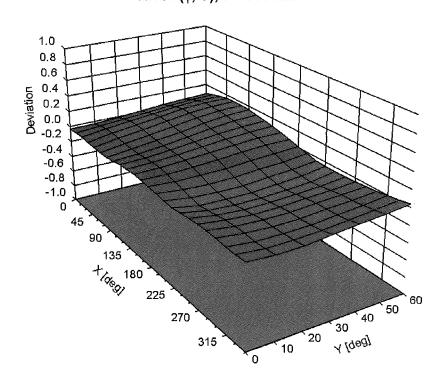
Page 9 of 39

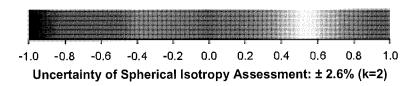
ES3DV3- SN:3213 February 13, 2018

Conversion Factor Assessment



Deviation from Isotropy in Liquid Error (ϕ, θ) , f = 900 MHz





Certificate No: ES3-3213_Feb18

ES3DV3- SN:3213 February 13, 2018

DASY/EASY - Parameters of Probe: ES3DV3 - SN:3213

Other Probe Parameters

Sensor Arrangement	Triangular
Connector Angle (°)	100.6
Mechanical Surface Detection Mode	enabled
Optical Surface Detection Mode	disabled
Probe Overall Length	337 mm
Probe Body Diameter	10 mm
Tip Length	10 mm
Tip Diameter	4 mm
Probe Tip to Sensor X Calibration Point	2 mm
Probe Tip to Sensor Y Calibration Point	2 mm
Probe Tip to Sensor Z Calibration Point	2 mm
Recommended Measurement Distance from Surface	3 mm

Appendix: Modulation Calibration Parameters

ÜİD	Communication System Name		A dB	B dBõV	С	D dB	VR mV	Max Unc ^E (k=2)
0	CW	Х	0.00	0.00	1.00	0.00	219.3	± 2.7 %
		Υ	0.00	0.00	1.00		219.1	
10010		Z	0.00	0.00	1.00		213.7	
10010- CAA	SAR Validation (Square, 100ms, 10ms)	Х	7.64	78.36	17.77	10.00	25.0	± 9.6 %
		Y	8.93	80.69	18.99		25.0	
10011	LIMITO EDD (MODIAL)	Z	7.43	77.97	17.46		25.0	
10011- CAB	UMTS-FDD (WCDMA)	X	0.94	65.73	13.94	0.00	150.0	± 9.6 %
		Y	1.08	67.98	15.48		150.0	
10012-	IEEE 000 11h M/E: 2 4 CH- /D000 4	Z	0.93	65.52	13.77	0.44	150.0	1.0.0.0/
CAB	IEEE 802.11b WiFi 2.4 GHz (DSSS, 1 Mbps)	X	1.23	64.18	15.06	0.41	150.0	± 9.6 %
		Y	1.29	65.11	15.84		150.0	
10013-	IEEE 802.11g WiFi 2.4 GHz (DSSS-	Z	1.22 5.06	64.10 67.01	14.97 17.27	1.46	150.0 150.0	± 9.6 %
CAB	OFDM, 6 Mbps)					1,40		± 9.0 %
		Y	5.11	67.24	17.46		150.0	
10021- DAC	GSM-FDD (TDMA, GMSK)	Z X	5.03 58.23	67.01 111.57	17.25 29.90	9.39	150.0 50.0	± 9.6 %
DAG		Υ	38.28	105.54	28.67		50.0	
		Z	83.35	116.76	31.01		50.0	
10023- DAC	GPRS-FDD (TDMA, GMSK, TN 0)	X	42.41	106.55	28.63	9.57	50.0	± 9.6 %
5, 10		Υ	31.06	102.12	27.76		50.0	
		Z	55.17	110.35	29.43		50.0	
10024- DAC	GPRS-FDD (TDMA, GMSK, TN 0-1)	Х	100.00	116.42	29.15	6.56	60.0	± 9.6 %
		Υ	100.00	117.64	29.89		60.0	
		Ζ	100.00	115.95	28.84		60.0	
10025- DAC	EDGE-FDD (TDMA, 8PSK, TN 0)	Х	22.66	114.16	43.61	12.57	50.0	± 9.6 %
		Y	32.36	125.54	47.77		50.0	
10000	EDOE EDD (TDIM ODOK TWO 4)	Z	20.92	112.18	42.96		50.0	
10026- DAC	EDGE-FDD (TDMA, 8PSK, TN 0-1)	X	22.06	107.62	37.21	9.56	60.0	± 9.6 %
		Y	29.09	114.84	39.79		60.0	
10027-	GPRS-FDD (TDMA, GMSK, TN 0-1-2)	Z X	22.32 100.00	108.24 114.90	37.43 27.59	4.80	60.0 80.0	± 9.6 %
DAC		Υ	100.00	116.49	28.47		80.0	
		Z	100.00	114.42	27.29		80.0	
10028- DAC	GPRS-FDD (TDMA, GMSK, TN 0-1-2-3)	X	100.00	114.37	26.58	3.55	100.0	± 9.6 %
2, 10		Y	100.00	116.53	27.70		100.0	
		Z	100.00	113.85	26.28		100.0	
10029- DAC	EDGE-FDD (TDMA, 8PSK, TN 0-1-2)	Х	13.21	95.56	31.98	7.80	80.0	± 9.6 %
		Υ	16.23	100.64	33.98		80.0	
40000	LEEE 000 45 4 Physical (CEOK Physical)	Z	13.05	95.55	31.99	F 00	80.0	1000
10030- CAA	IEEE 802.15.1 Bluetooth (GFSK, DH1)	Х	100.00	114.59	27.76	5.30	70.0	± 9.6 %
		Y	100.00	116.05	28.60		70.0	
40004	IEEE 000 45 4 Physically (OFOIX PUR)	Z	100.00	114.06	27.44	4.00	70.0	1000
10031- CAA	IEEE 802.15.1 Bluetooth (GFSK, DH3)	X	100.00	112.38	24.24	1.88	100.0	± 9.6 %
		Y	100.00	116.66	26.24		100.0	
		Z	100.00	111.54	23.82	l	100.0	

ES3DV3-SN:3213

10032-	IEEE 802.15.1 Bluetooth (GFSK, DH5)	Х	100.00	112.51	23.27	1.17	100.0	± 9.6 %
CAA		V	400.00	440.00	00.40		400.0	
		Z	100.00 100.00	119.82	26.49		100.0	
10033-	IEEE 802.15.1 Bluetooth (PI/4-DQPSK,	X	19.77	111.35 98.57	22.74	F 20	100.0	1000
CAA	DH1)				26.87	5.30	70.0	± 9.6 %
		Υ	22.51	101.06	27.89		70.0	
		Z	20.62	99.03	26.84		70.0	
10034- CAA	IEEE 802.15.1 Bluetooth (PI/4-DQPSK, DH3)	Х	5.26	81.87	19.91	1.88	100.0	± 9.6 %
		Υ	7.30	87.04	22.01		100.0	
		Z	5,17	81.44	19.55		100.0	
10035- CAA	IEEE 802.15.1 Bluetooth (PI/4-DQPSK, DH5)	Х	2.97	75.56	17.30	1.17	100.0	± 9.6 %
		Υ	4.02	80.17	19.40		100.0	
		Z	2.90	75,11	16.93		100.0	
10036- CAA	IEEE 802.15.1 Bluetooth (8-DPSK, DH1)	Х	25.61	102.92	28.18	5.30	70.0	± 9.6 %
		Υ	28.89	105.33	29.15		70.0	
105		Z	27.23	103.63	28.21		70.0	
10037- CAA	IEEE 802.15.1 Bluetooth (8-DPSK, DH3)	Х	5.03	81.31	19.68	1.88	100.0	± 9.6 %
		Υ	7.01	86.52	21.80		100.0	
		Ζ	4.92	80.81	19.30		100.0	
10038- CAA	IEEE 802.15.1 Bluetooth (8-DPSK, DH5)	X	3.05	76.11	17.60	1.17	100.0	± 9.6 %
		Υ	4.14	80.86	19.74		100.0	
		Z	2.97	75.64	17.22		100.0	
10039- CAB	CDMA2000 (1xRTT, RC1)	Х	1.52	68.64	14.11	0.00	150.0	± 9.6 %
		Y	1.86	71.69	15.85		150.0	
		Z	1.44	68.18	13.70		150.0	
10042- CAB	IS-54 / IS-136 FDD (TDMA/FDM, PI/4- DQPSK, Halfrate)	X	100.00	115.25	28.83	7.78	50.0	± 9.6 %
		Υ	100.00	116.43	29.57		50.0	
		Z	100.00	114.73	28.50		50.0	
10044- CAA	IS-91/EIA/TIA-553 FDD (FDMA, FM)	Х	0.00	111.44	0.10	0.00	150.0	± 9.6 %
		Υ	0.00	116.05	0.75		150.0	
		Z	0.00	113.36	0.21		150.0	
10048- CAA	DECT (TDD, TDMA/FDM, GFSK, Full Slot, 24)	Х	15.69	90.02	25.55	13.80	25.0	± 9.6 %
		Υ	13.84	87.79	25.13		25.0	
		Z	17.52	91.95	25.99		25.0	
10049- CAA	DECT (TDD, TDMA/FDM, GFSK, Double Slot, 12)	X	19.88	94.41	25.54	10.79	40.0	± 9.6 %
		Υ	17.39	92.41	25.24		40.0	
		Z	22.32	96.16	25.89		40.0	
10056- CAA	UMTS-TDD (TD-SCDMA, 1.28 Mcps)	Х	15.96	91.92	25.75	9.03	50.0	± 9.6 %
		Υ	16.02	92.06	26.04		50.0	
		Ζ	16.84	92.83	25.91		50.0	
10058- DAC	EDGE-FDD (TDMA, 8PSK, TN 0-1-2-3)	X	9.21	88.16	28.55	6.55	100.0	± 9.6 %
		Υ	10.78	91.87	30.15		100.0	
		Z	9.04	87.96	28.49		100.0	
10059- CAB	IEEE 802.11b WiFi 2.4 GHz (DSSS, 2 Mbps)	Х	1.36	66.07	16.00	0.61	110.0	± 9.6 %
		Υ	1.46	67.28	16.91		110.0	
		Ζ	1.35	65.96	15.91		110.0	
10060- CAB	IEEE 802.11b WiFi 2.4 GHz (DSSS, 5.5 Mbps)	Х	52.62	119.34	30.14	1.30	110.0	± 9.6 %
CAB								ı
		Υ	100.00	130.86	33.40		110.0	

February 13, 2018

10061- CAB	IEEE 802.11b WiFi 2.4 GHz (DSSS, 11 Mbps)	X	7.64	91.52	25.20	2.04	110.0	± 9.6 %
		Y	11.51	98.81	27.78		110.0	
		Ż	7.56	91.41	25.11		110.0	
10062-	IEEE 802.11a/h WiFi 5 GHz (OFDM, 6	X	4.79	66.76	16.54	0.49	100.0	± 9.6 %
CAC	Mbps)	4						
		Υ	4.84	66.99	16.73		100.0	
10000		Z	4.76	66.76	16.52		100.0	
10063- CAC	IEEE 802.11a/h WiFi 5 GHz (OFDM, 9 Mbps)	×	4.82	66.91	16.68	0.72	100.0	± 9.6 %
		Y	4.87	67.15	16.87		100.0	·
		Z	4.79	66.91	16.65		100.0	
10064-	IEEE 802.11a/h WiFi 5 GHz (OFDM, 12	X	5.14	67.25	16.96	0.86	100.0	± 9.6 %
CAC	Mbps)		••••	07.20	10.00	0.00	100.0	2 3.0 78
		Y	5.20	67.49	17.14		100.0	
		Z	5.10	67.24	16.93		100.0	
10065-	IEEE 802.11a/h WiFi 5 GHz (OFDM, 18	 	5.04	67.27	17.12	1.21	100.0	± 9.6 %
CAC	Mbps)					1.21		1 3.0 %
		Y	5.10	67.51	17.31		100.0	
		Z	5.00	67.25	17.09	-	100.0	
10066- CAC	IEEE 802.11a/h WiFi 5 GHz (OFDM, 24 Mbps)	X	5.09	67.39	17.35	1.46	100.0	± 9.6 %
		Y	5.15	67.65	17.54		100.0	
		Z	5.06	67.37	17.32		100.0	
10067- CAC	IEEE 802.11a/h WiFi 5 GHz (OFDM, 36 Mbps)	X	5.41	67.60	17.83	2.04	100.0	± 9.6 %
0,10	Wilder	Y	5.47	67.85	18.03		100.0	
		Ż	5.38	67.60	17.82		100.0	
10068-	IEEE 802.11a/h WiFi 5 GHz (OFDM, 48	X				2.55		1000
CAC	Mbps)		5.53	67.90	18.19	2.55	100.0	± 9.6 %
		Y	5.60	68.19	18.41		100.0	
		Z	5.49	67.88	18.16		100.0	
10069- CAC	IEEE 802.11a/h WiFi 5 GHz (OFDM, 54 Mbps)	X	5.62	67.88	18.39	2.67	100.0	± 9.6 %
		Y	5.69	68.17	18.62		100.0	
		Z	5.57	67.88	18.36		100.0	
10071- CAB	IEEE 802.11g WiFi 2.4 GHz (DSSS/OFDM, 9 Mbps)	X	5.20	67.23	17.66	1.99	100.0	± 9.6 %
	(Decerci Bill, o Hispo)	Y	5.25	67.48	17.85		100.0	
		Ż	5.17	67.24	17.64		100.0	
10072-	IEEE 802.11g WiFi 2.4 GHz	X	5.24	67.75	17.04	2.30	100.0	+060/
CAB	(DSSS/OFDM, 12 Mbps)					2.30		± 9.6 %
		Y	5.31	68.03	18.18		100.0	
		Z	5.21	67.74	17.94		100.0	
10073- CAB	IEEE 802.11g WiFi 2.4 GHz (DSSS/OFDM, 18 Mbps)	X	5.36	68.08	18.38	2.83	100.0	± 9.6 %
		Y	5.44	68.38	18.61		100.0	
		Z	5.33	68.07	18.36		100.0	
10074- CAB	IEEE 802.11g WiFi 2.4 GHz (DSSS/OFDM, 24 Mbps)	X	5.39	68.13	18.62	3.30	100.0	± 9.6 %
J/ 1D	(DCCC/OT DIVI, 24 WIDPS)	Y	5.47	68.45	18.87		100.0	
		Z	5.36	68.12				
10075-	IEEE 802.11g WiFi 2.4 GHz				18.60	2 00	100.0	+060/
CAB	(DSSS/OFDM, 36 Mbps)	X	5.52	68.55	19.10	3.82	90.0	± 9.6 %
		Y	5.61	68.93	19.38		90.0	
		Z	5.48	68.52	19.07		90.0	
10076- CAB	IEEE 802.11g WiFi 2.4 GHz (DSSS/OFDM, 48 Mbps)	Х	5.53	68.37	19.24	4.15	90.0	± 9.6 %
		Υ	5.62	68.75	19.52		90.0	
		Z	5.50	68.36	19.22		90.0	
10077-	IEEE 802.11g WiFi 2.4 GHz	X	5.57	68.46	19.34	4.30	90.0	± 9.6 %
CAB	(DSSS/OFDM, 54 Mbps)	+ ,	F 00	00.04	40.00	-	- 00.0	ļ
		Y	5.66	68.84	19.63		90.0	
	I .	Z	5.54	68.44	19.32	t .	90.0	I

10081-	CDMA2000 (1xRTT, RC3)	X	0.76	64.13	11.38	0.00	150.0	± 9.6 %
CAB		 , , -	0.00	00.05	10.00			
		Y Z	0.90	66.35	12.99		150.0	
10082-	IS-54 / IS-136 FDD (TDMA/FDM, PI/4-	X	0.73 1.73	63.81 62.47	11.00	4 77	150.0	1000
CAB	DQPSK, Fullrate)	^	1.73	02.47	7.53	4.77	80.0	± 9.6 %
		Y	1.91	63.29	8.22		80.0	
		Z	1.67	62.23	7.30		80.0	
10090-	GPRS-FDD (TDMA, GMSK, TN 0-4)	X	100.00	116.51	29.21	6.56	60.0	± 9.6 %
DAC							""	- 3.3 %
		Y	100.00	117.72	29.95		60.0	
		Z	100.00	116.03	28.90		60.0	
10097-	UMTS-FDD (HSDPA)	X	1.73	66.45	14.86	0.00	150.0	± 9.6 %
CAB		 ,,-						
		Y	1.84	67.58	15.67		150.0	
10098-	LIMTS EDD (HOURA Collaboration	Z	1.71	66.38	14.75		150.0	
CAB	UMTS-FDD (HSUPA, Subtest 2)	Х	1.70	66.40	14.82	0.00	150.0	± 9.6 %
		Y	1.81	67.56	15.65		150.0	
10000		Z	1.68	66.33	14.71		150.0	
10099- DAC	EDGE-FDD (TDMA, 8PSK, TN 0-4)	X	22.00	107.50	37.17	9.56	60.0	± 9.6 %
		Υ	28.88	114.61	39.71		60.0	
		Z	22.27	108.13	37.40		60.0	
10100- CAD	LTE-FDD (SC-FDMA, 100% RB, 20 MHz, QPSK)	X	3.03	69.43	16.03	0.00	150.0	± 9.6 %
		Y	3.22	70.56	16.70		150.0	
		Z	2.99	69.29	15.96		150.0	
10101- CAD	LTE-FDD (SC-FDMA, 100% RB, 20 MHz, 16-QAM)	Х	3.23	67.20	15.61	0.00	150.0	± 9.6 %
		Y	3.33	67.78	16.01		150.0	
		Z	3.20	67.12	15.56		150.0	
10102- CAD	LTE-FDD (SC-FDMA, 100% RB, 20 MHz, 64-QAM)	Х	3.34	67.17	15.71	0.00	150.0	± 9.6 %
		Y	3.42	67.69	16.08		150.0	
		Z	3.31	67.10	15.66		150.0	
10103- CAD	LTE-TDD (SC-FDMA, 100% RB, 20 MHz, QPSK)	Х	8.49	78.45	21.33	3.98	65.0	± 9.6 %
		Y	8.79	79.00	21.62		65.0	
		Z	8.39	78.42	21.32		65.0	
10104- CAD	LTE-TDD (SC-FDMA, 100% RB, 20 MHz, 16-QAM)	Х	8.27	76.76	21.53	3.98	65.0	± 9.6 %
		Y	8.57	77.41	21.89		65.0	
		Z	8.21	76.79	21.53		65.0	
10105- CAD	LTE-TDD (SC-FDMA, 100% RB, 20 MHz, 64-QAM)	Х	8.13	76.44	21.71	3.98	65.0	± 9.6 %
		Y	7.83	75.63	21.42		65.0	
		Z	7.93	76.10	21.55		65.0	
10108- CAE	LTE-FDD (SC-FDMA, 100% RB, 10 MHz, QPSK)	X	2.67	68.71	15.86	0.00	150.0	± 9.6 %
		Y	2.83	69.80	16.55		150.0	
		Ż	2.63	68.57	15.78		150.0	
10109- CAE	LTE-FDD (SC-FDMA, 100% RB, 10 MHz, 16-QAM)	X	2.89	66.95	15.47	0.00	150.0	± 9.6 %
· · · · · · · · · · · · · · · · · · ·		Y	2.98	67.57	15.91		150.0	·
		Z	2.86	66.87	15.40		150.0	
10110- CAE	LTE-FDD (SC-FDMA, 100% RB, 5 MHz, QPSK)	X	2.17	67.76	15.45	0.00	150.0	± 9.6 %
		Υ	2.32	68.94	16.22		150.0	
		Z	2.13	67.62	15.34		150.0	
10111- CAE	LTE-FDD (SC-FDMA, 100% RB, 5 MHz, 16-QAM)	X	2.56	67.34	15.57	0.00	150.0	± 9.6 %
		Y	2.66	68.04	16.08		150.0	
		ż	2.53	67.28	15.48	****	150.0	908
	1		۷,00	01.20	10.40		U.UCI	

10112- CAE	LTE-FDD (SC-FDMA, 100% RB, 10 MHz, 64-QAM)	Х	3.02	66.95	15.54	0.00	150.0	± 9.6 %
		Y	3.10	67.51	15.95		150.0	
		Z	2.98	66.88	15.48		150.0	
10113- CAE	LTE-FDD (SC-FDMA, 100% RB, 5 MHz, 64-QAM)	X	2.72	67.49	15.72	0.00	150.0	± 9.6 %
		Υ	2.81	68.13	16.19		150.0	
		Ζ	2.68	67.45	15.64		150.0	
10114- CAC	IEEE 802.11n (HT Greenfield, 13.5 Mbps, BPSK)	Х	5.17	67.15	16.34	0.00	150.0	± 9.6 %
		Υ	5.21	67.35	16.50		150.0	
		Z	5.15	67.16	16.34		150.0	
10115- CAC	IEEE 802.11n (HT Greenfield, 81 Mbps, 16-QAM)	X	5.53	67.49	16.54	0.00	150.0	± 9.6 %
		Υ	5.58	67.70	16.70		150.0	
10110	1555 000 14 WIT 0	Z	5.48	67.42	16.49		150.0	
10116- CAC	IEEE 802.11n (HT Greenfield, 135 Mbps, 64-QAM)	X	5.30	67.42	16.41	0.00	150.0	± 9.6 %
		Υ	5.34	67.62	16.57		150.0	
40445		Z	5.27	67.41	16.40		150.0	
10117- CAC	IEEE 802.11n (HT Mixed, 13.5 Mbps, BPSK)	Х	5.15	67.08	16.33	0.00	150.0	± 9.6 %
		Υ	5.20	67.30	16.50		150.0	
10110		Z	5.12	67.04	16.30		150.0	
10118- CAC	IEEE 802.11n (HT Mixed, 81 Mbps, 16-QAM)	Х	5.63	67.73	16.67	0.00	150.0	± 9.6 %
		Υ	5.66	67.91	16.81		150.0	
		Ζ	5.59	67.70	16.64		150.0	
10119- CAC	IEEE 802.11n (HT Mixed, 135 Mbps, 64-QAM)	X	5.27	67.36	16.39	0.00	150.0	± 9.6 %
		Υ	5.31	67.56	16.55		150.0	
		Ζ	5.24	67.35	16.38		150.0	
10140- CAD	LTE-FDD (SC-FDMA, 100% RB, 15 MHz, 16-QAM)	X	3.38	67.18	15.64	0.00	150.0	± 9.6 %
		Υ	3.47	67.70	16.01		150.0	
		Z	3.35	67.11	15.59		150.0	
10141- CAD	LTE-FDD (SC-FDMA, 100% RB, 15 MHz, 64-QAM)	X	3.50	67.27	15.81	0.00	150.0	± 9.6 %
		Υ	3.59	67.74	16.15		150.0	
		Ζ	3.47	67.21	15.77		150.0	
10142- CAD	LTE-FDD (SC-FDMA, 100% RB, 3 MHz, QPSK)	X	1.93	67.51	15.04	0.00	150.0	± 9.6 %
		Υ	2.09	68.84	15.93		150.0	
		Ζ	1.89	67.35	14.89		150.0	
10143- CAD	LTE-FDD (SC-FDMA, 100% RB, 3 MHz, 16-QAM)	X	2.38	67.70	15.18	0.00	150.0	± 9.6 %
		Υ	2.51	68.61	15.82		150.0	
		Z	2.34	67.60	15.02		150.0	
10144- CAD	LTE-FDD (SC-FDMA, 100% RB, 3 MHz, 64-QAM)	×	2.24	66.02	13.89	0.00	150.0	± 9.6 %
		Y	2.36	66.87	14.53		150.0	
40445	LIFE FOR (OO FOLK)	Z	2.19	65.88	13.71	_	150.0	
10145- CAE	LTE-FDD (SC-FDMA, 100% RB, 1.4 MHz, QPSK)	X	1.22	64.47	11.59	0.00	150.0	± 9.6 %
		Y	1.37	66.07	12.76		150.0	
10146- CAE	LTE-FDD (SC-FDMA, 100% RB, 1.4	Z X	1.15 2.40	64.01 68.51	11.10 13.38	0.00	150.0 150.0	± 9.6 %
UME	MHz, 16-QAM)	Υ	2.05	70.57	15 44		450.0	
			3.25 2.13	72.57	15.44		150.0	
10147-	LTE-FDD (SC-FDMA, 100% RB, 1.4	Z X		67.36	12.68	0.00	150.0	+000
CAE	MHz, 64-QAM)		2.86	70.85	14.59	0.00	150.0	± 9.6 %
		Y	4.17	75.98	16.98		150.0	
		Z	2.50	69.50	13.83		150.0	

10151- LTE-TI QPSK) 10152- LTE-TI GAD 16-QAI 10153- LTE-TI GAD 64-QAI 10154- LTE-FI QPSK) 10155- LTE-FI GAE 16-QAI 10156- LTE-FI GAE QPSK) 10157- LTE-FI GAE 16-QAI 10158- LTE-FI GAE 16-QAI	DD (SC-FDMA, 50% RB, 20 MHz, M) Y Z X Y Z X Y Z X X Y Z X X	2.99 2.86 3.02 3.11 2.99 8.96 9.32 9.00 7.88	67.62 66.92 66.99 67.55 66.93 80.66 81.32 80.93 76.96	15.95 15.44 15.58 15.98 15.52 22.26 22.60 22.35 21.35	3.98	150.0 150.0 150.0 150.0 150.0 65.0 65.0	± 9.6 % ± 9.6 %	
10151- LTE-TI QPSK) 10152- LTE-TI GAD 16-QAI 10153- LTE-TI GAD 64-QAI 10154- LTE-FI QPSK) 10155- LTE-FI GAE 16-QAI 10156- LTE-FI GAE QPSK) 10157- LTE-FI GAE 16-QAI 10158- LTE-FI GAE 16-QAI	DD (SC-FDMA, 50% RB, 20 MHz, M) DD (SC-FDMA, 50% RB, 20 MHz, M) DD (SC-FDMA, 50% RB, 20 MHz, M) DD (SC-FDMA, 50% RB, 10 MHz, M)	Z X Y Z X Y Z X Y Z X Y Z X Y Z Z X Y Z Z X Y Z Z X Y Z Z X Y Z X X Y Z X X Y Z X X X X X X X X X	2.86 3.02 3.11 2.99 8.96 9.32 9.00 7.88 8.23	66.92 66.99 67.55 66.93 80.66 81.32 80.93	15.44 15.58 15.98 15.52 22.26 22.60 22.35		150.0 150.0 150.0 150.0 65.0	
10151- LTE-TI QPSK) 10152- LTE-TI GAD 16-QAI 10153- LTE-TI GAD 64-QAI 10154- LTE-FI QPSK) 10155- LTE-FI GAE 16-QAI 10156- LTE-FI GAE QPSK) 10157- LTE-FI GAE 16-QAI 10158- LTE-FI GAE 16-QAI	DD (SC-FDMA, 50% RB, 20 MHz, M) DD (SC-FDMA, 50% RB, 20 MHz, M) DD (SC-FDMA, 50% RB, 20 MHz, M) DD (SC-FDMA, 50% RB, 10 MHz, M)	X Y Z X Y Z X Y Z X	3.02 3.11 2.99 8.96 9.32 9.00 7.88 8.23	66.99 67.55 66.93 80.66 81.32 80.93	15.58 15.98 15.52 22.26 22.60 22.35		150.0 150.0 150.0 65.0	
10151- LTE-TI QPSK) 10152- LTE-TI GAD 16-QAI 10153- LTE-TI GAD 64-QAI 10154- LTE-FI QPSK) 10155- LTE-FI GAE 16-QAI 10156- LTE-FI GAE QPSK) 10157- LTE-FI GAE 16-QAI 10158- LTE-FI GAE 16-QAI	DD (SC-FDMA, 50% RB, 20 MHz, M) DD (SC-FDMA, 50% RB, 20 MHz, M) DD (SC-FDMA, 50% RB, 20 MHz, M) DD (SC-FDMA, 50% RB, 10 MHz, M)	Y Z X Y Z X Y Z Z	3.11 2.99 8.96 9.32 9.00 7.88	67.55 66.93 80.66 81.32 80.93	15.98 15.52 22.26 22.60 22.35		150.0 150.0 65.0	
10151- LTE-TI QPSK) 10152- LTE-TI 16-QAI 10153- LTE-TI 64-QAI 10154- LTE-FI QPSK) 10155- LTE-FI 16-QAI 10156- LTE-FI QPSK) 10157- LTE-FI 16-QAI 10158- LTE-FI 64-QAI 10158- LTE-FI 64-QAI	DD (SC-FDMA, 50% RB, 20 MHz, M) DD (SC-FDMA, 50% RB, 20 MHz, M) DD (SC-FDMA, 50% RB, 20 MHz, M) DD (SC-FDMA, 50% RB, 10 MHz, M)	Z X Y Z X Y	2.99 8.96 9.32 9.00 7.88 8.23	66.93 80.66 81.32 80.93	15.52 22.26 22.60 22.35	3.98	150.0 65.0 65.0	± 9.6 %
10152- LTE-FI CAD 16-QAI 10153- LTE-TI CAD 64-QAI 10154- LTE-FI CAE QPSK) 10155- LTE-FI CAE QPSK) 10156- LTE-FI CAE QPSK) 10157- LTE-FI CAE 16-QAI 10158- LTE-FI 64-QAI 10159- LTE-FI 64-QAI	DD (SC-FDMA, 50% RB, 20 MHz, M) DD (SC-FDMA, 50% RB, 20 MHz, M) DD (SC-FDMA, 50% RB, 10 MHz, MHz, MHz, MHz, MHz, MHz, MHz, MHz,	Z X Y Z X Y	2.99 8.96 9.32 9.00 7.88 8.23	66.93 80.66 81.32 80.93	15.52 22.26 22.60 22.35	3.98	150.0 65.0 65.0	± 9.6 %
10152- LTE-TI CAD 16-QAI 10153- LTE-FI CAE QPSK) 10155- LTE-FI CAE QPSK) 10156- LTE-FI CAE QPSK) 10157- LTE-FI CAE 16-QAI 10158- LTE-FI CAE 64-QAI 10159- LTE-FI CAE 64-QAI 64-QAI 10159- CAE 64-QAI	DD (SC-FDMA, 50% RB, 20 MHz, M) DD (SC-FDMA, 50% RB, 20 MHz, M) DD (SC-FDMA, 50% RB, 10 MHz, MHz, MHz, MHz, MHz, MHz, MHz, MHz,	Y Z X Y Z Z	8.96 9.32 9.00 7.88 8.23	80.66 81.32 80.93	22.26 22.60 22.35	3.98	65.0 65.0	± 9.6 %
10152- LTE-TI CAD 16-QAI 10153- LTE-TI CAD 64-QAI 10154- LTE-FI CAE QPSK) 10155- LTE-FI CAE 16-QAI 10156- LTE-FI CAE QPSK) 10157- LTE-FI CAE 16-QAI 10158- LTE-FI 64-QAI 10159- LTE-FI 64-QAI	DD (SC-FDMA, 50% RB, 20 MHz, M) DD (SC-FDMA, 50% RB, 20 MHz, M) DD (SC-FDMA, 50% RB, 10 MHz, MHz, MHz, MHz, MHz, MHz, MHz, MHz,	X Y Z	9.00 7.88 8.23	80.93	22.60 22.35		65.0	
10153- LTE-FI CAD 64-QAI 10154- LTE-FI CAE QPSK) 10155- LTE-FI CAE 16-QAI 10157- LTE-FI CAE 16-QAI 10158- LTE-FI CAE 64-QAI	DD (SC-FDMA, 50% RB, 20 MHz, M) DD (SC-FDMA, 50% RB, 10 MHz,	X Y Z	9.00 7.88 8.23	80.93	22.35			
10153- LTE-FI CAD 64-QAI 10154- LTE-FI CAE QPSK) 10155- LTE-FI CAE 16-QAI 10157- LTE-FI CAE 16-QAI 10158- LTE-FI CAE 64-QAI	DD (SC-FDMA, 50% RB, 20 MHz, M) DD (SC-FDMA, 50% RB, 10 MHz,	X Y Z	7.88 8.23			ļ		
10153- LTE-FI CAD 64-QAI 10154- LTE-FI CAE QPSK) 10155- LTE-FI CAE 16-QAI 10157- LTE-FI CAE 16-QAI 10158- LTE-FI CAE 64-QAI	DD (SC-FDMA, 50% RB, 20 MHz, M) DD (SC-FDMA, 50% RB, 10 MHz,	Y	8.23	76.96	21.35		65.0	
10154- LTE-FE CAE QPSK) 10155- LTE-FE CAE 16-QAI 10156- LTE-FE CAE QPSK) 10157- LTE-FE CAE 16-QAI 10158- LTE-FE 64-QAI 10159- LTE-FE 64-QAI	M) DD (SC-FDMA, 50% RB, 10 MHz,	Ζ			1.00	3.98	65.0	± 9.6 %
10154- LTE-FE QPSK) 10155- LTE-FE 16-QAI 10156- LTE-FE QPSK) 10157- LTE-FE 16-QAI 10158- LTE-FE 64-QAI 10159- LTE-FE 64-QAI	M) DD (SC-FDMA, 50% RB, 10 MHz,		7.00	77.73	21.78		65.0	
10154- LTE-FE QPSK) 10155- LTE-FE 16-QAI 10156- LTE-FE QPSK) 10157- LTE-FE 16-QAI 10158- LTE-FE 64-QAI 10159- LTE-FE 64-QAI	M) DD (SC-FDMA, 50% RB, 10 MHz,	X	7.82	76.98	21.33		65.0	
10154- LTE-FE CAE QPSK) 10155- LTE-FE CAE 16-QAI 10156- LTE-FE CAE QPSK) 10157- LTE-FE CAE 16-QAI 10158- LTE-FE CAE 64-QAI 10159- LTE-FE CAE 64-QAI	DD (SC-FDMA, 50% RB, 10 MHz,		8.28	77.78	22.03	3.98	65.0	± 9.6 %
10155- LTE-FE CAE 16-QAI 10156- LTE-FE CAE QPSK) 10157- LTE-FE CAE 16-QAI 10158- LTE-FE CAE 64-QAI		Y	8.58	78.42	22.39		65.0	
10155- LTE-FE CAE 16-QAI 10156- LTE-FE CAE QPSK) 10157- LTE-FE CAE 16-QAI 10158- LTE-FE CAE 64-QAI		Ż	8.24	77.86	22.04		65.0	
10155- LTE-FE CAE 16-QAI 10156- LTE-FE CAE QPSK) 10157- LTE-FE CAE 16-QAI 10158- LTE-FE CAE 64-QAI		X	2.21	68.11	15.68	0.00	150.0	± 9.6 %
10156- LTE-FE QPSK) 10157- LTE-FE 16-QAI 10158- LTE-FE 64-QAI 10159- LTE-FE 64-QAI)							,
10156- LTE-FE QPSK) 10157- LTE-FE 16-QAI 10158- LTE-FE 64-QAI 10159- LTE-FE 64-QAI		Υ	2.36	69.30	16.45		150.0	
10156- LTE-FE QPSK) 10157- LTE-FE 16-QAI 10158- LTE-FE 64-QAI 10159- LTE-FE 64-QAI		Ζ	2.17	67.96	15.57		150.0	
10157- LTE-FE CAE 16-QAI 10158- LTE-FE CAE 64-QAI 10159- LTE-FE CAE 64-QAI	DD (SC-FDMA, 50% RB, 10 MHz, M)	X	2.56	67.35	15.58	0.00	150.0	± 9.6 %
10157- LTE-FE CAE 16-QAI 10158- LTE-FE CAE 64-QAI 10159- LTE-FE CAE 64-QAI		Y	2.66	68.05	16.10		150.0	
10157- LTE-FE CAE 16-QAI 10158- LTE-FE CAE 64-QAI 10159- LTE-FE CAE 64-QAI		Z	2.53	67.29	15.50		150.0	
10157- LTE-FE CAE 16-QAI 10158- LTE-FE CAE 64-QAI 10159- LTE-FE CAE 64-QAI	DD (SC-FDMA, 50% RB, 5 MHz,)	X	1.77	67.43	14.78	0.00	150.0	± 9.6 %
10158- LTE-FE CAE 64-QAI 10159- LTE-FE CAE 64-QAI		Y	1.94	68.94	15.78		150.0	
10158- LTE-FE CAE 64-QAI 10159- LTE-FE CAE 64-QAI		Ż	1.72	67.23	14.58		150.0	
10158- LTE-FE CAE 64-QAI 10159- LTE-FE CAE 64-QAI	DD (SC-FDMA, 50% RB, 5 MHz, M)	Х	2.05	66.34	13.82	0.00	150.0	± 9.6 %
10159- LTE-FI CAE 64-QAI		Y	2.19	67.38	14.58		150.0	
10159- LTE-FI CAE 64-QAI		Z	2.00	66.16	13.59		150.0	
10159- LTE-FI CAE 64-QAI	DD (SC-FDMA, 50% RB, 10 MHz, M)	Х	2.72	67.54	15.76	0.00	150.0	± 9.6 %
CAE 64-QAI		Y	2.82	68.17	16.23		150.0	
CAE 64-QAI		Z	2.68	67.50	15.68		150.0	
	DD (SC-FDMA, 50% RB, 5 MHz,	Х	2.14	66.71	14.07	0.00	150.0	± 9.6 %
10160- ITF-FF		Υ	2.28	67.74	14.81		150.0	
10160- I TF-F		Z	2.09	66.52	13.84		150.0	
CAD QPSK)	DD (SC-FDMA, 50% RB, 15 MHz,	Х	2.72	68.07	15.82	0.00	150.0	± 9.6 %
		Y	2.84	68.89	16.38		150.0	
		Z	2.69	68.00	15.76		150.0	
10161- LTE-FI CAD 16-QAI	DD (SC-FDMA, 50% RB, 15 MHz,	X	2.91	66.88	15.50	0.00	150.0	± 9.6 %
	/	Y	3.00	67.45	15.91		150.0	
		z	2.88	66.82	15.43		150.0	
10162- LTE-FI CAD 64-QAI	DD (SC-FDMA, 50% RB, 15 MHz,	X	3.02	67.01	15.60	0.00	150.0	± 9.6 %
O+ 30 (I	,	Υ	3.11	67.54	16.00		150.0	
		Ż	2.99	66.96	15.54		150.0	
10166- LTE-FI CAE QPSK)	DD (SC-FDMA, 50% RB, 1.4 MHz,	X	3.77	69.87	19.29	3.01	150.0	± 9.6 %
(4. 514)	,	Y	3.99	71.07	20.04		150.0	
		Ż	3.62	69.43	19.11		150.0	
10167- LTE-FI CAE 16-QAI		X	4.72	72.88	19.79	3.01	150.0	± 9.6 %
	DD (SC-FDMA, 50% RB, 1.4 MHz,	Y	5.23	74.95	20.86		150.0	
		1 T	5.73	, ,445		1		(

10168- CAE	LTE-FDD (SC-FDMA, 50% RB, 1.4 MHz, 64-QAM)	Х	5.18	74.86	20.97	3.01	150.0	± 9.6 %
		Y	5.75	76.97	22.01		150.0	
		Z	4.80	74.00	20.67		150.0	
10169- CAD	LTE-FDD (SC-FDMA, 1 RB, 20 MHz, QPSK)	X	3.27	70.16	19.42	3.01	150.0	± 9.6 %
		Υ	3.60	72.33	20.65		150.0	
		Z	3.01	68.98	18.94		150.0	
10170- CAD	LTE-FDD (SC-FDMA, 1 RB, 20 MHz, 16-QAM)	Х	4.60	76.17	21.67	3.01	150.0	± 9.6 %
		Υ	5.62	80.32	23.51		150.0	
		Z	3.98	74.14	20.96		150.0	
10171- AAD	LTE-FDD (SC-FDMA, 1 RB, 20 MHz, 64-QAM)	X	3.81	72.17	19.05	3.01	150.0	± 9.6 %
		Y	4.54	75.67	20.74		150.0	
40470	LITE TOD (OO FOLK)	Z	3.36	70.59	18.47		150.0	
10172- CAD	LTE-TDD (SC-FDMA, 1 RB, 20 MHz, QPSK)	Х	30.28	111.82	34.48	6.02	65.0	± 9.6 %
		Υ	76.86	130.98	39.85		65.0	
40470	LTE TOP (OO EDIM: 4 DD COM:	Z	23.60	107.83	33.49		65.0	
10173- CAD	LTE-TDD (SC-FDMA, 1 RB, 20 MHz, 16-QAM)	X	34.72	108.92	31.80	6.02	65.0	± 9.6 %
		Υ	74.54	122.99	35.68		65.0	
10171		Z	31.06	107.91	31.67		65.0	
10174- CAD	LTE-TDD (SC-FDMA, 1 RB, 20 MHz, 64-QAM)	X	26.76	102.85	29.55	6.02	65.0	± 9.6 %
		Y	50.48	114.18	32.83		65.0	
40475	1.TE EDD (0.0 ED) (0.1 ED) (0.1 ED)	Z	23.63	101.61	29.31		65.0	
10175- CAE	LTE-FDD (SC-FDMA, 1 RB, 10 MHz, QPSK)	Х	3.23	69.86	19.18	3.01	150.0	± 9.6 %
		Υ	3.55	72.01	20.41		150.0	
		Z	2.98	68.71	18.72		150.0	
10176- CAE	LTE-FDD (SC-FDMA, 1 RB, 10 MHz, 16-QAM)	Х	4.60	76.19	21.68	3.01	150.0	± 9.6 %
		Υ	5.63	80.35	23.53		150.0	
		Ζ	3.98	74.16	20.97		150.0	
10177- CAG	LTE-FDD (SC-FDMA, 1 RB, 5 MHz, QPSK)	X	3.26	70.01	19.27	3.01	150.0	± 9.6 %
		Υ	3.58	72.16	20.50		150.0	
		Ζ	3.00	68.84	18.80		150.0	
10178- CAE	LTE-FDD (SC-FDMA, 1 RB, 5 MHz, 16-QAM)	Х	4.55	75.95	21.56	3.01	150.0	± 9.6 %
		Υ	5.56	80.06	23.39		150.0	
		Z	3.95	73.96	20.86		150.0	
10179- CAE	LTE-FDD (SC-FDMA, 1 RB, 10 MHz, 64-QAM)	Х	4.17	74.04	20.23	3.01	150.0	± 9.6 %
******		Υ	5.04	77.87	21.99		150.0	
40400		Z	3.65	72.28	19.60		150.0	
10180- CAE	LTE-FDD (SC-FDMA, 1 RB, 5 MHz, 64- QAM)	X	3.80	72.10	19.00	3.01	150.0	± 9.6 %
		Y	4.52	75.59	20.69		150.0	
40404	LITE EDD (OO ED) (A EE CE	Ζ	3.36	70.53	18.43		150.0	
10181- CAD	LTE-FDD (SC-FDMA, 1 RB, 15 MHz, QPSK)	X	3.25	69.99	19.27	3.01	150.0	± 9.6 %
		Y	3.58	72.15	20.49		150.0	
40400	LITE EDD (OO EDM) (DD (E) (E)	Z	3.00	68.83	18.80		150.0	
10182- CAD	LTE-FDD (SC-FDMA, 1 RB, 15 MHz, 16-QAM)	X	4.54	75.93	21.54	3.01	150.0	± 9.6 %
		Υ	5.55	80.04	23.38		150.0	
40:05		Ζ	3.94	73.93	20.85		150.0	
10183- AAC	LTE-FDD (SC-FDMA, 1 RB, 15 MHz, 64-QAM)	Х	3.79	72.07	18.99	3.01	150.0	± 9.6 %
***************************************		Υ	4.51	75.56	20.68		150.0	
		Ζ	3.35	70.51	18.42		150.0	

10184-	LTE-FDD (SC-FDMA, 1 RB, 3 MHz,	X	3.26	70.03	19.29	3.01	150.0	± 9.6 %
CAD	QPSK)	^	3.20	70.03	19.29	3.01	150.0	± 9.0 %
		Υ	3.59	72.19	20.51		150.0	
		Z	3.01	68.87	18.82		150.0	
10185- CAD	LTE-FDD (SC-FDMA, 1 RB, 3 MHz, 16-QAM)	X	4.56	76.00	21.58	3.01	150.0	± 9.6 %
		Υ	5.57	80.12	23.42		150.0	
		Ζ	3.96	74.00	20.89		150.0	
10186- AAD	LTE-FDD (SC-FDMA, 1 RB, 3 MHz, 64-QAM)	Х	3.81	72.14	19.03	3.01	150.0	± 9.6 %
		Υ	4.54	75.64	20.72		150.0	
		Z	3.37	70.57	18.45		150.0	
10187- CAE	LTE-FDD (SC-FDMA, 1 RB, 1.4 MHz, QPSK)	Х	3.27	70.08	19.34	3.01	150.0	± 9.6 %
		Y	3.60	72.24	20.57		150.0	
		Z	3.02	68.91	18.87		150.0	
10188- CAE	LTE-FDD (SC-FDMA, 1 RB, 1.4 MHz, 16-QAM)	Х	4.71	76.65	21.94	3.01	150.0	± 9.6 %
		Y	5.78	80.88	23.80		150.0	
		Z	4.07	74.57	21.23		150.0	
10189- AAE	LTE-FDD (SC-FDMA, 1 RB, 1.4 MHz, 64-QAM)	Х	3.89	72.56	19.29	3.01	150.0	± 9.6 %
		Υ	4.65	76.13	21.00		150.0	
		Ζ	3.43	70.95	18.70		150.0	
10193- CAC	IEEE 802.11n (HT Greenfield, 6.5 Mbps, BPSK)	X	4.57	66.50	16.04	0.00	150.0	± 9.6 %
		Υ	4.61	66.73	16.23		150.0	
		Ζ	4.54	66.49	16.01		150.0	
10194- CAC	IEEE 802.11n (HT Greenfield, 39 Mbps, 16-QAM)	Х	4.75	66.84	16.16	0.00	150.0	± 9.6 %
		Υ	4.80	67.09	16.35		150.0	
		Ζ	4.71	66.82	16.14		150.0	
10195- CAC	IEEE 802.11n (HT Greenfield, 65 Mbps, 64-QAM)	Х	4.79	66.87	16.18	0.00	150.0	± 9.6 %
		Y	4.84	67.11	16.37		150.0	
		Z	4.76	66.85	16.15		150.0	
10196- CAC	IEEE 802.11n (HT Mixed, 6.5 Mbps, BPSK)	Х	4.58	66.58	16.07	0.00	150.0	± 9.6 %
		Υ	4.63	66.82	16.26		150.0	
		Z	4.54	66.56	16.03		150.0	
10197- CAC	IEEE 802.11n (HT Mixed, 39 Mbps, 16-QAM)	Х	4.77	66.86	16.18	0.00	150.0	± 9.6 %
		Υ	4.82	67.11	16.37		150.0	
		Z	4.73	66.84	16.15		150.0	
10198- CAC	IEEE 802.11n (HT Mixed, 65 Mbps, 64-QAM)	X	4.80	66.89	16.19	0.00	150.0	± 9.6 %
		Υ	4.85	67.13	16.38		150.0	
100/5		Z	4.76	66.87	16.17		150.0	
10219- CAC	IEEE 802.11n (HT Mixed, 7.2 Mbps, BPSK)	X	4.52	66.58	16.02	0.00	150.0	± 9.6 %
		Y	4.58	66.83	16.22		150.0	
10000		Z	4.49	66.56	15.99		150.0	
10220- CAC	IEEE 802.11n (HT Mixed, 43.3 Mbps, 16-QAM)	X	4.76	66.85	16.17	0.00	150.0	± 9.6 %
		Y	4.81	67.09	16.36		150.0	
10221- CAC	IEEE 802.11n (HT Mixed, 72.2 Mbps, 64-QAM)	Z X	4.72 4.80	66.82 66.82	16.14 16.18	0.00	150.0 150.0	± 9.6 %
5,10	So will	Υ	4.86	67.06	16.37		150.0	
		Z	4.77	66.80	16.37		150.0	
10222- CAC	IEEE 802.11n (HT Mixed, 15 Mbps, BPSK)	X	5.13	67.08	16.32	0.00	150.0 150.0	± 9.6 %
	Viv	Y	5.18	67.32	16.50		150.0	
		Z	5.10	67.04	16.29	·	150.0 150.0	
	1		0.10	01.04	10.28		100.0	

10223-	IEEE 802.11n (HT Mixed, 90 Mbps, 16-	Х	5.46	67.35	16.49	0.00	150.0	± 9.6 %
CAC	QAM)	<u> </u>						
		Y	5.51	67.58	16.66		150.0	
40004	1555 000 44 (UTAN) 1 450 N	Z	5.42	67.30	16.45		150.0	
10224- CAC	IEEE 802.11n (HT Mixed, 150 Mbps, 64-QAM)	Х	5.17	67.18	16.29	0.00	150.0	± 9.6 %
		Υ	5.22	67.40	16.46		150.0	
10005		Z	5.14	67.14	16.27		150.0	
10225- CAB	UMTS-FDD (HSPA+)	Х	2.80	65.74	15.07	0.00	150.0	± 9.6 %
		Υ	2.87	66.19	15.45		150.0	
40000	1.75.755 (00.55144.455.4444)	Z	2.77	65.70	14.98		150.0	
10226- CAA	LTE-TDD (SC-FDMA, 1 RB, 1.4 MHz, 16-QAM)	X	37.38	110.41	32.30	6.02	65.0	± 9.6 %
		Υ	81.50	124.82	36.22		65.0	
40007	LTE TER (CO FEMA 4 PR 4 4 MI)	Z	33.47	109.42	32.18		65.0	
10227- CAA	LTE-TDD (SC-FDMA, 1 RB, 1.4 MHz, 64-QAM)	X	29.60	104.69	30.14	6.02	65.0	± 9.6 %
		Υ	53.65	115.37	33.21		65.0	
40000		Z	27.65	104.42	30.19		65.0	
10228- CAA	LTE-TDD (SC-FDMA, 1 RB, 1.4 MHz, QPSK)	X	32.41	113.60	35.07	6.02	65.0	± 9.6 %
		Υ	69.82	129.54	39.59		65.0	
40000	LITE TOD (OO EDIA)	Z	28.33	111.82	34.72		65.0	
10229- CAB	LTE-TDD (SC-FDMA, 1 RB, 3 MHz, 16-QAM)	Х	34.78	108.94	31.81	6.02	65.0	± 9.6 %
		Υ	74.32	122.93	35.67		65.0	
		Z	31.14	107.94	31.68		65.0	
10230- CAB	LTE-TDD (SC-FDMA, 1 RB, 3 MHz, 64-QAM)	X	27.87	103.54	29.74	6.02	65.0	± 9.6 %
		Υ	50.12	114.03	32.79		65.0	
		Ζ	25.97	103.21	29.78		65.0	
10231- CAB	LTE-TDD (SC-FDMA, 1 RB, 3 MHz, QPSK)	Х	30.34	112.17	34.60	6.02	65.0	± 9.6 %
		Υ	64.44	127.76	39.06		65.0	
		Ζ	26.54	110.39	34.24		65.0	
10232- CAD	LTE-TDD (SC-FDMA, 1 RB, 5 MHz, 16-QAM)	Х	34.78	108.95	31.81	6.02	65.0	± 9.6 %
		Υ	74.45	122.97	35.68		65.0	
		Ζ	31.13	107.95	31.68		65.0	
10233- CAD	LTE-TDD (SC-FDMA, 1 RB, 5 MHz, 64-QAM)	Х	27.88	103.55	29.75	6.02	65.0	± 9.6 %
		Υ	50.22	114.08	32.80		65.0	
		Z	25.97	103.22	29.78		65.0	
10234- CAD	LTE-TDD (SC-FDMA, 1 RB, 5 MHz, QPSK)	Х	28.47	110.69	34.07	6.02	65.0	± 9.6 %
		Υ	59.28	125.81	38.45		65.0	
		Z	24.97	108.97	33.72		65.0	
10235- CAD	LTE-TDD (SC-FDMA, 1 RB, 10 MHz, 16-QAM)	Х	34.92	109.04	31.84	6.02	65.0	± 9.6 %
		Υ	75.02	123.12	35.72		65.0	
		Ζ	31.25	108.03	31.71	***************************************	65.0	
10236- CAD	LTE-TDD (SC-FDMA, 1 RB, 10 MHz, 64-QAM)	Х	28.18	103.71	29.79	6.02	65.0	± 9.6 %
		Υ	50.93	114.30	32.85		65.0	
		Ζ	26.26	103.39	29.82		65.0	
10237- CAD	LTE-TDD (SC-FDMA, 1 RB, 10 MHz, QPSK)	Х	30.66	112.40	34.66	6.02	65.0	± 9.6 %
		Υ	65.75	128.19	39.17		65.0	
		Z	26.79	110.61	34.30		65.0	
10238- CAD	LTE-TDD (SC-FDMA, 1 RB, 15 MHz, 16-QAM)	Х	34.79	108.97	31.82	6.02	65.0	± 9.6 %
		Υ	74.62	123.02	35.69		65.0	
	The second secon	Z	31.13	107.96	31.69		65.0	

10239- CAD	LTE-TDD (SC-FDMA, 1 RB, 15 MHz,	Х	27.87	103.57	29.75	6.02	65.0	± 9.6 %
CAD	64-QAM)	Y	50.30	114.13	22.02		65.0	
		Z	25.95	103.23	32.82 29.78		65.0 65.0	
10240- CAD	LTE-TDD (SC-FDMA, 1 RB, 15 MHz,	X	30.53	112.33	34.64	6.02	65.0	± 9.6 %
CAD	QPSK)	Υ	65.39	128.09	39.15		65.0	
		Z	26.68	110.54	34.28		65.0 65.0	
10241-	LTE-TDD (SC-FDMA, 50% RB, 1.4 MHz,	X	11.82	86.67	27.53	6.98	65.0	± 9.6 %
CAA	16-QAM)	Y	13.66	90.07		0.90		± 9.0 %
		Z	11.24		29.00		65.0	
10242-	LTE-TDD (SC-FDMA, 50% RB, 1.4 MHz,	X	11.24	86.07 85.92	27.33 27.17	6.98	65.0 65.0	± 9.6 %
CAA	64-QAM)					0.90		£ 9.0 %
		Y	13.45	89.74	28.82		65.0	
40040	LTE TOD (CC EDMA 500) DD 4 4 MILE	Z	10.57	84.73	26.73	0.00	65.0	
10243- CAA	LTE-TDD (SC-FDMA, 50% RB, 1.4 MHz, QPSK)	X	9.24	83.16	27.04	6.98	65.0	± 9.6 %
		Υ	10.64	86.64	28.68		65.0	
		Z	8.64	81.99	26.56		65.0	
10244- CAB	LTE-TDD (SC-FDMA, 50% RB, 3 MHz, 16-QAM)	X	9.03	80.20	20.72	3.98	65.0	± 9.6 %
		Υ	9.95	81.82	21.52		65.0	
		Z	8.70	79.77	20.42		65.0	
10245- CAB	LTE-TDD (SC-FDMA, 50% RB, 3 MHz, 64-QAM)	Х	8.84	79.62	20.45	3.98	65.0	± 9.6 %
		Υ	9.72	81.20	21.24		65.0	
		Z	8.49	79.13	20.13		65.0	
10246- CAB	LTE-TDD (SC-FDMA, 50% RB, 3 MHz, QPSK)	Х	8.67	82.28	21.37	3.98	65.0	± 9.6 %
		Υ	9.40	83.61	22.04		65.0	
		Z	8.57	82.11	21.15		65.0	
10247- CAD	LTE-TDD (SC-FDMA, 50% RB, 5 MHz, 16-QAM)	X	7.23	77.21	20.08	3.98	65.0	± 9.6 %
		Υ	7.59	77.99	20.54		65.0	-
		Z	7.13	77.07	19.88		65.0	
10248- CAD	LTE-TDD (SC-FDMA, 50% RB, 5 MHz, 64-QAM)	X	7.20	76.70	19.86	3.98	65.0	± 9.6 %
		Y	7.57	77.51	20.35		65,0	
		Ż	7.09	76.52	19.65		65.0	
10249- CAD	LTE-TDD (SC-FDMA, 50% RB, 5 MHz, QPSK)	X	9.92	84.79	23.00	3.98	65.0	± 9.6 %
U, LD	Q. OTO	Υ	10.62	85.95	23.57		65.0	
		Z	10.01	85.03	22.98		65.0	
10250- CAD	LTE-TDD (SC-FDMA, 50% RB, 10 MHz, 16-QAM)	X	8.21	79.48	22.35	3.98	65.0	± 9.6 %
		Y	8.54	80.13	22.71		65.0	
		Z	8.20	79.60	22.71		65.0	1
10251- CAD	LTE-TDD (SC-FDMA, 50% RB, 10 MHz, 64-QAM)	X	7.75	77.32	21.20	3.98	65.0	± 9.6 %
<u> </u>		Y	8.11	78.10	21.64		65.0	
		Z	7.70	77.35	21.14		65.0	
10252- CAD	LTE-TDD (SC-FDMA, 50% RB, 10 MHz, QPSK)	X	9.77	84.02	23.49	3.98	65.0	± 9.6 %
JAD	QI OIV)	Υ	10.31	94.00	22.04		GE O	
		Z		84.92	23.94		65.0	
10253- CAD	LTE-TDD (SC-FDMA, 50% RB, 15 MHz, 16-QAM)	X	9.89 7.68	76.36	23.60 21.13	3.98	65.0 65.0	± 9.6 %
OUD	10 Q/NVI)	Y	8.00	77.10	21 55		65.0	
					21.55		65.0	
10254-	LITE TOD (SC EDMA 50% DD 45 MU)	Z	7.63	76.40	21.10	2.00	65.0	1000
CAD	LTE-TDD (SC-FDMA, 50% RB, 15 MHz, 64-QAM)	X	8.06	77.17	21.76	3.98	65.0	± 9.6 %
		Y	8.36	77.82	22.13		65.0	ļ
		Z	8.03	77.25	21.75		65.0]

10255- CAD	LTE-TDD (SC-FDMA, 50% RB, 15 MHz, QPSK)	Х	8.65	80.28	22.35	3.98	65.0	± 9.6 %
07.12	Q OI()	Y	9.02	80.99	22.72		05.0	
		Z	8.68	80.54	22.72		65.0	-
10256- CAA	LTE-TDD (SC-FDMA, 100% RB, 1.4 MHz, 16-QAM)	X	7.67	77.22	18.70	3.98	65.0 65.0	± 9.6 %
		Y	8.58	78.99	19.61		65.0	
		Z	7.24	76.45	18.22		65.0	
10257- CAA	LTE-TDD (SC-FDMA, 100% RB, 1.4 MHz, 64-QAM)	Х	7.44	76.40	18.29	3.98	65.0	± 9.6 %
		Υ	8.29	78.12	19.18		65.0	
*****		Z	6.99	75.59	17.78		65.0	
10258- CAA	LTE-TDD (SC-FDMA, 100% RB, 1.4 MHz, QPSK)	X	7.04	78.52	19.29	3.98	65.0	± 9.6 %
		Υ	7.71	79.96	20.05		65.0	
		Z	6.74	77.86	18.83		65.0	
10259- CAB	LTE-TDD (SC-FDMA, 100% RB, 3 MHz, 16-QAM)	X	7.62	78.03	20.88	3.98	65.0	± 9.6 %
		Υ	7.97	78.76	21.31		65.0	
40000	LITE TOP (OR STANK	Z	7.55	78.00	20.76		65.0	
10260- CAB	LTE-TDD (SC-FDMA, 100% RB, 3 MHz, 64-QAM)	Х	7.62	77.74	20.79	3.98	65.0	± 9.6 %
		Υ	7.97	78.46	21.21		65.0	
10001		Z	7.55	77.69	20.65		65.0	
10261- CAB	LTE-TDD (SC-FDMA, 100% RB, 3 MHz, QPSK)	Х	9.43	83.76	22.98	3.98	65.0	± 9.6 %
		Υ	10.04	84.84	23.52		65.0	
10000		Ζ	9.50	84.03	22.99		65.0	
10262- CAD	LTE-TDD (SC-FDMA, 100% RB, 5 MHz, 16-QAM)	Х	8.20	79.43	22.31	3.98	65.0	± 9.6 %
		Y	8.53	80.09	22.68		65.0	
		Z	8.18	79.55	22.30		65.0	
10263- CAD	LTE-TDD (SC-FDMA, 100% RB, 5 MHz, 64-QAM)	X	7.75	77.31	21.19	3.98	65.0	± 9.6 %
		Υ	8.10	78.09	21.64		65.0	
		Z	7.69	77.34	21.14		65.0	
10264- CAD	LTE-TDD (SC-FDMA, 100% RB, 5 MHz, QPSK)	Х	9.70	83.85	23.41	3.98	65.0	± 9.6 %
		Υ	10.24	84.77	23.87		65.0	
		Z	9.81	84.24	23.51		65.0	
10265- CAD	LTE-TDD (SC-FDMA, 100% RB, 10 MHz, 16-QAM)	X	7.88	76.96	21.35	3.98	65.0	± 9.6 %
		Υ	8.22	77.73	21.78		65.0	
		Z	7.82	76.99	21.33		65.0	
10266- CAD	LTE-TDD (SC-FDMA, 100% RB, 10 MHz, 64-QAM)	Х	8.27	77.77	22.03	3.98	65.0	± 9.6 %
		Y	8.58	78.42	22.39		65.0	
1000=	LITE TOP (OO TO T	Z	8.23	77.85	22.03		65.0	
10267- CAD	LTE-TDD (SC-FDMA, 100% RB, 10 MHz, QPSK)	X	8.94	80.62	22.25	3.98	65.0	± 9.6 %
		Υ	9.31	81.28	22.59		65.0	
		Z	8.98	80.89	22.34		65.0	
10268- CAD	LTE-TDD (SC-FDMA, 100% RB, 15 MHz, 16-QAM)	Х	8.36	76.49	21.55	3.98	65.0	± 9.6 %
		Υ	8.63	77.08	21.88		65.0	
10000		Z	8.31	76.53	21.55		65.0	
10269- CAD	LTE-TDD (SC-FDMA, 100% RB, 15 MHz, 64-QAM)	X	8.29	76.07	21.45	3.98	65.0	± 9.6 %
		Υ	8.55	76.65	21.78		65.0	
100==		Z	8.24	76.11	21.45		65.0	
10270- CAD	LTE-TDD (SC-FDMA, 100% RB, 15 MHz, QPSK)	Х	8.43	77.83	21.33	3.98	65.0	± 9.6 %
		Υ	8.69	78.31	21.60		65.0	
		Z	8.42	77.98	21.39		65.0	

10274- CAB	UMTS-FDD (HSUPA, Subtest 5, 3GPP Rel8.10)	X	2.55	65.90	14.85	0.00	150.0	± 9.6 %
		Y	2.63	66.48	15.31		150.0	
		Ż	2.53	65.88	14.78		150.0	
10275- CAB	UMTS-FDD (HSUPA, Subtest 5, 3GPP Rel8.4)	X	1.52	66.64	14.62	0.00	150.0	± 9.6 %
		Υ	1.66	68.17	15.66		150.0	
		Z	1.50	66.49	14.49		150.0	
10277- CAA	PHS (QPSK)	Х	4.62	67.49	12.27	9.03	50.0	± 9.6 %
		Υ	5.00	68.49	13.05		50.0	
		Ζ	4.42	66.98	11.81		50.0	
10278- CAA	PHS (QPSK, BW 884MHz, Rolloff 0.5)	Х	8.56	79.12	19.84	9.03	50.0	± 9.6 %
		Υ	9.04	80.04	20.47		50.0	
		Z	8.20	78.37	19.32		50.0	
10279- CAA	PHS (QPSK, BW 884MHz, Rolloff 0.38)	X	8.72	79.33	19.94	9.03	50.0	± 9.6 %
		Υ	9.22	80.28	20.58		50.0	
		Z	8.35	78.58	19.43		50.0	
10290- AAB	CDMA2000, RC1, SO55, Full Rate	X	1.31	66.62	12.89	0.00	150.0	± 9.6 %
		Υ	1.55	69.01	14.40		150.0	
		Z	1.25	66.21	12.49		150.0	
10291- AAB	CDMA2000, RC3, SO55, Full Rate	Х	0.75	63.97	11.28	0.00	150.0	± 9.6 %
		Υ	0.88	66.12	12.85		150.0	
		Z	0.72	63.66	10.91		150.0	
10292- AAB	CDMA2000, RC3, SO32, Full Rate	X	0.85	66.24	12.81	0.00	150.0	± 9.6 %
		Υ	1.08	69.81	15.02		150.0	
		Z	0.81	65.82	12.39		150.0	
10293- AAB	CDMA2000, RC3, SO3, Full Rate	Х	1.07	69.43	14.80	0.00	150.0	± 9.6 %
		Υ	1.49	74.49	17.52		150.0	
		Z	1.02	68.94	14.36		150.0	
10295- AAB	CDMA2000, RC1, SO3, 1/8th Rate 25 fr.	X	11.66	86.40	24.85	9.03	50.0	± 9.6 %
		Υ	11.94	86.89	25.26		50.0	
		Z	12.14	87.13	24.94		50.0	
10297- AAC	LTE-FDD (SC-FDMA, 50% RB, 20 MHz, QPSK)	X	2.68	68.79	15.92	0.00	150.0	± 9.6 %
		Υ	2.84	69.89	16.60		150.0	
		Z	2.64	68.65	15.84		150.0	
10298- AAC	LTE-FDD (SC-FDMA, 50% RB, 3 MHz, QPSK)	X	1.50	66.36	13.40	0.00	150.0	± 9.6 %
		Υ	1.68	68.07	14.56		150.0	
40000	LITE EDD (OO ED)	Z	1.44	66.01	13.05		150.0	
10299- AAC	LTE-FDD (SC-FDMA, 50% RB, 3 MHz, 16-QAM)	X	2.99	70.93	15.34	0.00	150.0	± 9.6 %
		Υ	3.88	74.74	17.20		150.0	
		Z	2.71	70.03	14.84		150.0	
10300- AAC	LTE-FDD (SC-FDMA, 50% RB, 3 MHz, 64-QAM)	X	2.29	66.50	12.57	0.00	150.0	± 9.6 %
		Υ	2.73	68.87	13.94		150.0	
10301- AAA	IEEE 802.16e WIMAX (29:18, 5ms, 10MHz, QPSK, PUSC)	Z X	2.09 5.48	65.76 67.66	12.08 18.50	4.17	150.0 80.0	± 9.6 %
~~~	TOWITZ, GEON, FUSC)	Y	E 70	60.04	40.00		00.0	
		Z	5.78	68.84	19.23		80.0	
10302-	IEEE 802 160 WIMAY (20:19, 5mg		5.37	67.36	18.28	4.00	80.0	. 0 0 0′
AAA	IEEE 802.16e WiMAX (29:18, 5ms, 10MHz, QPSK, PUSC, 3 CTRL symbols)	X	5.94	68.12	19.14	4.96	80.0	± 9.6 %
		Y	6.22	69.31	19.91		80.0	
		Z	5.87	68.03	19.05		80.0	

10303- AAA	IEEE 802.16e WiMAX (31:15, 5ms, 10MHz, 64QAM, PUSC)	Х	5.76	68.09	19.15	4.96	80.0	± 9.6 %
		Y	6.07	69.41	19.99		80.0	
		z	5.69	67.97	19.99	-	80.0	
10304- AAA	IEEE 802.16e WiMAX (29:18, 5ms, 10MHz, 64QAM, PUSC)	Х	5.43	67.45	18.35	4.17	80.0	± 9.6 %
		Υ	5.68	68.54	19.05		80.0	
		Z	5.37	67.37	18.26		80.0	
10305- AAA	IEEE 802.16e WiMAX (31:15, 10ms, 10MHz, 64QAM, PUSC, 15 symbols)	X	7.18	77.42	24.28	6.02	50.0	± 9.6 %
		Y	9.01	83.08	27.04		50.0	
10306-	IEEE 000 40- MIMAY (00-40-40-	Z	7.00	76.95	23.93		50.0	
AAA	IEEE 802.16e WiMAX (29:18, 10ms, 10MHz, 64QAM, PUSC, 18 symbols)	X	5.96	70.23	20.82	6.02	50.0	± 9.6 %
		Y	6.58	72.76	22.30		50.0	
10307-	IEEE 802.16e WiMAX (29:18, 10ms,	Z X	5.86 6.41	69.99	20.61	0.00	50.0	
AAA	10MHz, QPSK, PUSC, 18 symbols)			73.34	22.47	6.02	50.0	± 9.6 %
		Y	6.70	73.58	22.50		50.0	
10308-	IEEE 802.16e WiMAX (29:18, 10ms,	Z	6.29	73.03	22.22	6.00	50.0	1000
AAA	10MHz, 16QAM, PUSC)		6.49	73.92	22.75	6.02	50.0	± 9.6 %
		Y	6.78	74.12	22.76		50.0	
10309-	IEEE 802.16e WiMAX (29:18, 10ms,	Z	6.37	73.60	22.50	0.00	50.0	. 0.00/
AAA	10MHz, 16QAM, AMC 2x3, 18 symbols)		6.06	70.55	21.00	6.02	50.0	± 9.6 %
		Y	6.71	73.17	22.53		50.0	
10310	IEEE 900 40° M/MAY (20:40, 40	Z	5.95	70.29	20.78	0.00	50.0	
10310- AAA	IEEE 802.16e WiMAX (29:18, 10ms, 10MHz, QPSK, AMC 2x3, 18 symbols)	X	5.95	70.41	20.82	6.02	50.0	± 9.6 %
		Υ	6.61	73.05	22.35		50.0	
10011	TE EDD (00 ED)	Z	6.20	72.46	22.04		50.0	
10311- AAC	LTE-FDD (SC-FDMA, 100% RB, 15 MHz, QPSK)	X	3.02	68.11	15.62	0.00	150.0	± 9.6 %
		Υ	3.19	69.13	16.23		150.0	
10010	IDEN 4.0	Z	2.98	67.98	15.55		150.0	
10313- AAA	iDEN 1:3	X	6.80	77.50	18.05	6.99	70.0	± 9.6 %
		Υ	7.71	79.38	18.97		70.0	
		Z	6.80	77.56	18.00		70.0	
10314- AAA	iDEN 1:6	X	9.17	84.53	23.10	10.00	30.0	± 9.6 %
		Υ	10.17	86.19	23.87		30.0	
		Ζ	9.47	85.21	23.28		30.0	
10315- AAB	IEEE 802.11b WiFi 2.4 GHz (DSSS, 1 Mbps, 96pc duty cycle)	X	1.09	63.63	14.71	0.17	150.0	± 9.6 %
		Y	1.15	64.55	15.51		150.0	
10316-	JEEE 000 44 - WIE: 0 4 OU / JEEP	Z	1.08	63.56	14.63	0.47	150.0	
AAB	IEEE 802.11g WiFi 2.4 GHz (ERP- OFDM, 6 Mbps, 96pc duty cycle)	X	4.67	66.69	16.26	0.17	150.0	± 9.6 %
		Y	4.72	66.94	16.46		150.0	
10317-	IEEE 902 446 WIELE OUT (OFDIA C	Z	4.64	66.69	16.24	0.47	150.0	1000
AAC	IEEE 802.11a WiFi 5 GHz (OFDM, 6 Mbps, 96pc duty cycle)	X	4.67	66.69	16.26	0.17	150.0	± 9.6 %
		Y	4.72	66.94	16.46		150.0	
10400- AAD	IEEE 802.11ac WiFi (20MHz, 64-QAM, 99pc duty cycle)	Z	4.64 4.75	66.69 66.92	16.24 16.17	0.00	150.0 150.0	± 9.6 %
, v \D	oopo duty oyoic/	Y	4.81	67.18	16.37		150.0	-
		Z	4.72	66.89	16.14		150.0	
10401-	IEEE 802.11ac WiFi (40MHz, 64-QAM,	X	5.45	67.19	16.14	0.00	150.0	± 9.6 %
AAD	99pc duty cycle)					0.00		1 9.0 /6
		Y	5.49	67.37	16.55		150.0	
		Z	5.44	67.22	16.40		150.0	

10402- AAD	IEEE 802.11ac WiFi (80MHz, 64-QAM, 99pc duty cycle)	Х	5.72	67.54	16.41	0.00	150.0	± 9.6 %
700	oope daty cycle)	Y	5.76	67.75	16.56		150.0	
		Z	5.68	67.48	16.38		150.0	
10403- AAB	CDMA2000 (1xEV-DO, Rev. 0)	·X	1.31	66.62	12.89	0.00	115.0	± 9.6 %
		Y	1.55	69.01	14.40		115.0	
		Z	1.25	66.21	12.49		115.0	
10404- AAB	CDMA2000 (1xEV-DO, Rev. A)	Х	1.31	66.62	12.89	0.00	115.0	± 9.6 %
		Υ	1.55	69.01	14.40		115.0	
		Z	1.25	66.21	12.49		115.0	
10406- AAB	CDMA2000, RC3, SO32, SCH0, Full Rate	X	25.28	103.83	26.72	0.00	100.0	± 9.6 %
		Y	100.00	122.83	31.28		100.0	
40440	1.75 700 /00 50111 1.75 10111	Z	15.62	98.87	25.67		100.0	
10410- AAD	LTE-TDD (SC-FDMA, 1 RB, 10 MHz, QPSK, UL Subframe=2,3,4,7,8,9, Subframe Conf=4)	X	100.00	120.77	30.63	3.23	80.0	± 9.6 %
		Υ	100.00	121.50	31.09		80.0	******
4044=		Z	100.00	121.84	30.99		80.0	
10415- AAA	IEEE 802.11b WiFi 2.4 GHz (DSSS, 1 Mbps, 99pc duty cycle)	Х	0.97	62.31	13.89	0.00	150.0	± 9.6 %
		Υ	1.01	63.10	14.65		150.0	
		Z	0.96	62.25	13.81		150.0	
10416- AAA	IEEE 802.11g WiFi 2.4 GHz (ERP- OFDM, 6 Mbps, 99pc duty cycle)	Х	4.57	66.54	16.10	0.00	150.0	± 9.6 %
		Υ	4.62	66.78	16.29		150.0	
		Z	4.54	66.53	16.07		150.0	
10417- AAB	IEEE 802.11a/h WiFi 5 GHz (OFDM, 6 Mbps, 99pc duty cycle)	Х	4.57	66.54	16.10	0.00	150.0	± 9.6 %
		Υ	4.62	66.78	16.29		150.0	
40440	IEEE 000 44 WIEI 0 4 OU /DOOR	Z	4.54	66.53	16.07		150.0	
10418- AAA	IEEE 802.11g WiFi 2.4 GHz (DSSS- OFDM, 6 Mbps, 99pc duty cycle, Long preambule)	Х	4.55	66.67	16.10	0.00	150.0	± 9.6 %
		Υ	4.61	66.92	16.30		150.0	
		Z	4.53	66.67	16.08		150.0	
10419- AAA	IEEE 802.11g WiFi 2.4 GHz (DSSS- OFDM, 6 Mbps, 99pc duty cycle, Short preambule)	X	4.58	66.63	16.11	0.00	150.0	± 9.6 %
		Y	4.63	66.88	16.30		150.0	
		Ζ	4.55	66.63	16.09		150.0	
10422- AAB	IEEE 802.11n (HT Greenfield, 7.2 Mbps, BPSK)	Х	4.70	66.66	16.14	0.00	150.0	± 9.6 %
		Υ	4.75	66.89	16.33		150.0	
		Z	4.67	66.65	16.12		150.0	
10423- AAB	IEEE 802.11n (HT Greenfield, 43.3 Mbps, 16-QAM)	X	4.89	67.00	16.27	0.00	150.0	± 9.6 %
		Υ	4.94	67.25	16.46		150.0	
40404	LEGE 000 44 (VIT O	Z	4.85	66.98	16.24		150.0	
10424- AAB	IEEE 802.11n (HT Greenfield, 72.2 Mbps, 64-QAM)	X	4.80	66.94	16.23	0.00	150.0	± 9.6 %
		Y	4.85	67.19	16.42		150.0	
10425-	IEEE 802.11n (HT Greenfield, 15 Mbps, BPSK)	X	4.76 5.43	66.92 67.40	16.20 16.49	0.00	150.0 150.0	± 9.6 %
	, D. OK	<del>  , ,   </del>	5.46	67.59	16.64		150.0	
				66.70	10.04		L TOU.U	
AAB		Y 7			16.40			
AAB 10426-	IEEE 802.11n (HT Greenfield, 90 Mbps,	Z	5.40 5.43	67.39 67.42	16.48 16.49	0.00	150.0 150.0	± 9.6 %
AAB		Z	5.40	67.39		0.00	150.0	± 9.6 %

10427- AAB	IEEE 802.11n (HT Greenfield, 150 Mbps, 64-QAM)	X	5.43	67.37	16.46	0.00	150.0	± 9.6 %
		Y	5.47	67.57	16.62		150.0	
		Z	5.41	67.36	16.45		150.0	
10430- AAB	LTE-FDD (OFDMA, 5 MHz, E-TM 3.1)	X	4.15	69.76	17.63	0.00	150.0	± 9.6 %
		Υ	4.19	69.88	17.76		150.0	
		Z	4.12	69.84	17.60		150.0	
10431- AAB	LTE-FDD (OFDMA, 10 MHz, E-TM 3.1)	X	4.26	67.02	16.07	0.00	150.0	± 9.6 %
		Υ	4.33	67.32	16.31		150.0	
		Z	4.22	67.00	16.02		150.0	
10432- AAB	LTE-FDD (OFDMA, 15 MHz, E-TM 3.1)	X	4.56	66.95	16.16	0.00	150.0	± 9.6 %
		Υ	4.62	67.22	16.37		150.0	
		Z	4.52	66.93	16.13		150.0	
10433- AAB	LTE-FDD (OFDMA, 20 MHz, E-TM 3.1)	X	4.81	66.98	16.25	0.00	150.0	± 9.6 %
		Υ	4.87	67.22	16.44		150.0	
		Z	4.78	66.96	16.22		150.0	
10434- AAA	W-CDMA (BS Test Model 1, 64 DPCH)	X	4.20	70.38	17.52	0.00	150.0	± 9.6 %
		Υ	4.25	70.53	17.68		150.0	
		Z	4.16	70.46	17.47		150.0	
10435- AAC	LTE-TDD (SC-FDMA, 1 RB, 20 MHz, QPSK, UL Subframe=2,3,4,7,8,9)	Х	100.00	120.59	30.55	3.23	80.0	± 9.6 %
		Υ	100.00	121.33	31.01		80.0	
		Z	100.00	121.65	30.91		80.0	
10447- AAB	LTE-FDD (OFDMA, 5 MHz, E-TM 3.1, Clipping 44%)	X	3.54	66.87	15.35	0.00	150.0	± 9.6 %
		Υ	3.62	67.29	15.69		150.0	
		Z	3.49	66.83	15.25		150.0	
10448- AAB	LTE-FDD (OFDMA, 10 MHz, E-TM 3.1, Clippin 44%)	X	4.09	66.78	15.91	0.00	150.0	± 9.6 %
		Υ	4.15	67.09	16.16		150.0	
		Z	4.05	66.76	15.87		150.0	
10449- AAB	LTE-FDD (OFDMA, 15 MHz, E-TM 3.1, Cliping 44%)	X	4.36	66.75	16.04	0.00	150.0	± 9.6 %
		Υ	4.42	67.03	16.26		150.0	
		Z	4.33	66.74	16.01		150.0	
10450- AAB	LTE-FDD (OFDMA, 20 MHz, E-TM 3.1, Clipping 44%)	X	4.56	66.71	16.09	0.00	150.0	± 9.6 %
		Υ	4.61	66.97	16.29		150.0	
		Z	4.53	66.69	16.06		150.0	
10451- AAA	W-CDMA (BS Test Model 1, 64 DPCH, Clipping 44%)	X	3.43	67.01	14.98	0.00	150.0	± 9.6 %
		Υ	3.53	67.50	15.37		150.0	
		Z	3.37	66.93	14.84		150.0	
10456- AAB	IEEE 802.11ac WiFi (160MHz, 64-QAM, 99pc duty cycle)	Х	6.29	67.98	16.66	0.00	150.0	± 9.6 %
		Υ	6.32	68.16	16.79		150.0	
		Z	6.26	67.96	16.65		150.0	
10457- AAA	UMTS-FDD (DC-HSDPA)	X	3.79	65.17	15.80	0.00	150.0	± 9.6 %
		Υ	3.83	65.41	16.01		150.0	
		Z	3.78	65.16	15.77		150.0	
10458- AAA	CDMA2000 (1xEV-DO, Rev. B, 2 carriers)	Х	3.84	69.59	16.93	0.00	150.0	± 9.6 %
		Υ	3.91	69.84	17.18		150.0	
		Z	3.81	69.69	16.86		150.0	
10459- AAA	CDMA2000 (1xEV-DO, Rev. B, 3 carriers)	Х	5.05	67.70	17.82	0.00	150.0	± 9.6 %
		Υ	5.09	67.77	17.90		150.0	
		Z	5.00	67.75	17.77		150.0	·

ES3DV3-SN:3213

10460-	UMTS-FDD (WCDMA, AMR)	Х	0.79	65.91	14.37	0.00	150.0	± 9.6 %
AAA		Y	0.92	68,57	16.19		150.0	
		Z	0.92	65.69	14.19		150.0	
10461- AAA	LTE-TDD (SC-FDMA, 1 RB, 1.4 MHz, QPSK, UL Subframe=2,3,4,7,8,9)	X	100.00	124.09	32.24	3.29	80.0	± 9.6 %
		Υ	100.00	125.81	33.13		80.0	
		Z	100.00	125.28	32.66		80.0	
10462- AAA	LTE-TDD (SC-FDMA, 1 RB, 1.4 MHz, 16-QAM, UL Subframe=2,3,4,7,8,9)	Х	82.18	106.66	24.50	3.23	80.0	± 9.6 %
		Υ	100.00	110.22	25.68		80.0	
		Z	90.90	108.32	24.86		80.0	
10463- AAA	LTE-TDD (SC-FDMA, 1 RB, 1.4 MHz, 64-QAM, UL Subframe=2,3,4,7,8,9)	X	13.11	84.75	18.36	3.23	80.0	± 9.6 %
		Y	100.00	107.13	24.20		80.0	
10101		Z	11.64	83.97	18.10		80.0	
10464- AAA	LTE-TDD (SC-FDMA, 1 RB, 3 MHz, QPSK, UL Subframe=2,3,4,7,8,9)	X	100.00	122.05	31.13	3.23	80.0	± 9.6 %
		Υ	100.00	123.91	32.10		80.0	
40465	LITE TOP (OO FOM: 4 55 6 5 11)	Z	100.00	123.17	31.52		80.0	
10465- AAA	LTE-TDD (SC-FDMA, 1 RB, 3 MHz, 16- QAM, UL Sübframe=2,3,4,7,8,9)	X	34.70	96.83	22.08	3,23	80.0	± 9.6 %
		Y	100.00	109.74	25.45		80.0	
40400	LITE TOD (OO EDM) 4 DD OM!	Z	33.97	97.14	22.15		80.0	
10466- AAA	LTE-TDD (SC-FDMA, 1 RB, 3 MHz, 64- QAM, UL Subframe=2,3,4,7,8,9)	Х	8.66	80.23	16.95	3.23	80.0	± 9.6 %
		Υ	88.88	105.43	23.71		80.0	
40407	LITE TOD (OO EDIM ( DD 5144)	Z	7.53	79.24	16.62		80.0	
10467- AAC	LTE-TDD (SC-FDMA, 1 RB, 5 MHz, QPSK, UL Subframe=2,3,4,7,8,9)	×	100.00	122.26	31.23	3.23	80.0	± 9.6 %
		Υ	100.00	124.12	32.19		80.0	
10100		Z	100.00	123.40	31.62		80.0	
10468- AAC	LTE-TDD (SC-FDMA, 1 RB, 5 MHz, 16- QAM, UL Subframe=2,3,4,7,8,9)	X	42.56	99.17	22.68	3.23	80.0	± 9.6 %
		Υ	100.00	109.90	25.52		80.0	
10100		Z	42.79	99.79	22.82		80.0	
10469- _AAC	LTE-TDD (SC-FDMA, 1 RB, 5 MHz, 64- QAM, UL Subframe=2,3,4,7,8,9)	×	8.79	80.40	17.00	3.23	80.0	± 9.6 %
		Υ	94.78	106.12	23.86		80.0	
		Z	7.65	79.43	16.67		80.0	
10470- AAC	LTE-TDD (SC-FDMA, 1 RB, 10 MHz, QPSK, UL Subframe=2,3,4,7,8,9)	X	100.00	122.29	31.23	3.23	80.0	± 9.6 %
		Υ	100.00	124.15	32.20		80.0	
		Z	100.00	123.43	31.63		80.0	
10471- AAC	LTE-TDD (SC-FDMA, 1 RB, 10 MHz, 16-QAM, UL Subframe=2,3,4,7,8,9)	X	42.39	99.09	22.65	3.23	80.0	± 9.6 %
		Υ	100.00	109.85	25.49		80.0	
10470	LITE TOD (OO EDMA 4 DD 40 M)	Z	42.62	99.70	22.79		80.0	
10472- AAC	LTE-TDD (SC-FDMA, 1 RB, 10 MHz, 64-QAM, UL Subframe=2,3,4,7,8,9)	X	8.75	80.33	16.97	3.23	80.0	± 9.6 %
		Y	95.63	106.16	23.85		80.0	
10470	LTE TDD (CC EDMA 4 DD 45 ML)	Z	7.61	79.36	16.63	0.55	80.0	
10473- AAC	LTE-TDD (SC-FDMA, 1 RB, 15 MHz, QPSK, UL Subframe=2,3,4,7,8,9)	X	100.00	122.26	31.22	3.23	80.0	± 9.6 %
		Y	100.00	124.13	32.18		80.0	
10474- AAC	LTE-TDD (SC-FDMA, 1 RB, 15 MHz, 16-QAM, UL Subframe=2,3,4,7,8,9)	Z X	100.00 41.57	123.40 98.89	31.61 22.60	3.23	80.0 80.0	± 9.6 %
7010	G. W., OL Gubitatie-2,0,4,7,0,8)	Y	100.00	109.86	25.49		80.0	
		Z	41.71	99.48	22.73		80.0	
10475- AAC	LTE-TDD (SC-FDMA, 1 RB, 15 MHz, 64-QAM, UL Subframe=2,3,4,7,8,9)	X	8.66	80.23	16.94	3.23	80.0	± 9.6 %
,,,,,	Q/ WI, OL GUDITATIO-2,3,4,7,0,9)	Υ	92.76	105.86	23.79		80.0	
		Z	7.52	79.25	16.60		<del>}</del>	
			1.02	18.20	10.00	L	80.0	L

10477- AAC	LTE-TDD (SC-FDMA, 1 RB, 20 MHz, 16-QAM, UL Subframe=2,3,4,7,8,9)	Х	36.02	97.20	22.15	3.23	80.0	± 9.6 %
		Υ	100.00	109.70	25.42		80.0	
		Z	35.46	97.58	22.24		80.0	
10478- AAC	LTE-TDD (SC-FDMA, 1 RB, 20 MHz, 64- QAM, UL Subframe=2,3,4,7,8,9)	Х	8.55	80.07	16.88	3.23	80.0	± 9.6 %
		Υ	89.69	105.45	23.69		80.0	
		Z	7.42	79.08	16.54		80.0	
10479- AAA	LTE-TDD (SC-FDMA, 50% RB, 1.4 MHz, QPSK, UL Subframe=2,3,4,7,8,9)	Х	12.76	92.36	25.32	3.23	80.0	± 9.6 %
		Υ	18.65	98.88	27.57		80.0	
10100		Z	13.95	94.12	25.81		80.0	
10480- AAA	LTE-TDD (SC-FDMA, 50% RB, 1.4 MHz, 16-QAM, UL Subframe=2,3,4,7,8,9)	X	12.57	87.00	22.01	3.23	80.0	± 9.6 %
		Y	19.95	93.91	24.32		80.0	
40404	LTE TER (OO FEMA 500) ER 4 4 4 4	Z	12.93	87.73	22.15		80.0	
10481- AAA	LTE-TDD (SC-FDMA, 50% RB, 1.4 MHz, 64-QAM, UL Subframe=2,3,4,7,8,9)	X	10.42	83.70	20.62	3.23	80.0	± 9.6 %
		Υ	16.05	89.97	22.81		80.0	
40400	LITE TOP (OO EDITA FOR EDITA	Z	10.45	84.04	20.63		80.0	
10482- AAA	LTE-TDD (SC-FDMA, 50% RB, 3 MHz, QPSK, UL Subframe=2,3,4,7,8,9)	X	4.39	75.05	18.02	2.23	80.0	± 9.6 %
		Y	5.40	78.13	19.40		80.0	
40400	LITE TOD (OO EDMA 500) DD 0.100	Z	4.23	74.62	17.69		80.0	
10483- AAA	LTE-TDD (SC-FDMA, 50% RB, 3 MHz, 16-QAM, UL Subframe=2,3,4,7,8,9)	X	7.31	79.21	19.52	2.23	80.0	± 9.6 %
		Y	9.15	82.68	20.99		80.0	
40404	LTE TOP (OO FOLIA 500/ FD O LILL	Z	7.17	79.05	19.31		80.0	
10484- AAA	LTE-TDD (SC-FDMA, 50% RB, 3 MHz, 64-QAM, UL Subframe=2,3,4,7,8,9)	X	6.75	77.88	19.05	2.23	80.0	± 9.6 %
		Υ	8.31	81.08	20.44		80.0	
		Z	6.55	77.60	18,79		80.0	
10485- AAC	LTE-TDD (SC-FDMA, 50% RB, 5 MHz, QPSK, UL Subframe=2,3,4,7,8,9)	Х	4.80	76.47	19.36	2.23	80.0	± 9.6 %
		Υ	5.70	79.15	20.55		80.0	
		Z	4.72	76.35	19.21		80.0	
10486- AAC	LTE-TDD (SC-FDMA, 50% RB, 5 MHz, 16-QAM, UL Subframe=2,3,4,7,8,9)	X	4.16	71.40	17.03	2.23	80.0	± 9.6 %
		Υ	4.57	72.84	17.80		80.0	
		Ζ	4.07	71.21	16.82		80.0	
10487- AAC	LTE-TDD (SC-FDMA, 50% RB, 5 MHz, 64-QAM, UL Subframe=2,3,4,7,8,9)	X	4.14	70.99	16.86	2.23	80.0	± 9.6 %
		Υ	4.52	72.34	17.60		80.0	
		Z	4.04	70.79	16.64		80.0	
10488- AAC	LTE-TDD (SC-FDMA, 50% RB, 10 MHz, QPSK, UL Subframe=2,3,4,7,8,9)	X	4.95	75,43	19.57	2.23	80.0	± 9.6 %
		Υ	5.59	77.40	20.48		80.0	
		Ζ	4.87	75.36	19.51		80.0	
10489- AAC	LTE-TDD (SC-FDMA, 50% RB, 10 MHz, 16-QAM, UL Subframe=2,3,4,7,8,9)	X	4.39	71.05	17.97	2.23	80.0	± 9.6 %
		Υ	4.67	72.07	18.53		80.0	
		Z	4.33	71.01	17.90		80.0	
10490- AAC	LTE-TDD (SC-FDMA, 50% RB, 10 MHz, 64-QAM, UL Subframe=2,3,4,7,8,9)	Х	4.47	70.81	17.90	2.23	80.0	± 9.6 %
		Υ	4.74	71.76	18.43		80.0	
12:		Z	4.41	70.77	17.83		80.0	
10491- _AAC	LTE-TDD (SC-FDMA, 50% RB, 15 MHz, QPSK, UL Subframe=2,3,4,7,8,9)	X	4.94	73.38	18.92	2.23	80.0	± 9.6 %
		Υ	5.38	74.76	19.60		80.0	
		Z	4.87	73.32	18.89		80.0	
10492- AAC	LTE-TDD (SC-FDMA, 50% RB, 15 MHz, 16-QAM, UL Subframe=2,3,4,7,8,9)	Х	4.67	70.17	17.91	2.23	80.0	± 9.6 %
		Υ	4.91	70.97	18.36		80.0	
		Ζ	4.62	70.13	17.86		80.0	

10493- AAC	LTE-TDD (SC-FDMA, 50% RB, 15 MHz, 64-QAM, UL Subframe=2,3,4,7,8,9)	Х	4.74	70.00	17.86	2.23	80.0	± 9.6 %
		Y	4.96	70,77	18.30		80.0	
		Z	4.68	69.97	17.81		80.0	1
10494- AAC	LTE-TDD (SC-FDMA, 50% RB, 20 MHz, QPSK, UL Subframe=2,3,4,7,8,9)	Х	5.42	74.96	19.36	2.23	80.0	± 9.6 %
		Υ	5.98	76.57	20.11		80.0	
		Z	5.33	74.86	19.31		80.0	
10495- AAC	LTE-TDD (SC-FDMA, 50% RB, 20 MHz, 16-QAM, UL Subframe=2,3,4,7,8,9)	X	4.74	70.64	18.10	2.23	80.0	± 9.6 %
		Y	4.99	71.49	18.58		80.0	
		Z	4.68	70.58	18.06		80.0	
10496- AAC	LTE-TDD (SC-FDMA, 50% RB, 20 MHz, 64-QAM, UL Subframe=2,3,4,7,8,9)	Х	4.80	70.29	18.01	2.23	80.0	± 9.6 %
		Υ	5.03	71.08	18.45		80.0	
		Z	4.74	70.24	17.97		80.0	
10497- AAA	LTE-TDD (SC-FDMA, 100% RB, 1.4 MHz, QPSK, UL Subframe=2,3,4,7,8,9)	X	3.26	70.91	15.58	2.23	80.0	± 9.6 %
		Υ	4.08	73.99	17.07		80.0	
		Z	3.04	70.05	15.01		80.0	
10498- AAA	LTE-TDD (SC-FDMA, 100% RB, 1.4 MHz, 16-QAM, UL Subframe=2,3,4,7,8,9)	X	2.52	65.21	12.20	2.23	80.0	± 9.6 %
		Υ	2.96	67.17	13.35		80.0	
		Ζ	2.32	64.31	11.53		80.0	
10499- AAA	LTE-TDD (SC-FDMA, 100% RB, 1.4 MHz, 64-QAM, UL Subframe=2,3,4,7,8,9)	Х	2.46	64.66	11.82	2.23	80.0	± 9.6 %
		Y	2.87	66.51	12.93		80.0	
		Z	2.25	63.75	11.14		80.0	
10500- AAA	LTE-TDD (SC-FDMA, 100% RB, 3 MHz, QPSK, UL Subframe=2,3,4,7,8,9)	X	4.75	75.65	19.32	2.23	80.0	± 9.6 %
		Y	5.48	77.92	20.36		80.0	
		Z	4.68	75.58	19.22		80.0	
10501- AAA	LTE-TDD (SC-FDMA, 100% RB, 3 MHz, 16-QAM, UL Subframe=2,3,4,7,8,9)	Х	4.26	71.24	17.39	2.23	80.0	± 9.6 %
****		Y	4.61	72.46	18.05		80.0	
		Z	4.19	71.15	17.24		. 80.0	
10502- AAA	LTE-TDD (SC-FDMA, 100% RB, 3 MHz, 64-QAM, UL Subframe=2,3,4,7,8,9)	Х	4.30	71.03	17.26	2.23	80.0	±9.6 %
		Y	4.65	72.20	17.90		80.0	
		Z	4.23	70.93	17.11		80.0	
10503- AAC	LTE-TDD (SC-FDMA, 100% RB, 5 MHz, QPSK, UL Subframe=2,3,4,7,8,9)	Х	4.89	75.24	19.48	2.23	80.0	± 9.6 %
		Υ	5.52	77.21	20.39		80.0	
		Z	4.81	75.16	19.42		80.0	
10504- AAC	LTE-TDD (SC-FDMA, 100% RB, 5 MHz, 16-QAM, UL Subframe=2,3,4,7,8,9)	X	4.37	70.96	17.92	2.23	80.0	± 9.6 %
		Y	4.66	71.99	18.49		80.0	
		Z	4.31	70.92	17.85		80.0	
10505- AAC	LTE-TDD (SC-FDMA, 100% RB, 5 MHz, 64-QAM, UL Subframe=2,3,4,7,8,9)	Х	4.44	70.72	17.85	2.23	80.0	± 9.6 %
********		Υ	4.72	71.68	18.38		80.0	
		Z	4.39	70.68	17.78		80.0	
10506- AAC	LTE-TDD (SC-FDMA, 100% RB, 10 MHz, QPSK, UL Subframe=2,3,4,7,8,9)	Х	5.37	74.82	19.29	2.23	80.0	± 9.6 %
		Υ	5.93	76.44	20.05		80.0	
		Z	5.29	74.72	19.25		80.0	
10507- AAC	LTE-TDD (SC-FDMA, 100% RB, 10 MHz, 16-QAM, UL Subframe=2,3,4,7,8,9)	X	4.72	70.58	18.07	2.23	80.0	± 9.6 %
		Υ	4.98	71.44	18.54		80.0	

10508- AAC	LTE-TDD (SC-FDMA, 100% RB, 10 MHz, 64-QAM, UL Subframe=2,3,4,7,8,9)	X	4.78	70.23	17.97	2.23	80.0	± 9.6 %
		Υ	5.02	71.02	18.41		80.0	
		Z	4.72	70.18	17.93		80.0	
10509- AAC	LTE-TDD (SC-FDMA, 100% RB, 15 MHz, QPSK, UL Subframe=2,3,4,7,8,9)	Х	5.48	73.02	18.63	2.23	80.0	± 9.6 %
		Υ	5.87	74.15	19.19		80.0	
10=10		Z	5.41	72.94	18.60		80.0	
10510- AAC	LTE-TDD (SC-FDMA, 100% RB, 15 MHz, 16-QAM, UL Subframe=2,3,4,7,8,9)	X	5.18	70.13	17.99	2.23	80.0	± 9.6 %
		Υ	5.40	70.84	18.39		80.0	
		Z	5.12	70.07	17.96		80.0	
10511- AAC	LTE-TDD (SC-FDMA, 100% RB, 15 MHz, 64-QAM, UL Subframe=2,3,4,7,8,9)	X	5.21	69.83	17.92	2.23	80.0	± 9.6 %
		Υ	5.42	70.49	18.29		80.0	
		Ζ	5.15	69.78	17.89		80.0	
10512- AAC	LTE-TDD (SC-FDMA, 100% RB, 20 MHz, QPSK, UL Subframe=2,3,4,7,8,9)	X	5.85	74.74	19.13	2.23	80.0	± 9.6 %
		Υ	6.39	76.18	19.80		80.0	
10510	LTE TOD (OO EDMA 1000) DD 00	Z	5.76	74.62	19.09		80.0	
10513- AAC	LTE-TDD (SC-FDMA, 100% RB, 20 MHz, 16-QAM, UL Subframe=2,3,4,7,8,9)	X	5.10	70.52	18.13	2.23	80.0	± 9.6 %
		Y	5.34	71.31	18.56		80.0	
10511		Z	5.03	70.43	18.08		80.0	
10514- AAC	LTE-TDD (SC-FDMA, 100% RB, 20 MHz, 64-QAM, UL Subframe=2,3,4,7,8,9)	X	5.08	70.03	18.00	2.23	80.0	± 9.6 %
		Y	5.29	70.75	18.40		80.0	
<del> </del>		Ζ	5.02	69.96	17.96		80.0	
10515- AAA	IEEE 802.11b WiFi 2.4 GHz (DSSS, 2 Mbps, 99pc duty cycle)	X	0.93	62.43	13.89	0.00	150.0	± 9.6 %
		Y	0.97	63.29	14.71		150.0	
10516-	IEEE 000 445 WIEL 0 4 OUE (D000 E.E.	Z	0.92	62.37	13.81		150.0	
AAA	IEEE 802.11b WiFi 2.4 GHz (DSSS, 5.5 Mbps, 99pc duty cycle)	X	0.48	66.52	14.26	0.00	150.0	± 9.6 %
		Y	0.65 0.47	71.79 66.19	17.60 14.01		150.0	
10517- AAA	IEEE 802.11b WiFi 2.4 GHz (DSSS, 11 Mbps, 99pc duty cycle)	X	0.47	63.81	14.01	0.00	150.0 150.0	± 9.6 %
7001	impo, ocpo daty dydio)	Y	0.83	65.38	15.37		150.0	
		Z	0.75	63.68	13.95		150.0	
10518- AAB	IEEE 802.11a/h WiFi 5 GHz (OFDM, 9 Mbps, 99pc duty cycle)	X	4.56	66.61	16.07	0.00	150.0	± 9.6 %
		Υ	4.61	66.85	16.27		150.0	
		Z	4.53	66.60	16.05		150.0	
10519- AAB	IEEE 802.11a/h WiFi 5 GHz (OFDM, 12 Mbps, 99pc duty cycle)	X	4.76	66.88	16.21	0.00	150.0	± 9.6 %
		Y	4.82	67.13	16.41		150.0	
10500	IFFE 000 446/F WIFE F OUT (OFFICE 12)	Z	4.73	66.86	16.18	0.00	150.0	
10520- AAB	IEEE 802.11a/h WiFi 5 GHz (OFDM, 18 Mbps, 99pc duty cycle)	X	4.61	66.83	16.12	0.00	150.0	± 9.6 %
		Z	4.67	67.09 66.81	16.32 16.09		150.0 150.0	
10521- AAB	IEEE 802.11a/h WiFi 5 GHz (OFDM, 24 Mbps, 99pc duty cycle)	X	4.54	66.82	16.10	0.00	150.0	± 9.6 %
		Υ	4.60	67.09	16.31		150.0	
		Z	4.51	66.79	16.07		150.0	
10522- AAB	IEEE 802.11a/h WiFi 5 GHz (OFDM, 36 Mbps, 99pc duty cycle)	Х	4.60	66.88	16.17	0.00	150.0	± 9.6 %
		Υ	4.65	67.13	16.37		150.0	
		Z	4.56	66.87	16.15		150.0	

		,		,			<del>-</del>	,
10523- AAB	IEEE 802.11a/h WiFi 5 GHz (OFDM, 48 Mbps, 99pc duty cycle)	X	4.47	66.73	16.00	0.00	150.0	± 9.6 %
		Υ	4.52	66.99	16.21		150.0	
		Z	4.44	66.72	15.98		150.0	
10524- AAB	IEEE 802.11a/h WiFi 5 GHz (OFDM, 54 Mbps, 99pc duty cycle)	Х	4.55	66.81	16.14	0.00	150.0	± 9.6 %
		Y	4.60	67.07	16.35		150.0	
		Z	4.51	66.79	16.12		150.0	
10525-	IEEE 802.11ac WiFi (20MHz, MCS0,	X	4.52	65.83	15.72	0.00	150.0	± 9.6 %
AAB	99pc duty cycle)	Y	4.57	66.08	15.92	0.00	150.0	2 0.0 70
		Z	4.49	65.82	15.70		150.0	
10526-	IEEE 802.11ac WiFi (20MHz, MCS1,	X	4.70	66.21	15.70	0.00	150.0	± 9.6 %
AAB	99pc duty cycle)	Y				0.00		1 9.0 %
			4.76	66.48	16.07		150.0	
10527-	IEEE 000 44 co MIEI (20MI) - MCCO	Z	4.66	66.20	15.85	0.00	150.0	
AAB	IEEE 802.11ac WiFi (20MHz, MCS2, 99pc duty cycle)		4.61	66.17	15.81	0.00	150.0	± 9.6 %
		Υ	4.67	66.44	16.02		150.0	
		Z	4.58	66.15	15.78		150.0	
10528- AAB	IEEE 802.11ac WiFi (20MHz, MCS3, 99pc duty cycle)	Х	4.63	66.19	15.85	0.00	150.0	± 9.6 %
		Υ	4.69	66.46	16.05		150.0	
		Z	4.60	66.17	15.82		150.0	
10529- AAB	IEEE 802.11ac WiFi (20MHz, MCS4, 99pc duty cycle)	Х	4.63	66.19	15.85	0.00	150.0	± 9.6 %
		Y	4.69	66.46	16.05	*****	150.0	
		Z	4.60	66.17	15.82		150.0	
10531- AAB	IEEE 802.11ac WiFi (20MHz, MCS6, 99pc duty cycle)	X	4.63	66.31	15.86	0.00	150.0	± 9.6 %
		Y	4.69	66.59	16.07		150.0	
		Ż	4.59	66.28	15.83		150.0	
10532- AAB	IEEE 802.11ac WiFi (20MHz, MCS7, 99pc duty cycle)	X	4.48	66.15	15.79	0.00	150.0	± 9.6 %
7 3 12	ospo dally sycloy	Y	4.55	66.44	16.01		150.0	
		Ż	4.45	66.12	15.75		150.0	
10533- AAB	IEEE 802.11ac WiFi (20MHz, MCS8, 99pc duty cycle)	X	4.64	66.22	15.83	0.00	150.0	± 9.6 %
		Y	4.70	66.49	16.03		150.0	
		Ż	4.60	66.20	15.80		150.0	
10534-	IEEE 802.11ac WiFi (40MHz, MCS0,	X	5.17	66.38	15.95	0.00	150.0	+06%
AAB	99pc duty cycle)					0.00		± 9.6 %
		Y	5.22	66.61	16.12		150.0	
10505	IEEE 000 44 W/E: /40MU - N004	Z	5.14	66.36	15.93		150.0	
10535- AAB	IEEE 802.11ac WiFi (40MHz, MCS1, 99pc duty cycle)	Х	5.24	66.55	16.02	0.00	150.0	± 9.6 %
		Y	5.29	66.77	16.19		150.0	
10566	1555 000 44 1455	Z	5.21	66.54	16.01		150.0	
10536- AAB	IEEE 802.11ac WiFi (40MHz, MCS2, 99pc duty cycle)	X	5.11	66.49	15.97	0.00	150.0	± 9.6 %
		Υ	5.16	66.73	16.15		150.0	
		Z	5.07	66.46	15.95		150.0	
10537- AAB	IEEE 802.11ac WiFi (40MHz, MCS3, 99pc duty cycle)	Х	5.17	66.48	15.97	0.00	150.0	± 9.6 %
		Y	5.22	66.71	16.14		150.0	
		Z	5.14	66.45	15.95		150.0	
10538- AAB	IEEE 802.11ac WiFi (40MHz, MCS4, 99pc duty cycle)	Х	5.27	66.54	16.05	0.00	150.0	± 9.6 %
		Y	5.32	66.77	16.22		150.0	
		Z	5.23	66.49	16.02		150.0	
10540- AAB	IEEE 802.11ac WiFi (40MHz, MCS6, 99pc duty cycle)	X	5.19	66.52	16.05	0.00	150.0	± 9.6 %
		Y	5.24	66.75	16.22		150.0	
W-1.11		Z	5.16	66.50				
			J. 10	1 00.00	16.03	L	150.0	<u> </u>

10541- AAB	IEEE 802.11ac WiFi (40MHz, MCS7, 99pc duty cycle)	X	5.16	66.38	15.97	0.00	150.0	± 9.6 %
		Y	5.21	66.61	16.15		150.0	
		Z	5.13	66.35	15.95		150.0	
10542- AAB	IEEE 802.11ac WiFi (40MHz, MCS8, 99pc duty cycle)	Х	5.32	66.47	16.04	0.00	150.0	± 9.6 %
		Υ	5.37	66.69	16.20		150.0	
		Z	5.29	66.44	16.02		150.0	
10543- AAB	IEEE 802.11ac WiFi (40MHz, MCS9, 99pc duty cycle)	Х	5.41	66.52	16.08	0.00	150.0	± 9.6 %
		Y	5.45	66.73	16.24		150.0	
40544	1555 000 44 14054 (000 44 1405	Z	5.38	66.51	16.07		150.0	
10544- AAB	IEEE 802.11ac WiFi (80MHz, MCS0, 99pc duty cycle)	X	5.47	66.50	15.95	0.00	150.0	± 9.6 %
		Y	5.51	66.71	16.11		150.0	
10515	IEEE 000 44 WEE: (00MIL - MOO4	Z	5.45	66.47	15.93	2.00	150.0	
10545- AAB	IEEE 802.11ac WiFi (80MHz, MCS1, 99pc duty cycle)	X	5.69	66.97	16.13	0.00	150.0	± 9.6 %
		Y	5.73	67.17	16.28		150.0	
10546-	IEEE 900 44cc W/E: (004/11 - \$4000	Z	5.66	66.95	16.12		150.0	
AAB	IEEE 802.11ac WiFi (80MHz, MCS2, 99pc duty cycle)	X	5.56	66.76	16.04	0.00	150.0	± 9.6 %
		Y	5.60	66.98	16.21		150.0	
10547-	IEEE 902 44cc WEE! (90ML) MOOC	Z	5.52	66.71	16.02	0.00	150.0	
AAB	IEEE 802.11ac WiFi (80MHz, MCS3, 99pc duty cycle)	X	5.64	66.85	16.08	0.00	150.0	± 9.6 %
		Y	5.69	67.07	16.24		150.0	
10548- AAB	IEEE 802.11ac WiFi (80MHz, MCS4, 99pc duty cycle)	Z X	5.60 6.00	66.78 68.11	16.04 16.68	0.00	150.0 150.0	± 9.6 %
7/10	33pc duty cycle)	Y	6.04	68.30	16.83		150.0	
		$\frac{1}{Z}$	5.95	68.00	16.63		150.0	
10550- AAB	IEEE 802.11ac WiFi (80MHz, MCS6, 99pc duty cycle)	X	5.58	66.74	16.04	0.00	150.0	± 9.6 %
	cope and oyeley	Y	5.62	66.95	16.20		150.0	
		Ż	5.55	66.72	16.03		150.0	
10551- AAB	IEEE 802.11ac WiFi (80MHz, MCS7, 99pc duty cycle)	X	5.58	66.77	16.02	0.00	150.0	± 9.6 %
		Y	5.63	67.00	16.18		150.0	
		Z	5.55	66.74	16.00		150.0	
10552- AAB	IEEE 802.11ac WiFi (80MHz, MCS8, 99pc duty cycle)	X	5.49	66.55	15.92	0.00	150.0	± 9.6 %
		Y	5.53	66.77	16.08		150.0	
		Z	5.46	66.52	15.90		150.0	
10553- AAB	IEEE 802.11ac WiFi (80MHz, MCS9, 99pc duty cycle)	X	5.58	66.61	15.98	0.00	150.0	± 9.6 %
		Y	5.63	66.83	16.14		150.0	
105-:		Z	5.55	66.57	15.96		150.0	
10554- AAC	IEEE 802.11ac WiFi (160MHz, MCS0, 99pc duty cycle)	Х	5.88	66.89	16.06	0.00	150.0	± 9.6 %
	1-1-1076-000-0	Y	5.92	67.10	16.21		150.0	
105-5	1555 000 44	Z	5.86	66.86	16.04		150.0	
10555- AAC	IEEE 802.11ac WiFi (160MHz, MCS1, 99pc duty cycle)	Х	6.03	67.23	16.21	0.00	150.0	± 9.6 %
		Y	6.07	67.43	16.35		150.0	
10556-	IEEE 802.11ac WiFi (160MHz, MCS2,	Z X	6.00 6.04	67.20 67.26	16.19 16.21	0.00	150.0 150.0	± 9.6 %
AAC	99pc duty cycle)	+,,	6.00	67.46	16.26		150.0	
		Y Z	6.08	67.46	16.36		150.0	
10557-	IEEE 802.11ac WiFi (160MHz, MCS3,	X	6.02 6.01	67.23 67.18	16.20 16.19	0.00	150.0 150.0	± 9.6 %
AAC	99pc duty cycle)	Y	6.00	67.00	10.05		150.0	
		Z	6.06	67.39	16.35		150.0	
		4	5.98	67.14	16.17	<u> </u>	150.0	

10558- AAC	IEEE 802.11ac WiFi (160MHz, MCS4, 99pc duty cycle)	X	6.07	67.37	16.30	0.00	150.0	± 9.6 %
		Y	6.12	67.58	16.46		150.0	
		Z	6.04	67.31	16.27		150.0	
10560- AAC	IEEE 802.11ac WiFi (160MHz, MCS6, 99pc duty cycle)	X	6.06	67.18	16.25	0.00	150.0	± 9.6 %
		Y	6.10	67.40	16.41		150.0	
		Z	6.03	67.14	16.23		150.0	
10561-	IEEE 802.11ac WiFi (160MHz, MCS7,	$\frac{1}{x}$	5.98	67.16	16.28	0.00	150.0	± 9.6 %
AAC	99pc duty cycle)	Y	6.02	67.38	16.43	0.00	150.0	2 0.0 70
		Z	5.95	67.13	16.26		150.0	
10562-	IEEE 802.11ac WiFi (160MHz, MCS8,	$\frac{2}{X}$	6.14	67.65	16.52	0.00	150.0	1000
AAC	99pc duty cycle)					0.00		± 9.6 %
		Y	6.18	67.88	16.69		150.0	
40500	IEEE 000 44 MEE (400 ML 1400 C	Z	6.10	67.57	16.48		150.0	
10563- AAC	IEEE 802.11ac WiFi (160MHz, MCS9, 99pc duty cycle)	Х	6.53	68.40	16.85	0.00	150.0	± 9.6 %
		Y	6.57	68.59	17.00		150.0	
		Z	6.44	68.19	16.75		150.0	
10564- AAA	IEEE 802.11g WiFi 2.4 GHz (DSSS-OFDM, 9 Mbps, 99pc duty cycle)	Х	4.91	66.77	16.29	0.46	150.0	± 9.6 %
		Y	4.96	67.01	16.49		150.0	
		Z	4.88	66.76	16.26		150.0	
10565- AAA	IEEE 802.11g WiFi 2.4 GHz (DSSS- OFDM, 12 Mbps, 99pc duty cycle)	Х	5.15	67.23	16.61	0.46	150.0	± 9.6 %
		Y	5.20	67.46	16.79		150.0	
		Z	5.11	67.20	16.58		150.0	
10566-	IEEE 802.11g WiFi 2.4 GHz (DSSS-	X	4.98	67.08	16.43	0.46	150.0	± 9.6 %
AAA	OFDM, 18 Mbps, 99pc duty cycle)					0.40		± 9.0 %
		Y	5.04	67.33	16.62		150.0	
40507	IEEE 000 44 MEE 0 4 OU (DOOD	Z	4.94	67.05	16.40		150.0	
10567- AAA	IEEE 802.11g WiFi 2.4 GHz (DSSS- OFDM, 24 Mbps, 99pc duty cycle)	X	5.00	67.42	16.74	0.46	150.0	± 9.6 %
		Υ	5.05	67.64	16.92		150.0	
		Z	4.96	67.39	16.72		150.0	
10568- AAA	IEEE 802.11g WiFi 2.4 GHz (DSSS- OFDM, 36 Mbps, 99pc duty cycle)	X	4.90	66.88	16.22	0.46	150.0	± 9.6 %
		Y	4.96	67.15	16.44		150.0	
		Z	4.87	66.87	16.19		150.0	
10569- AAA	IEEE 802.11g WiFi 2.4 GHz (DSSS- OFDM, 48 Mbps, 99pc duty cycle)	X	4.95	67.46	16.77	0.46	150.0	± 9.6 %
		Y	5.00	67.68	16.94		150.0	
		Z	4.91	67.46	16.76		150.0	
10570- AAA	IEEE 802.11g WiFi 2.4 GHz (DSSS- OFDM, 54 Mbps, 99pc duty cycle)	X	4.99	67.34	16.73	0.46	150.0	± 9.6 %
	= =, t :po; copo daty cyclo)	Y	5.04	67.57	16.91		150.0	
		Ż	4.95	67.33	16.71		150.0	
10571- AAA	IEEE 802.11b WiFi 2.4 GHz (DSSS, 1 Mbps, 90pc duty cycle)	X	1.25	64.93	15.40	0.46	130.0	± 9.6 %
	pri stes add ojoloj	Y	1.32	65.99	16.25		130.0	
		Z	1.24	64.84				
10572-	IEEE 802.11b WiFi 2.4 GHz (DSSS, 2	$\frac{2}{X}$			15.31	0.10	130.0	. 0 0 0/
AAA	Mbps, 90pc duty cycle)		1.27	65.48	15.72	0.46	130.0	± 9.6 %
		Y	1.35	66.62	16.60		130.0	
10572		Z	1.26	65.38	15.63		130.0	
10573- AAA	IEEE 802.11b WiFi 2.4 GHz (DSSS, 5.5 Mbps, 90pc duty cycle)	X	2.10	81.92	20.57	0.46	130.0	± 9.6 %
		Υ	6.18	99.59	26.88		130.0	
		Z	1.98	81.02	20.18		130.0	
40574						0.46	130.0	1000
10574- AAA	IEEE 802.11b WiFi 2.4 GHz (DSSS, 11 Mbps, 90pc duty cycle)	X	1.40	70.72	18.14	0.46	130.0	± 9.6 %
		X	1.40	70.72	19.61	0.46	130.0	± 9.6 %

10575-	IEEE 802.11g WiFi 2.4 GHz (DSSS-	X	4.72	66.64	16.39	0.46	130.0	± 9.6 %
AAA	OFDM, 6 Mbps, 90pc duty cycle)		1.,,	00.04	10.00	0.40	100.0	2 3.0 %
		Υ	4.77	66.88	16.58		130.0	
10570	1555 000 44 MISTO 4 001 15 000	Z	4.69	66.63	16.36		130.0	
10576- AAA	IEEE 802.11g WiFi 2.4 GHz (DSSS- OFDM, 9 Mbps, 90pc duty cycle)	Х	4.74	66.78	16.44	0.46	130.0	± 9.6 %
		Y	4.79	67.02	16.63		130.0	
40577		Z	4.71	66.78	16.41		130.0	
10577- AAA	IEEE 802.11g WiFi 2.4 GHz (DSSS- OFDM, 12 Mbps, 90pc duty cycle)	X	4.96	67.10	16.62	0.46	130.0	± 9.6 %
		Y Z	5.01 4.92	67.33 67.08	16.80		130.0	
10578- AAA	IEEE 802.11g WiFi 2.4 GHz (DSSS- OFDM, 18 Mbps, 90pc duty cycle)	X	4.85	67.23	16.59 16.70	0.46	130.0 130.0	± 9.6 %
	The state of the s	Y	4.90	67.46	16.88		130.0	
		Z	4.81	67.21	16.67		130.0	
10579- AAA	IEEE 802.11g WiFi 2.4 GHz (DSSS- OFDM, 24 Mbps, 90pc duty cycle)	Х	4.63	66.62	16.07	0.46	130.0	± 9.6 %
		Y	4.70	66.91	16.30		130.0	
		Z	4.60	66.59	16.04		130.0	
10580- AAA	IEEE 802.11g WiFi 2.4 GHz (DSSS- OFDM, 36 Mbps, 90pc duty cycle)	X	4.68	66.64	16.09	0.46	130.0	± 9.6 %
		Y	4.74	66.93	16.33		130.0	
10501		Z	4.64	66.62	16.06		130.0	
10581- AAA	IEEE 802.11g WiFi 2.4 GHz (DSSS- OFDM, 48 Mbps, 90pc duty cycle)	Х	4.75	67.28	16.64	0.46	130.0	± 9.6 %
		Y	4.81	67.52	16.83		130.0	
10582-	IEEE 802.11g WiFi 2.4 GHz (DSSS-	Z	4.71	67.26	16.61	0.40	130.0	1000
AAA	OFDM, 54 Mbps, 90pc duty cycle)		4.59	66.41	15.89	0.46	130.0	± 9.6 %
***************************************		Y	4.65	66.72	16.14		130.0	
10583-	IEEE 802.11a/h WiFi 5 GHz (OFDM, 6	Z	4.55 4.72	66.37 66.64	15.85 16.39	0.46	130.0 130.0	± 9.6 %
AAB	Mbps, 90pc duty cycle)	<u> </u>				51,10		2 010 70
		Y	4.77	66.88	16.58		130.0	
10501	IEEE 000 44- /- MIEE E OU- (OEDM O	Z	4.69	66.63	16.36	0.40	130.0	
10584- AAB	IEEE 802.11a/h WiFi 5 GHz (OFDM, 9 Mbps, 90pc duty cycle)	X	4.74	66.78	16.44	0.46	130.0	± 9.6 %
		Y	4.79	67.02	16.63		130.0	
10585-	IEEE 802.11a/h WiFi 5 GHz (OFDM, 12	Z	4.71	66.78	16.41	0.40	130.0	1000
AAB	Mbps, 90pc duty cycle)	X	4.96	67.10	16.62	0.46	130.0	± 9.6 %
		Y	5.01	67.33	16.80		130.0	
10586- AAB	IEEE 802.11a/h WiFi 5 GHz (OFDM, 18 Mbps, 90pc duty cycle)	X	4.92 4.85	67.08 67.23	16.59 16.70	0.46	130.0 130.0	± 9.6 %
, , , , ,	spe, cope daily office/	Y	4.90	67.46	16.88		130.0	
		Z	4.81	67.21	16.67		130.0	
10587- AAB	IEEE 802.11a/h WiFi 5 GHz (OFDM, 24 Mbps, 90pc duty cycle)	Х	4.63	66.62	16.07	0.46	130.0	± 9.6 %
		Υ	4.70	66.91	16.30		130.0	
		Z	4.60	66.59	16.04		130.0	
10588- AAB	IEEE 802.11a/h WiFi 5 GHz (OFDM, 36 Mbps, 90pc duty cycle)	Х	4.68	66.64	16.09	0.46	130.0	± 9.6 %
		Y	4.74	66.93	16.33		130.0	
10500	IEEE 000 44-1/2 MIEE 5 OU 10EBY 10	Z	4.64	66.62	16.06	0.10	130.0	
10589- AAB	IEEE 802.11a/h WiFi 5 GHz (OFDM, 48 Mbps, 90pc duty cycle)	X	4.75	67.28	16.64	0.46	130.0	± 9.6 %
		Y	4.81	67.52	16.83		130.0	
10590-	IEEE 902 44 o/b W/F: 5 O! 1- (OED& 54	Z	4.71	67.26	16.61	0.40	130.0	1000
10590- AAB	IEEE 802.11a/h WiFi 5 GHz (OFDM, 54 Mbps, 90pc duty cycle)	X	4.59	66.41	15.89	0.46	130.0	± 9.6 %
-		Y	4.65	66.72	16.14		130.0	
		Z	4.55	66.37	15.85	<u></u>	130.0	

10591-	IEEE 802.11n (HT Mixed, 20MHz,	Х	4.87	66.69	16.48	0.46	130.0	± 9.6 %
AAB	MCS0, 90pc duty cycle)	Υ	4.92	60.00	40.07		100.0	<u> </u>
				66.92	16.67		130.0	
10592-	IEEE 802.11n (HT Mixed, 20MHz,	Z	4.84 5.03	66.69	16.46	0.40	130.0	1000
AAB	MCS1, 90pc duty cycle)			67.03	16.61	0.46	130.0	± 9.6 %
		<u> Y</u>	5.08	67.26	16.79		130.0	
40500	1555 000 44 (UT14) 1 000 W	Z	5.00	67.02	16.59		130.0	
10593- AAB	IEEE 802.11n (HT Mixed, 20MHz, MCS2, 90pc duty cycle)	Х	4.96	66.97	16.51	0.46	130.0	± 9.6 %
		Y	5.01	67.21	16.70		130.0	
40504	JEEE 000 44 (UEAN) 1 001414	Z	4.92	66.95	16.48		130.0	
10594- AAB	IEEE 802.11n (HT Mixed, 20MHz, MCS3, 90pc duty cycle)	X	5.01	67.11	16.65	0.46	130.0	± 9.6 %
		Y	5.06	67.34	16.83		130.0	
40505	1555 000 44 (UT1)	Z	4.97	67.10	16.62		130.0	
10595- AAB	IEEE 802.11n (HT Mixed, 20MHz, MCS4, 90pc duty cycle)	X	4.98	67.08	16.55	0.46	130.0	± 9.6 %
		Υ	5.04	67.32	16.74		130.0	
10555		Z	4.94	67.06	16.53		130.0	
10596- AAB	IEEE 802.11n (HT Mixed, 20MHz, MCS5, 90pc duty cycle)	X	4.92	67.08	16.55	0.46	130.0	± 9.6 %
		Y	4.98	67.33	16.75		130.0	
		Z	4.88	67.06	16.53		130.0	
10597- AAB	IEEE 802.11n (HT Mixed, 20MHz, MCS6, 90pc duty cycle)	X	4.87	67.00	16.45	0.46	130.0	± 9.6 %
		Y	4.93	67.26	16.65		130.0	
		Z	4.83	66.97	16.42		130.0	
10598- AAB	IEEE 802.11n (HT Mixed, 20MHz, MCS7, 90pc duty cycle)	X	4.85	67.21	16.69	0.46	130.0	± 9.6 %
		Y	4.90	67.45	16.87		130.0	
		Z	4.81	67.18	16.66		130.0	
10599- AAB	IEEE 802.11n (HT Mixed, 40MHz, MCS0, 90pc duty cycle)	X	5.55	67.30	16.72	0.46	130.0	± 9.6 %
		Y	5.59	67.50	16.88		130.0	
		Z	5.52	67.28	16.71		130.0	
10600- AAB	IEEE 802.11n (HT Mixed, 40MHz, MCS1, 90pc duty cycle)	X	5.76	67.97	17.04	0.46	130.0	± 9.6 %
		Υ	5.80	68.15	17.19		130.0	
		Z	5.71	67.90	16.99		130.0	
10601- AAB	IEEE 802.11n (HT Mixed, 40MHz, MCS2, 90pc duty cycle)	Х	5.61	67.58	16.85	0.46	130.0	± 9.6 %
		Υ	5.65	67.77	17.00		130.0	
		Z	5.57	67.54	16.83		130.0	
10602- AAB	IEEE 802.11n (HT Mixed, 40MHz, MCS3, 90pc duty cycle)	X	5.69	67.58	16.77	0.46	130.0	± 9.6 %
		Υ	5.73	67.78	16.94		130.0	
		Z	5.66	67.57	16.76		130.0	
10603- AAB	IEEE 802.11n (HT Mixed, 40MHz, MCS4, 90pc duty cycle)	X	5.77	67.85	17.03	0.46	130.0	± 9.6 %
		Y	5.81	68.03	17.18		130.0	
		Z	5.73	67.82	17.01		130.0	
10604- AAB	IEEE 802.11n (HT Mixed, 40MHz, MCS5, 90pc duty cycle)	Х	5.55	67.27	16.73	0.46	130.0	± 9.6 %
		Y	5.60	67.47	16.89		130.0	
		Z	5.52	67.24	16.71		130.0	
10605- AAB	IEEE 802.11n (HT Mixed, 40MHz, MCS6, 90pc duty cycle)	X	5.69	67.68	16.94	0.46	130.0	± 9.6 %
		Y	5.73	67.87	17.10		130.0	
		Z	5.66	67.69	16.94		130.0	
10606- AAB	IEEE 802.11n (HT Mixed, 40MHz, MCS7, 90pc duty cycle)	X	5.43	67.03	16.48	0.46	130.0	± 9.6 %
	,,,,,	Υ'	5.48	67.26	16.66		130.0	
		1 1 1	().40	0//n	]hhh		1 7.3(1)	

10607- AAB	IEEE 802.11ac WiFi (20MHz, MCS0, 90pc duty cycle)	X	4.70	65.95	16.07	0.46	130.0	± 9.6 %
		Y	4.75	66.19	16.26		130.0	
		Z	4.67	65.95	16.05		130.0	
10608- AAB	IEEE 802.11ac WiFi (20MHz, MCS1, 90pc duty cycle)	X	4.89	66.37	16.24	0.46	130.0	± 9.6 %
		Y	4.95	66.62	16.43		130.0	
		Z	4.86	66.36	16.22		130.0	
10609- AAB	IEEE 802.11ac WiFi (20MHz, MCS2, 90pc duty cycle)	Х	4.78	66.23	16.09	0.46	130.0	± 9.6 %
		_   Y	4.84	66.50	16.29		130.0	
		Z	4.75	66.21	16.06		130.0	
10610- AAB	IEEE 802.11ac WiFi (20MHz, MCS3, 90pc duty cycle)	X	4.83	66.38	16.24	0.46	130.0	± 9.6 %
		Y	4.89	66.63	16.43		130.0	
40044		Z	4.80	66.36	16.22		130.0	
10611- AAB	IEEE 802.11ac WiFi (20MHz, MCS4, 90pc duty cycle)	×	4.75	66.21	16.10	0.46	130.0	± 9.6 %
		Y	4.81	66.47	16.30		130.0	
10615		Z	4.72	66.18	16.07		130.0	
10612- AAB	IEEE 802.11ac WiFi (20MHz, MCS5, 90pc duty cycle)	X	4.77	66.37	16.14	0.46	130.0	± 9.6 %
		Y	4.83	66.65	16.36		130.0	
10010		Z	4.73	66.35	16.12		130.0	
10613- AAB	IEEE 802.11ac WiFi (20MHz, MCS6, 90pc duty cycle)	X	4.78	66.28	16.05	0.46	130.0	± 9.6 %
		Υ	4.84	66.57	16.26		130.0	
		Z	4.74	66.25	16.02		130.0	
10614- AAB	IEEE 802.11ac WiFi (20MHz, MCS7, 90pc duty cycle)	X	4.71	66.42	16.24	0.46	130.0	± 9.6 %
		Y	4.77	66.68	16.44		130.0	
		Z	4.67	66.39	16.22		130.0	
10615- AAB	IEEE 802.11ac WiFi (20MHz, MCS8, 90pc duty cycle)	X	4.76	66.06	15.90	0.46	130.0	± 9.6 %
		Y	4.82	66.34	16.11		130.0	
		Z	4.72	66.04	15.87		130.0	
10616- AAB	IEEE 802.11ac WiFi (40MHz, MCS0, 90pc duty cycle)	Х	5.36	66.52	16.31	0.46	130.0	± 9.6 %
		Υ	5.40	66.73	16.47		130.0	
		Z	5.33	66.49	16.29		130.0	
10617- AAB	IEEE 802.11ac WiFi (40MHz, MCS1, 90pc duty cycle)	X	5.42	66.67	16.35	0.46	130.0	± 9.6 %
		Υ	5.47	66.87	16.51		130.0	
		Z	5.40	66.69	16.36		130.0	
10618- AAB	IEEE 802.11ac WiFi (40MHz, MCS2, 90pc duty cycle)	X	5.31	66.69	16.37	0.46	130.0	± 9.6 %
		Y	5.36	66.91	16.54		130.0	
		Z	5.28	66.66	16.36		130.0	
10619- AAB	IEEE 802.11ac WiFi (40MHz, MCS3, 90pc duty cycle)	X	5.34	66.55	16.24	0.46	130.0	± 9.6 %
		Y	5.39	66.77	16.41		130.0	
		Z	5.31	66.53	16.23		130.0	
10620- AAB	IEEE 802.11ac WiFi (40MHz, MCS4, 90pc duty cycle)	X	5.44	66.61	16.33	0.46	130.0	± 9.6 %
		Y	5.49	66.85	16.50		130.0	
10621-	IEEE 802.11ac WiFi (40MHz, MCS5,	Z X	5.40 5.41	66.57 66.65	16.30 16.46	0.46	130.0 130.0	± 9.6 %
AAB	90pc duty cycle)	!	F 40	00.07	40.01		100 -	
		Y	5.46	66.85	16.61		130.0	
10000		Z	5.38	66.63	16.44		130.0	
10622- AAB	IEEE 802.11ac WiFi (40MHz, MCS6, 90pc duty cycle)	X	5.43	66.83	16.54	0.46	130.0	± 9.6 %
	1777	Y	5.47	67.03	16.69		130.0	
		Z	5.41	66.83	16.53		130.0	1

ES3DV3- SN:3213

February 13, 2018

10623- AAB	IEEE 802.11ac WiFi (40MHz, MCS7, 90pc duty cycle)	X	5.31	66.37	16.20	0.46	130.0	± 9.6 %
		Y	5.36	66.60	16.37		130.0	
		Z	5.28	66.35	16.18		130.0	
10624- AAB	IEEE 802.11ac WiFi (40MHz, MCS8, 90pc duty cycle)	X	5.51	66.60	16.37	0.46	130.0	± 9.6 %
		Υ	5.55	66.80	16.53		130.0	
*******		Z	5.48	66.57	16.35		130.0	
10625- AAB	IEEE 802.11ac WiFi (40MHz, MCS9, 90pc duty cycle)	X	5.96	67.84	17.04	0.46	130.0	± 9.6 %
		Y	6.00	68.03	17.20		130.0	
		Z	5.91	67.77	17.00		130.0	
10626- AAB	IEEE 802.11ac WiFi (80MHz, MCS0, 90pc duty cycle)	X	5.63	66.56	16.25	0.46	130.0	± 9.6 %
		Y	5.67	66.76	16.40		130.0	
		Z	5.61	66.54	16.24		130.0	
10627- AAB	IEEE 802.11ac WiFi (80MHz, MCS1, 90pc duty cycle)	X	5.91	67.22	16.54	0.46	130.0	± 9.6 %
		Y	5.95	67.40	16.68		130.0	
10000		Z	5.89	67.20	16.54		130.0	
10628- AAB	IEEE 802.11ac WiFi (80MHz, MCS2, 90pc duty cycle)	X	5.69	66.73	16.24	0.46	130.0	± 9.6 %
		Y	5.74	66.95	16.40		130.0	
10000		Z	5.67	66.70	16.22		130.0	
10629- AAB	IEEE 802.11ac WiFi (80MHz, MCS3, 90pc duty cycle)	X	5.78	66.80	16.27	0.46	130.0	± 9.6 %
		Y	5.82	67.01	16.42		130.0	
		Z	5.76	66.81	16.27		130.0	
10630- AAB	IEEE 802.11ac WiFi (80MHz, MCS4, 90pc duty cycle)	X	6.42	68.87	17.30	0.46	130.0	± 9.6 %
		Υ	6.45	69.07	17.46		130.0	
		Z	6.35	68.76	17.24		130.0	
10631- AAB	IEEE 802.11ac WiFi (80MHz, MCS5, 90pc duty cycle)	X	6.17	68.24	17.17	0.46	130.0	± 9.6 %
		Y	6.22	68.45	17.31		130.0	
	-	Z	6.11	68.14	17.12		130.0	
10632- AAB	IEEE 802.11ac WiFi (80MHz, MCS6, 90pc duty cycle)	X	5.86	67.20	16.67	0.46	130.0	± 9.6 %
		Y	5.89	67.37	16.79		130.0	
		Z	5.84	67.20	16.66		130.0	
10633- AAB	IEEE 802.11ac WiFi (80MHz, MCS7, 90pc duty cycle)	X	5.75	66.86	16.33	0.46	130.0	± 9.6 %
		Υ	5.80	67.09	16.49		130.0	
		Z	5.72	66.81	16.30		130.0	
10634- AAB	IEEE 802.11ac WiFi (80MHz, MCS8, 90pc duty cycle)	X	5.73	66.86	16.39	0.46	130.0	± 9.6 %
		Y	5.78	67.07	16.54		130.0	
		Z	5.70	66.82	16.36		130.0	
10635- AAB	IEEE 802.11ac WiFi (80MHz, MCS9, 90pc duty cycle)	X	5.63	66.29	15.85	0.46	130.0	± 9.6 %
		Y	5.69	66.55	16.05		130.0	
		Z	5.60	66.24	15.82		130.0	
10636- AAC	IEEE 802.11ac WiFi (160MHz, MCS0, 90pc duty cycle)	Х	6.06	66.98	16.37	0.46	130.0	± 9.6 %
		Y	6.09	67.16	16.51		130.0	
1000=		Z	6.04	66.95	16.36		130.0	
10637- AAC	IEEE 802.11ac WiFi (160MHz, MCS1, 90pc duty cycle)	X	6.23	67.40	16.57	0.46	130.0	± 9.6 %
***		Y	6.27	67.58	16.70		130.0	
		Z	6.21	67.38	16.55		130.0	
10638- AAC	IEEE 802.11ac WiFi (160MHz, MCS2, 90pc duty cycle)	X	6.23	67.37	16.53	0.46	130.0	± 9.6 %
		Y	6.27	67.56	16.67		130.0	
		Z	6.21	67.35	16.52		130.0	<b>———</b>

10639- AAC	IEEE 802.11ac WiFi (160MHz, MCS3, 90pc duty cycle)	X	6.21	67.31	16.55	0.46	130.0	± 9.6 %
		Υ	6.25	67.51	16.69	<b>1</b>	130.0	
		Z	6.18	67.27	16.52		130.0	
10640- AAC	IEEE 802.11ac WiFi (160MHz, MCS4, 90pc duty cycle)	Х	6.23	67.39	16.53	0.46	130.0	± 9.6 %
		Y	6.28	67.61	16.69		130.0	
		Z	6.20	67.33	16.50		130.0	
10641- AAC	IEEE 802.11ac WiFi (160MHz, MCS5, 90pc duty cycle)	X	6.24	67.19	16.45	0.46	130.0	± 9.6 %
		Y	6.28	67.39	16.60		130.0	
10642-	IEEE 000 44 Wiei (400MH - M000	Z	6.22	67.18	16.44		130.0	
AAC	IEEE 802.11ac WiFi (160MHz, MCS6, 90pc duty cycle)	X	6.29	67.45	16.73	0.46	130.0	± 9.6 %
		Y	6.33	67.63	16.87		130.0	
10643-		Z	6.26	67.41	16.72		130.0	
AAC	IEEE 802.11ac WiFi (160MHz, MCS7, 90pc duty cycle)	X	6.13	67.18	16.51	0.46	130.0	± 9.6 %
		Y	6.18	67.38	16.66		130.0	
10644	IEEE 000 44a - WEE (400) *** - 100	Z	6.11	67.15	16.49		130.0	
10644- AAC	IEEE 802.11ac WiFi (160MHz, MCS8, 90pc duty cycle)	X	6.35	67.83	16.86	0.46	130.0	± 9.6 %
		Υ	6.40	68.06	17.03		130.0	
40045	IEEE 000 44 - WEE (400 HI - 1400 O	Z	6.30	67.74	16.80		130.0	
10645- AAC	IEEE 802.11ac WiFi (160MHz, MCS9, 90pc duty cycle)	Х	6.89	68.98	17.38	0.46	130.0	± 9.6 %
		Y	6.90	69.10	17.50		130.0	
10646-	LTE TOD (OO FOM) 4 DD 5 MIL	Z	6.83	68.87	17.33		130.0	
AAD	LTE-TDD (SC-FDMA, 1 RB, 5 MHz, QPSK, UL Subframe=2,7)	Х	48.50	125.76	41.37	9.30	60.0	± 9.6 %
		Υ	90.47	140.91	45.72		60.0	
10017		Z	50.32	127.46	41.96	:	60.0	
10647- AAC	LTE-TDD (SC-FDMA, 1 RB, 20 MHz, QPSK, UL Subframe=2,7)	X	48.77	126.82	41.82	9.30	60.0	± 9.6 %
		Υ	98.14	143.92	46.67		60.0	
		Z	49.92	128.24	42.34		60.0	
10648- AAA	CDMA2000 (1x Advanced)	Х	0.66	62.51	9.96	0.00	150.0	± 9.6 %
		Υ	0.73	63.91	11.18		150.0	
		Z	0.63	62.25	9.61		150.0	
10652- AAB	LTE-TDD (OFDMA, 5 MHz, E-TM 3.1, Clipping 44%)	X	4.17	68.03	16.99	2.23	80.0	± 9.6 %
		Y	4.34	68.67	17.39		80.0	
		Z	4.13	68.01	16.93		80.0	
10653- AAB	LTE-TDD (OFDMA, 10 MHz, E-TM 3.1, Clipping 44%)	X	4.68	67.42	17.15	2.23	80.0	± 9.6 %
	***************************************	Υ	4.82	67.93	17.48		80.0	
100=1		Z	4.65	67.40	17.11		80.0	
10654- AAB	LTE-TDD (OFDMA, 15 MHz, E-TM 3.1, Clipping 44%)	Х	4.64	67.10	17.16	2.23	80.0	± 9.6 %
		Y	4.76	67.59	17.48		80.0	
100==	LITE TOD (OFFICE OFFICE	Z	4.61	67.07	17.13		80.0	
10655- AAB	LTE-TDD (OFDMA, 20 MHz, E-TM 3.1, Clipping 44%)	X	4.70	67.12	17.21	2.23	80.0	± 9.6 %
		Y	4.82	67.61	17.53		80.0	
40050	D I - W - (000)	Z	4.67	67.08	17.17		80.0	
10658- AAA	Pulse Waveform (200Hz, 10%)	Х	17.27	91.20	23.98	10.00	50.0	± 9.6 %
		Υ	16.02	90.22	23.99		50.0	
100=0		Z	18.59	92.23	24.12		50.0	
10659- AAA	Pulse Waveform (200Hz, 20%)	X	100.00	114.98	28.67	6.99	60.0	± 9.6 %
		Υ	100.00	116.21	29.42		60.0	
		Z	100.00	114.43	28.33			

10660- AAA	Pulse Waveform (200Hz, 40%)	X	100.00	112.03	25.82	3.98	80.0	± 9.6 %
		Y	100.00	113.99	26.86		80.0	
		Z	100.00	111.43	25.48		80.0	
10661- AAA	Pulse Waveform (200Hz, 60%)	Х	100.00	111.06	24.05	2.22	100.0	± 9.6 %
		Y	100.00	114.62	25.75		100.0	
		Z	100.00	110.31	23.67		100.0	
10662- AAA	Pulse Waveform (200Hz, 80%)	Х	100.00	108.64	21.32	0.97	120.0	± 9.6 %
		Υ	100.00	117.33	25.06		120.0	
		Z	100.00	107.31	20.72		120.0	

^E Uncertainty is determined using the max. deviation from linear response applying rectangular distribution and is expressed for the square of the field value.

## Calibration Laboratory of Schmid & Partner Engineering AG Zeughausstrasse 43, 8004 Zurich, Switzerland





S Schweizerischer Kalibrierdienst
C Service suisse d'étalonnage
Servizio svizzero di taratura
Swiss Calibration Service

Accreditation No.: SCS 0108

Accredited by the Swiss Accreditation Service (SAS)

The Swiss Accreditation Service is one of the signatories to the EA Multilateral Agreement for the recognition of calibration certificates

Client

**PC Test** 

Certificate No: ES3-3287_Oct18

# **CALIBRATION CERTIFICATE**

Object

ES3DV3 - SN:3287

Calibration procedure(s)

QA CAL-01.v9, QA CAL-23.v5, QA CAL-25.v6 Calibration procedure for dosimetric E-field probes BNV 10-30-201

Calibration date:

October 22, 2018

This calibration certificate documents the traceability to national standards, which realize the physical units of measurements (SI).

The measurements and the uncertainties with confidence probability are given on the following pages and are part of the certificate.

All calibrations have been conducted in the closed laboratory facility: environment temperature (22 ± 3)°C and humidity < 70%.

Calibration Equipment used (M&TE critical for calibration)

Primary Standards	ID	Cal Date (Certificate No.)	Scheduled Calibration
Power meter NRP	SN: 104778	04-Apr-18 (No. 217-02672/02673)	Apr-19
Power sensor NRP-Z91	SN: 103244	04-Apr-18 (No. 217-02672)	Apr-19
Power sensor NRP-Z91	SN: 103245	04-Apr-18 (No. 217-02673)	Apr-19
Reference 20 dB Attenuator	SN: S5277 (20x)	04-Apr-18 (No. 217-02682)	Apr-19
Reference Probe ES3DV2	SN: 3013	30-Dec-17 (No. ES3-3013_Dec17)	Dec-18
DAE4	SN: 660	21-Dec-17 (No. DAE4-660_Dec17)	Dec-18
Secondary Standards	ID	Check Date (in house)	Scheduled Check
Power meter E4419B	SN: GB41293874	06-Apr-16 (in house check Jun-18)	In house check: Jun-20
Power sensor E4412A	SN: MY41498087	06-Apr-16 (in house check Jun-18)	In house check: Jun-20
Power sensor E4412A	SN: 000110210	06-Apr-16 (in house check Jun-18)	In house check: Jun-20
RF generator HP 8648C	SN: US3642U01700	04-Aug-99 (in house check Jun-18)	In house check: Jun-20
Network Analyzer E8358A	SN: US41080477	31-Mar-14 (in house check Oct-18)	In house check: Oct-19

Calibrated by:

Claudio Leubler

Laboratory Technician

Approved by:

Katja Pokovic

Technical Manager

Issued: October 23, 2018

This calibration certificate shall not be reproduced except in full without written approval of the laboratory.

## **Calibration Laboratory of**

Schmid & Partner
Engineering AG
Zeughausstrasse 43, 8004 Zurich, Switzerland





S Schweizerischer Kalibrierdienst
C Service suisse d'étalonnage
Servizio svizzero di taratura
Swiss Calibration Service

Accreditation No.: SCS 0108

Accredited by the Swiss Accreditation Service (SAS)

The Swiss Accreditation Service is one of the signatories to the EA Multilateral Agreement for the recognition of calibration certificates

Glossary:

TSL NORMx,y,z tissue simulating liquid sensitivity in free space

ConvF DCP sensitivity in TSL / NORMx,y,z diode compression point

CF

crest factor (1/duty_cycle) of the RF signal modulation dependent linearization parameters

A, B, C, D Polarization φ

φ rotation around probe axis

Polarization 9

3 rotation around an axis that is in the plane normal to probe axis (at measurement center),

i.e., 9 = 0 is normal to probe axis

Connector Angle

information used in DASY system to align probe sensor X to the robot coordinate system

#### Calibration is Performed According to the Following Standards:

- a) IEEE Std 1528-2013, "IEEE Recommended Practice for Determining the Peak Spatial-Averaged Specific Absorption Rate (SAR) in the Human Head from Wireless Communications Devices: Measurement Techniques", June 2013
- b) IEC 62209-1, ", "Measurement procedure for the assessment of Specific Absorption Rate (SAR) from handheld and body-mounted devices used next to the ear (frequency range of 300 MHz to 6 GHz)", July 2016
- c) IEC 62209-2, "Procedure to determine the Specific Absorption Rate (SAR) for wireless communication devices used in close proximity to the human body (frequency range of 30 MHz to 6 GHz)", March 2010
- d) KDB 865664, "SAR Measurement Requirements for 100 MHz to 6 GHz"

#### Methods Applied and Interpretation of Parameters:

- NORMx,y,z: Assessed for E-field polarization θ = 0 (f ≤ 900 MHz in TEM-cell; f > 1800 MHz: R22 waveguide). NORMx,y,z are only intermediate values, i.e., the uncertainties of NORMx,y,z does not affect the E²-field uncertainty inside TSL (see below ConvF).
- NORM(f)x,y,z = NORMx,y,z * frequency_response (see Frequency Response Chart). This linearization is implemented in DASY4 software versions later than 4.2. The uncertainty of the frequency response is included in the stated uncertainty of ConvF.
- DCPx,y,z: DCP are numerical linearization parameters assessed based on the data of power sweep with CW signal (no uncertainty required). DCP does not depend on frequency nor media.
- PAR: PAR is the Peak to Average Ratio that is not calibrated but determined based on the signal characteristics
- Ax,y,z; Bx,y,z; Cx,y,z; Dx,y,z; VRx,y,z: A, B, C, D are numerical linearization parameters assessed based on the data of power sweep for specific modulation signal. The parameters do not depend on frequency nor media. VR is the maximum calibration range expressed in RMS voltage across the diode.
- ConvF and Boundary Effect Parameters: Assessed in flat phantom using E-field (or Temperature Transfer Standard for f ≤ 800 MHz) and inside waveguide using analytical field distributions based on power measurements for f > 800 MHz. The same setups are used for assessment of the parameters applied for boundary compensation (alpha, depth) of which typical uncertainty values are given. These parameters are used in DASY4 software to improve probe accuracy close to the boundary. The sensitivity in TSL corresponds to NORMx,y,z * ConvF whereby the uncertainty corresponds to that given for ConvF. A frequency dependent ConvF is used in DASY version 4.4 and higher which allows extending the validity from ± 50 MHz to ± 100 MHz.
- Spherical isotropy (3D deviation from isotropy): in a field of low gradients realized using a flat phantom exposed by a patch antenna.
- Sensor Offset: The sensor offset corresponds to the offset of virtual measurement center from the probe tip (on probe axis). No tolerance required.
- Connector Angle: The angle is assessed using the information gained by determining the NORMx (no uncertainty required).

October 22, 2018

# Probe ES3DV3

SN:3287

Manufactured: June 7, 2010

Calibrated:

October 22, 2018

Calibrated for DASY/EASY Systems

(Note: non-compatible with DASY2 system!)

# DASY/EASY - Parameters of Probe: ES3DV3 - SN:3287

#### **Basic Calibration Parameters**

	Sensor X	Sensor Y	Sensor Z	Unc (k=2)
Norm $(\mu V/(V/m)^2)^A$	0.88	0.99	1.01	± 10.1 %
DCP (mV) ^B	106.5	104.5	106.2	

#### **Modulation Calibration Parameters**

מוט	Communication System Name		A dB	B dB√uV	С	D dB	VR mV	Unc ^{l:} (k=2)
0	CW	X	0.0	0.0	1.0	0.00	170.5	±3.3 %
		Y	0.0	0.0	1.0		183.9	
		Z	0.0	0.0	1.0		185.7	

Note: For details on UID parameters see Appendix.

#### **Sensor Model Parameters**

	C1	C2	α	T1	T2	T3	T4	T5	T6
	fF	fF	V-1	ms.V⁻²	ms.V⁻¹	ms	V-2	V-1	
X	63.21	438.0	33.52	29.02	2.824	5.044	1.538	0.382	1.009
Y	66.95	483.3	35.70	29.79	3.474	5.100	0.294	0.696	1.011
Z	55.14	387.3	34.16	28.13	2.433	5.100	1.594	0.322	1.010

The reported uncertainty of measurement is stated as the standard uncertainty of measurement multiplied by the coverage factor k=2, which for a normal distribution corresponds to a coverage probability of approximately 95%.

B Numerical linearization parameter: uncertainty not required.

^A The uncertainties of Norm X,Y,Z do not affect the E²-field uncertainty inside TSL (see Pages 5 and 6).

E Uncertainty is determined using the max, deviation from linear response applying rectangular distribution and is expressed for the square of the field value.

# DASY/EASY - Parameters of Probe: ES3DV3 - SN:3287

## Calibration Parameter Determined in Head Tissue Simulating Media

f (MHz) ^C	Relative Permittivity ^F	Conductivity (S/m) F	ConvF X	ConvF Y	ConvF Z	Alpha ^G	Depth ^G (mm)	Unc (k=2)
750	41.9	0.89	6.76	6.76	6.76	0.28	1.78	± 12.0 %
835	41.5	0.90	6.61	6.61	6.61	0.60	1.20	± 12.0 %
1750	40.1	1.37	5.48	5.48	5.48	0.53	1.28	± 12.0 %
1900	40.0	1.40	5.24	5.24	5.24	0.41	1.52	± 12.0 %
2300	39.5	1.67	4.82	4.82	4.82	0.42	1.57	± 12.0 %
2450	39.2	1.80	4.63	4.63	4.63	0.55	1.39	± 12.0 %
2600	39.0	1.96	4.38	4.38	4.38	0.58	1.43	± 12.0 %

^c Frequency validity above 300 MHz of ± 100 MHz only applies for DASY v4.4 and higher (see Page 2), else it is restricted to ± 50 MHz. The uncertainty is the RSS of the ConvF uncertainty at calibration frequency and the uncertainty for the indicated frequency band. Frequency validity below 300 MHz is ± 10, 25, 40, 50 and 70 MHz for ConvF assessments at 30, 64, 128, 150 and 220 MHz respectively. Above 5 GHz frequency validity can be extended to ± 110 MHz.

Certificate No: ES3-3287_Oct18

F At frequencies below 3 GHz, the validity of tissue parameters (ε and σ) can be relaxed to ± 10% if liquid compensation formula is applied to measured SAR values. At frequencies above 3 GHz, the validity of tissue parameters (ε and σ) is restricted to ± 5%. The uncertainty is the RSS of the ConvF uncertainty for indicated target tissue parameters.

G Alpha/Depth are determined during calibration. SPEAG warrants that the remaining deviation due to the boundary effect after compensation is

Alpha/Depth are determined during calibration. SPEAG warrants that the remaining deviation due to the boundary effect after compensation is always less than ± 1% for frequencies below 3 GHz and below ± 2% for frequencies between 3-6 GHz at any distance larger than half the probe tip diameter from the boundary.

# DASY/EASY - Parameters of Probe: ES3DV3 - SN:3287

#### Calibration Parameter Determined in Body Tissue Simulating Media

f (MHz) ^C	Relative Permittivity ^F	Conductivity (S/m) F	ConvF X	ConvF Y	ConvF Z	Alpha ^G	Depth ^G (mm)	Unc (k=2)
750	55.5	0.96	6.43	6.43	6.43	0.72	1.15	± 12.0 %
835	55.2	0.97	6.34	6.34	6.34	0.52	1.32	± 12.0 %
1750	53.4	1.49	4.98	4.98	4.98	0.28	2.12	± 12.0 %
1900	53.3	1.52	4.83	4.83	4.83	0.43	1.57	± 12.0 %
2300	52.9	1.81	4.55	4.55	4.55	0.62	1.36	± 12.0 %
2450	52.7	1.95	4.29	4.29	4.29	0.72	1.17	± 12.0 %
2600	52.5	2.16	4.19	4.19	4.19	0.50	1.20	± 12.0 %

^c Frequency validity above 300 MHz of ± 100 MHz only applies for DASY v4.4 and higher (see Page 2), else it is restricted to ± 50 MHz. The uncertainty is the RSS of the ConvF uncertainty at calibration frequency and the uncertainty for the indicated frequency band. Frequency validity below 300 MHz is ± 10, 25, 40, 50 and 70 MHz for ConvF assessments at 30, 64, 128, 150 and 220 MHz respectively. Above 5 GHz frequency validity can be extended to ± 110 MHz.

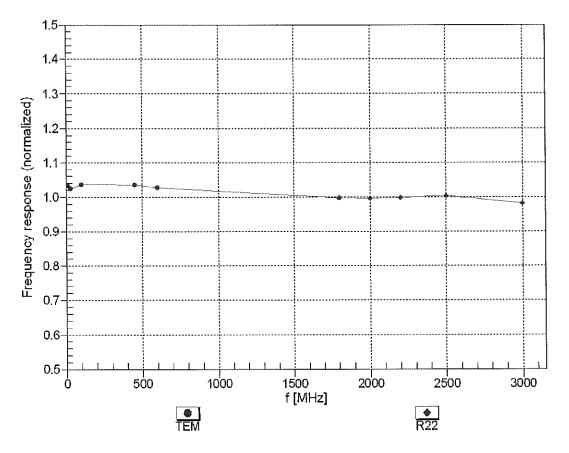
Page 6 of 39

validity can be extended to ± 110 MHz.

At frequencies below 3 GHz, the validity of tissue parameters (ε and σ) can be relaxed to ± 10% if liquid compensation formula is applied to measured SAR values. At frequencies above 3 GHz, the validity of tissue parameters (ε and σ) is restricted to ± 5%. The uncertainty is the RSS of the ConvF uncertainty for indicated target tissue parameters.

⁶ Alpha/Depth are determined during calibration. SPEAG warrants that the remaining deviation due to the boundary effect after compensation is always less than ± 1% for frequencies below 3 GHz and below ± 2% for frequencies between 3-6 GHz at any distance larger than half the probe tip diameter from the boundary.

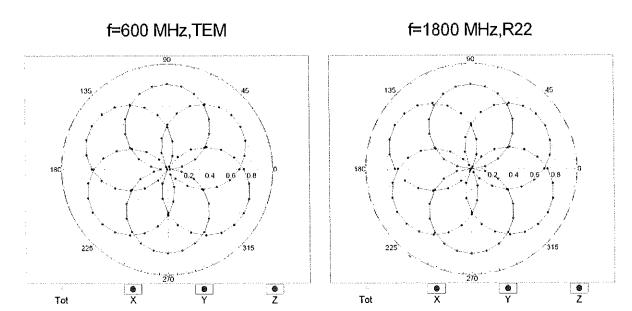
# Frequency Response of E-Field (TEM-Cell:ifi110 EXX, Waveguide: R22)

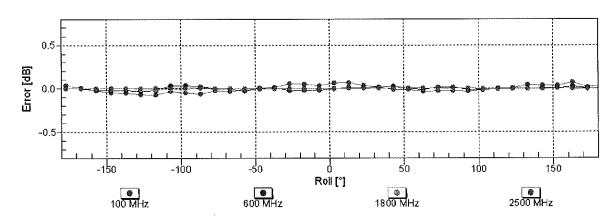


Uncertainty of Frequency Response of E-field: ± 6.3% (k=2)

October 22, 2018

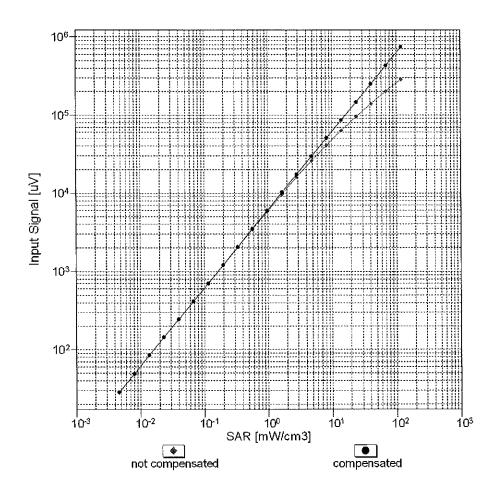
# Receiving Pattern ( $\phi$ ), $\vartheta = 0^{\circ}$

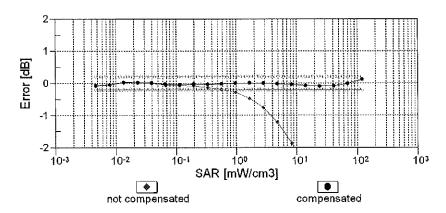




Uncertainty of Axial Isotropy Assessment: ± 0.5% (k=2)

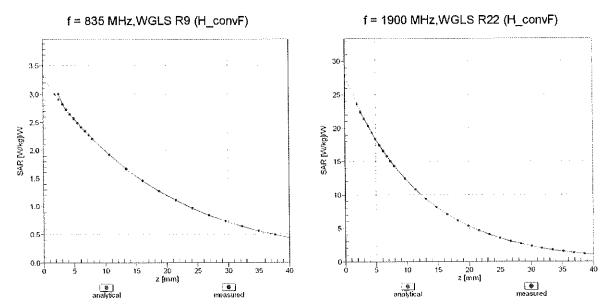
# Dynamic Range f(SAR_{head}) (TEM cell , f_{eval}= 1900 MHz)



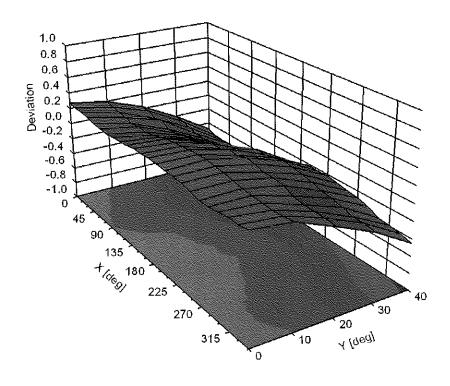


Uncertainty of Linearity Assessment: ± 0.6% (k=2)

# **Conversion Factor Assessment**



Deviation from Isotropy in Liquid Error ( $\phi$ ,  $\vartheta$ ), f = 900 MHz



# DASY/EASY - Parameters of Probe: ES3DV3 - SN:3287

### **Other Probe Parameters**

Sensor Arrangement	Triangular
Connector Angle (°)	93.1
Mechanical Surface Detection Mode	enabled
Optical Surface Detection Mode	disabled
Probe Overall Length	337 mm
Probe Body Diameter	10 mm
Tip Length	10 mm
Tip Diameter	4 mm
Probe Tip to Sensor X Calibration Point	2 mm
Probe Tip to Sensor Y Calibration Point	2 mm
Probe Tip to Sensor Z Calibration Point	2 mm
Recommended Measurement Distance from Surface	3 mm

**Appendix: Modulation Calibration Parameters** 

ÜID	ix: Modulation Calibration Paran Communication System Name		A dB	B dBõV	С	D dB	VR mV	Max Unc ^E (k≃2)
0	CW	Х	0.00	0.00	1.00	0.00	170.5	± 3.3 %
		Υ	0.00	0.00	1.00		183.9	
		Z	0.00	0.00	1.00		185.7	
10010- CAA	SAR Validation (Square, 100ms, 10ms)	×	7.53	77.06	17.83	10.00	25.0	± 9.6 %
		Υ	8.14	78.38	19.04		25.0	
		Z	9.25	80.89	19.28		25.0	
10011- CAB	UMTS-FDD (WCDMA)	Х	1.43	73.85	18.87	0.00	150.0	± 9.6 %
		Y	0.97	66.02	14.16		150.0	
10012-	IEEE 000 44h W/Ei 2 4 CUz /DCCC 4	Z X	1.09 1.37	68.86 66.92	15.96 17.13	0.41	150.0 150.0	± 9.6 %
CAB	IEEE 802.11b WiFi 2.4 GHz (DSSS, 1 Mbps)					U.4 I	150.0	£ 9.0 /6
		Y	1.26	64.41	15.18 16.10		150.0	
10012	IEEE 802.11g WiFi 2.4 GHz (DSSS-	Z X	1.30 5.15	65.60 67.38	17.44	1,46	150.0	± 9.6 %
10013- CAB	OFDM, 6 Mbps)	Y	5.15	67.06	17.44	1,40	150.0	± 0.0 /0
			5.18	67.06	17.28		150.0	
10021- DAC	GSM-FDD (TDMA, GMSK)	Z X	14.53	88.52	23.56	9.39	50.0	± 9.6 %
		Υ	14.96	89.86	24.90		50.0	
		Ζ	31.90	102.69	28.16		50.0	
10023- DAC	GPRS-FDD (TDMA, GMSK, TN 0)	Х	13.53	87.25	23.18	9.57	50.0	± 9.6 %
		Υ	14.02	88.59	24.52		50.0	
		Z	26.42	99.51	27.28		50.0	
10024- DAC	GPRS-FDD (TDMA, GMSK, TN 0-1)	Х	52.08	107.25	27.36	6.56	60.0	± 9.6 %
		Υ	41.48	106.06	28.00		60.0	
		Z	100.00	118.06	30.27		60.0	
10025- DAC	EDGE-FDD (TDMA, 8PSK, TN 0)	X	16.26	99.58	37.07	12.57	50.0	± 9.6 %
		Y	13.58	93.24	34.70		50.0	
10000	FD OF FDD (TD144 ODG)( TN O 4)	Z	21.87	110.76	41.97	0.50	50.0	1069
10026- DAC	EDGE-FDD (TDMA, 8PSK, TN 0-1)	Х	18.41	99.97	33.81	9.56	60.0	± 9.6 %
		Y	15.35	95.05	32.27		60.0	
10027-	GPRS-FDD (TDMA, GMSK, TN 0-1-2)	Z X	21.72 100.00	105.96 115.09	36.44 28.07	4.80	80.0	± 9.6 %
DAC		Y	100.00	117.60	29.52		80.0	
		Ż	100.00	116.87	28.79		80.0	
10028- DAC	GPRS-FDD (TDMA, GMSK, TN 0-1-2-3)	X	100.00	115.09	27.27	3.55	100.0	± 9.6 %
w, (O		Y	100.00	116.90	28.32		100.0	
		Z	100.00	116.94	28.01		100.0	
10029- DAC	EDGE-FDD (TDMA, 8PSK, TN 0-1-2)	X	13.44	93,53	30.58	7.80	80.0	± 9.6 %
		Υ	11.59	89.61	29.29		80.0	
		Z	14.19	96.32	32.08		80.0	
10030- CAA	IEEE 802.15.1 Bluetooth (GFSK, DH1)	Х	100.00	114.89	28.31	5.30	70.0	±9.6%
		Υ	92.82	116.56	29.65		70.0	
		Z	100.00	116.45	28.94	4.00	70.0	1000
10031- CAA	IEEE 802.15.1 Bluetooth (GFSK, DH3)	X	100.00	116.79	26.49	1.88	100.0	± 9.6 %
		Y	100.00	115.79	26.19		100.0	<u> </u>
		Z	100.00	117.41	26.65	1	100.0	1

10032- CAA	IEEE 802.15.1 Bluetooth (GFSK, DH5)	Х	100.00	123.13	28.06	1.17	100.0	± 9.6 %
Orvi		Y	100.00	116.53	25.36		100.0	
		Z	100.00	121.10			100.0	
10033- CAA	IEEE 802.15.1 Bluetooth (PI/4-DQPSK, DH1)	X	15.49	93.49	27.07 25.39	5.30	100.0 70.0	± 9.6 %
		Y	12.09	89.66	24.64		70.0	
		Z	22.85	100.72	27.71		70.0	
10034- CAA	IEEE 802.15.1 Bluetooth (PI/4-DQPSK, DH3)	X	11.69	94.03	24.43	1.88	100.0	± 9.6 %
		Υ	5.21	81.43	20.33		100.0	1
		Z	10.45	92.04	23.50		100.0	
10035- CAA	IEEE 802.15.1 Bluetooth (PI/4-DQPSK, DH5)	Х	7.19	89.07	22.83	1.17	100.0	± 9.6 %
		Υ	3.19	76.15	18.09		100.0	
		Z	5.32	84.13	20.72		100.0	
10036- CAA	IEEE 802.15.1 Bluetooth (8-DPSK, DH1)	Х	18.47	96.50	26.38	5.30	70.0	± 9.6 %
		Υ	13.77	92.00	25.46		70.0	
40.5 - 11		Z	29.42	105.03	29.00		70.0	
10037- CAA	IEEE 802.15.1 Bluetooth (8-DPSK, DH3)	Х	11.12	93.30	24.16	1.88	100.0	± 9.6 %
		Y	5.06	81.04	20.15		100.0	
		Z	9.78	91.13	23.19		100.0	
10038- CAA	IEEE 802.15.1 Bluetooth (8-DPSK, DH5)	Х	7.70	90.38	23.33	1.17	100.0	± 9.6 %
		Υ	3.27	76.73	18.38		100.0	
		Ζ	5.57	85.06	21.13		100.0	
10039- CAB	CDMA2000 (1xRTT, RC1)	Х	3.68	82.65	21.02	0.00	150.0	±9.6%
		Υ	1.70	69.59	15.11		150.0	
		Z	2,11	74.03	16.84		150.0	
10042- CAB	IS-54 / IS-136 FDD (TDMA/FDM, PI/4- DQPSK, Halfrate)	Х	23.70	95.06	24.07	7.78	50.0	± 9.6 %
		Υ	21.98	95.27	24.98		50.0	
		Ζ	100.00	116.88	29.97		50.0	
10044- CAA	IS-91/EIA/TIA-553 FDD (FDMA, FM)	Х	0.00	115.10	1.28	0.00	150.0	± 9.6 %
		Υ	0.01	122.01	1.58		150.0	
		Ζ	0.00	110.42	5.98		150.0	
10048- CAA	DECT (TDD, TDMA/FDM, GFSK, Full Slot, 24)	Х	9.90	79.84	22.32	13.80	25.0	± 9.6 %
		Υ	10.52	80.91	23.58		25.0	
		Z	12.94	86.06	24.76		25.0	
10049- CAA	DECT (TDD, TDMA/FDM, GFSK, Double Slot, 12)	X	11.07	83.29	22.21	10.79	40.0	± 9.6 %
		Y	11.66	84.62	23.55		40.0	
40050	LIMITO TOD (TO COOK!	Z	15.99	90.77	24.97		40.0	
10056- CAA	UMTS-TDD (TD-SCDMA, 1.28 Mcps)	X	11.47	84.45	23.20	9.03	50.0	± 9.6 %
		Y	11.19	84.08	23.66		50.0	
10058-	EDGE EDD (TDMA CDG)( This continue	Z	14.67	89.92	25.31		50.0	
DAC	EDGE-FDD (TDMA, 8PSK, TN 0-1-2-3)	X	10.29	88.76	28.24	6.55	100.0	± 9.6 %
		Y	9.12	85.50	27.09	· · · · · · · · · · · · · · · · · · ·	100.0	
10059- CAB	IEEE 802.11b WiFi 2.4 GHz (DSSS, 2 Mbps)	Z X	10.20 1.61	89.78 69.65	29.04 18.33	0.61	100.0 110.0	± 9.6 %
		Y	1.43	66.43	16.16		110.0	
		Z	1.49	68.00	17.26		110.0	
10060- CAB	IEEE 802.11b WiFi 2.4 GHz (DSSS, 5.5 Mbps)	X	100.00	131.01	33.54	1.30	110.0	± 9.6 %
		Υ	22.84	107.12	27.36		110.0	
		Z	100.00	130.89	33.42			
			100.00	190.09	J3.4Z		110.0	l

10061- CAB	IEEE 802.11b WiFi 2.4 GHz (DSSS, 11 Mbps)	Х	18.52	105.45	29.38	2.04	110.0	± 9.6 %
		Y	6.96	88.43	24.11	···············	110.0	
		Ż	15.38	103.23	28.94		110.0	
10062- CAC	IEEE 802.11a/h WiFi 5 GHz (OFDM, 6 Mbps)	X	4.90	67.27	16.85	0.49	100.0	± 9.6 %
		Y	4.89	66.79	16.55		100.0	
		Z	4.81	67.12	16.71		100.0	
10063- CAC	IEEE 802.11a/h WiFi 5 GHz (OFDM, 9 Mbps)	X	4.93	67.42	16.97	0.72	100.0	± 9.6 %
		Y	4.94	66.96	16.70		100.0	
		Z	4.85	67.28	16.85		100.0	
10064- CAC	IEEE 802.11a/h WiFi 5 GHz (OFDM, 12 Mbps)	X	5.27	67.73	17.21	0.86	100.0	± 9.6 %
		Y	5.30	67.34	16.98		100.0	
		Z	5.17	67.59	17.11		100.0	
10065- CAC	55- IEEE 802.11a/h WIFi 5 GHz (OFDM, 18 X 5.17 67.74 17.34 1.21 Mbps) Y 5.20 67.39 17.15	1.21	100.0	± 9.6 %				
			100.0					
		Z	5.08	67.64	17.28		100.0	
10066- CAC	IEEE 802.11a/h WiFi 5 GHz (OFDM, 24 Mbps)	Х	5.22	67,85	17.55	1.46	100.0	± 9.6 %
		Υ	5.26	67.54	17.39		100.0	
		Z	5.14	67.77	17.52		100.0	
10067- CAC	IEEE 802.11a/h WiFi 5 GHz (OFDM, 36 Mbps)	Х	5.52	67.92	17.94	2.04	100.0	± 9.6 %
		Y	5.59	67.70	17.86		100.0	
		Z	5.46	67.96	17.98		100.0	
10068- CAC	IEEE 802.11a/h WiFi 5 GHz (OFDM, 48 Mbps)	Х	5.67	68.31	18.30	2.55	100.0	± 9.6 %
		Y	5.76	68.13	18.25		100.0	
		Z	5.59	68.29	18.34		100.0	
10069- CAC	IEEE 802.11a/h WiFi 5 GHz (OFDM, 54 Mbps)	X	5.74	68.18	18.44	2.67	100.0	± 9.6 %
		Y	5.83	68.02	18.41		100.0	
		Z	5.67	68.25	18.53		100.0	
10071- CAB	IEEE 802.11g WiFi 2.4 GHz (DSSS/OFDM, 9 Mbps)	X	5.29	67.59	17.79	1.99	100.0	± 9.6 %
		Y	5.34	67.32	17.67		100.0	
		Z	5.24	67.60	17.81		100.0	
10072- CAB	IEEE 802.11g WiFi 2.4 GHz (DSSS/OFDM, 12 Mbps)	X	5.36	68.17	18.10	2.30	100.0	± 9.6 %
		Y	5.42	67.91	18.00		100.0	
		Z	5.30	68.17	18.14		100.0	T
10073- CAB	IEEE 802.11g WiFi 2.4 GHz (DSSS/OFDM, 18 Mbps)	Х	5.49	68.49	18.48	2.83	100.0	± 9.6 %
		Y	5.57	68.29	18.43		100.0	
		Z	5.44	68.53	18.57		100.0	
10074- CAB	IEEE 802.11g WiFi 2.4 GHz (DSSS/OFDM, 24 Mbps)	X	5,52	68.57	18.73	3.30	100.0	± 9.6 %
		Y	5.62	68.40	18.71		100.0	
		Z	5.48	68.62	18.83		100.0	
10075- CAB	IEEE 802.11g WiFi 2.4 GHz (DSSS/OFDM, 36 Mbps)	Х	5.69	69.08	19.21	3.82	90.0	± 9.6 %
		Υ	5.81	68.98	19.24		90.0	
		Z	5.63	69.10	19.33		90.0	
10076- CAB	IEEE 802.11g WiFi 2.4 GHz (DSSS/OFDM, 48 Mbps)	X	5.69	68.85	19.30	4.15	90.0	± 9.6 %
		Y	5.82	68.76	19.35		90.0	
		Z	5.65	68,92	19.46	1	90.0	
10077- CAB	IEEE 802.11g WiFi 2.4 GHz (DSSS/OFDM, 54 Mbps)	Х	5.73	68.94	19.41	4.30	90.0	±9.6 %
		Y	5.86	68.86	19.45		90.0	
		Z	5.70	69.02	19.57	1	90.0	

10081- CAB	CDMA2000 (1xRTT, RC3)	X	1.50	74.73	17.78	0.00	150.0	± 9.6 %
		Υ	0.85	64.97	12.38		150.0	
· · · · · · · · · · · · · · · · · · ·		Z	0.93	67.53	13.57		150.0	<u> </u>
10082- CAB	IS-54 / IS-136 FDD (TDMA/FDM, PI/4- DQPSK, Fullrate)	X	2.13	63.53	8.53	4.77	80.0	± 9.6 %
		Y	2.34	64.23	9.30		80.0	
		Z	2.05	63.65	8.54		80.0	
10090- DAC	GPRS-FDD (TDMA, GMSK, TN 0-4)	Х	49.50	106.58	27.22	6.56	60.0	± 9.6 %
·		Υ	40.33	105.69	27.94		60.0	
7.0.0.		Z	100.00	118.15	30.33		60.0	
10097- CAB	UMTS-FDD (HSDPA)	X	2.07	70.20	17.39	0.00	150.0	± 9.6 %
		Y	1.76	66.51	15.04		150.0	
40000	LINTO FEED AND THE	Z	1.86	68.23	16.00		150.0	
10098- CAB	UMTS-FDD (HSUPA, Subtest 2)	X	2.03	70.21	17.38	0.00	150.0	± 9.6 %
		Υ	1.72	66.45	14.99		150.0	
10000	FDOE FDD /TDLL	Z	1.83	68.21	15.97		150.0	
10099- DAC	EDGE-FDD (TDMA, 8PSK, TN 0-4)	X	18.31	99.80	33.74	9.56	60.0	± 9.6 %
		Υ	15.30	94.94	32.23	ļ	60.0	
40400	LTE EDD (OO ED)(A 1000( DD 00	Z	21.61	105.78	36.38		60.0	
10100- CAE	LTE-FDD (SC-FDMA, 100% RB, 20 MHz, QPSK)	Х	3.71	73.39	18.12	0.00	150.0	±9.6%
		Y	3.14	69.82	16.14		150.0	
40404	LTE EDD (OC EDILL)	Z	3.27	71.18	16.96		150.0	
10101- CAE	LTE-FDD (SC-FDMA, 100% RB, 20 MHz, 16-QAM)	X	3.51	69.02	16.73	0.00	150.0	± 9.6 %
		Y	3.32	67.43	15.69		150.0	
		Z	3.32	68.05	16.10		150.0	
10102- CAE	LTE-FDD (SC-FDMA, 100% RB, 20 MHz, 64-QAM)	Х	3.59	68.86	16.77	0.00	150.0	± 9.6 %
		Y	3.42	67.38	15.79		150.0	
		Z	3.42	67.96	16.18		150.0	
10103- CAG	LTE-TDD (SC-FDMA, 100% RB, 20 MHz, QPSK)	X	8.68	77.91	20.86	3.98	65.0	± 9.6 %
		Υ	8.39	76.97	20.64		65.0	
		Z	8.88	79.01	21.52		65.0	
10104- CAG	LTE-TDD (SC-FDMA, 100% RB, 20 MHz, 16-QAM)	X	8.68	76.81	21.30	3.98	65.0	± 9.6 %
		Υ	8.50	76.03	21.10		65.0	
40405		Z	8.59	77.26	21.68		65.0	
10105- CAG	LTE-TDD (SC-FDMA, 100% RB, 20 MHz, 64-QAM)	X	8.09	75.44	21.00	3.98	65.0	± 9.6 %
		Υ	7.65	73.94	20.48		65.0	
10108-	LITE EDD (OO EDMA (OCC) ED 15	Z	7.67	75.03	21.01		65.0	
10108- CAG	LTE-FDD (SC-FDMA, 100% RB, 10 MHz, QPSK)	X	3.25	72.47	17.95	0.00	150.0	± 9.6 %
···		Υ	2.79	69.04	15.96		150.0	
40400	LITE FIRE (CO FINAL COLUMN	Z	2.87	70.38	16.80		150.0	
10109- CAG	LTE-FDD (SC-FDMA, 100% RB, 10 MHz, 16-QAM)	X	3.18	68.93	16.75	0.00	150.0	± 9.6 %
		Y	2.99	67.17	15.59		150.0	
10110	LTC EDD (OO EDMA 1000) TO THE	Z	2.98	67.88	16.03		150.0	
10110- CAG	LTE-FDD (SC-FDMA, 100% RB, 5 MHz, QPSK)	Х	2.67	71.57	17.72	0.00	150.0	± 9.6 %
		Υ	2.28	68.03	15.59		150.0	
10144	LTE EDD (OO ED) (A COCK ET EL	Z	2.34	69.49	16.47		150.0	
10111- CAG	LTE-FDD (SC-FDMA, 100% RB, 5 MHz, 16-QAM)	X	2.93	69.90	17.29	0.00	150.0	± 9.6 %
		Υ	2.67	67.50	15.78		150.0	
		Z	2.69	68.60	16.34			

10112- CAG	LTE-FDD (SC-FDMA, 100% RB, 10 MHz, 64-QAM)	Х	3.29	68.76	16.73	0.00	150.0	± 9.6 %
	,	Y	3.11	67.13	15.65		150.0	
		Z	3.10	67.82	16.07	***************************************	150.0	
10113- CAG	LTE-FDD (SC-FDMA, 100% RB, 5 MHz, 64-QAM)	Х	3.07	69.85	17.32	0.00	150.0	± 9.6 %
		Υ	2.83	67.62	15.92		150.0	
		Z	2.84	68.68	16.45		150.0	
10114- CAC	IEEE 802.11n (HT Greenfield, 13.5 Mbps, BPSK)	Х	5.26	67.69	16.67	0.00	150.0	± 9.6 %
		Υ	5.23	67.13	16.29		150.0	
		Z	5.17	67.44	16.47		150.0	
10115- CAC	IEEE 802.11n (HT Greenfield, 81 Mbps, 16-QAM)	Х	5.63	67.96	16.80	0.00	150.0	± 9.6 %
		Υ	5.62	67.49	16.48		150.0	
		Z	5.52	67.74	16.63		150.0	
10116- CAC	IEEE 802.11n (HT Greenfield, 135 Mbps, 64-QAM)	Х	5.39	67.95	16.72	0.00	150.0	± 9.6 %
		Υ	5.36	67.40	16.35	,	150.0	
		Z	5.29	67.69	16.52		150.0	
10117- CAC	IEEE 802.11n (HT Mixed, 13.5 Mbps, BPSK)	X	5,27	67.71	16.70	0.00	150.0	± 9.6 %
		Υ	5.24	67.16	16.33		150.0	
		Z	5.16	67.39	16.47		150.0	
10118- CAC	IEEE 802.11n (HT Mixed, 81 Mbps, 16-QAM)	Х	5.69	68.10	16.87	0.00	150.0	± 9.6 %
		Υ	5.66	67.55	16.52		150.0	
		Z	5.60	67.91	16.73		150.0	
10119- CAC	IEEE 802.11n (HT Mixed, 135 Mbps, 64-QAM)	Х	5.36	67.90	16.71	0.00	150.0	± 9.6 %
		Υ	5.33	67.36	16.35		150.0	
		Z	5.26	67.63	16.50		150.0	
10140- CAE	LTE-FDD (SC-FDMA, 100% RB, 15 MHz, 16-QAM)	Х	3.65	68.85	16.68	0.00	150.0	± 9.6 %
		Υ	3.47	67.39	15.72		150.0	
		Z	3.46	67.97	16.10		150.0	
10141- CAE	LTE-FDD (SC-FDMA, 100% RB, 15 MHz, 64-QAM)	Х	3.76	68.83	16.80	0.00	150.0	± 9.6 %
		Υ	3.60	67.45	15.88		150.0	
		Z	3.58	68.02	16.25		150.0	
10142- CAE	LTE-FDD (SC-FDMA, 100% RB, 3 MHz, QPSK)	X	2.48	71.91	17.76	0.00	150.0	± 9.6 %
·		Y	2.05	67.79	15.33		150.0	
		Z	2.12	69.52	16.24		150.0	
10143- CAE	LTE-FDD (SC-FDMA, 100% RB, 3 MHz, 16-QAM)	X	2.90	71.18	17.49	0.00	150.0	± 9.6 %
		Υ	2.52	67.93	15.59		150.0	
		Z	2.57	69.41	16.20		150.0	
10144- CAE	LTE-FDD (SC-FDMA, 100% RB, 3 MHz, 64-QAM)	×	2.62	68.68	15.85	0.00	150.0	± 9.6 %
		Υ	2.38	66.30	14.35		150.0	
		Z	2.36	67.27	14.69		150.0	
10145- CAF	LTE-FDD (SC-FDMA, 100% RB, 1.4 MHz, QPSK)	Х	2.00	71.99	16.45	0.00	150.0	± 9.6 %
		Υ	1.42	65.89	13.07		150.0	
		Z	1.41	66.95	13.17		150.0	
10146- CAF	LTE-FDD (SC-FDMA, 100% RB, 1.4 MHz, 16-QAM)	Х	5.79	80.59	18.98	0,00	150.0	± 9.6 %
		Y	3.05	71.20	15.41		150.0	
		Z	3.43	73.13	15.30		150.0	
10147- CAF	LTE-FDD (SC-FDMA, 100% RB, 1.4 MHz, 64-QAM)	X	9.98	88.43	21.82	0.00	150.0	± 9.6 %
		Y	3.72	74.13	16.84		150.0	
		Z	4.87	77.77	17.26	1	150.0	1

10149- CAE	LTE-FDD (SC-FDMA, 50% RB, 20 MHz, 16-QAM)	X	3.19	69.00	16.80	0.00	150.0	± 9.6 %
		Y	3.00	67.22	15.63		150.0	
		Z	2.99	67.94	16.08		150.0	
10150- CAE	LTE-FDD (SC-FDMA, 50% RB, 20 MHz, 64-QAM)	Х	3.30	68.82	16.78	0.00	150.0	±9.6%
		Y	3.12	67.17	15.69		150.0	
		Z	3.11	67.87	16.11		150.0	
10151- CAG	LTE-TDD (SC-FDMA, 50% RB, 20 MHz, QPSK)	Х	9.20	80.06	21.79	3.98	65.0	± 9.6 %
		Υ	8.68	78.68	21.42		65.0	
		Z	9.50	81.45	22.55		65.0	Į
10152- CAG	LTE-TDD (SC-FDMA, 50% RB, 20 MHz, 16-QAM)	X	8.32	76.99	21.17	3.98	65.0	± 9.6 %
		Y	8.10	76.11	20.95		65.0	
40450	LTC TDD (OO EDMA CON DD OO MILL	Z	8.24	77.53	21.54		65.0	
10153- CAG	LTE-TDD (SC-FDMA, 50% RB, 20 MHz, 64-QAM)	Х	8.68	77.73	21.81	3.98	65.0	± 9.6 %
····		Υ	8.45	76.81	21.57		65.0	
40454	LTE EDD (OO EDW) 500 TO 10 TO	Z	8.63	78.31	22.20		65.0	
10154- CAG	LTE-FDD (SC-FDMA, 50% RB, 10 MHz, QPSK)	X	2.76	72.22	18.09	0.00	150.0	± 9.6 %
		Y	2.34	68.47	15.87		150.0	
40455	LTE FOR (OO FOLIA CON DR 40 ANA	Z	2.39	69.94	16.75		150.0	
10155- CAG	LTE-FDD (SC-FDMA, 50% RB, 10 MHz, 16-QAM)	Х	2.93	69.90	17.30	0.00	150,0	± 9.6 %
		Y	2.67	67.50	15.78		150.0	
10156-	LTE EDD (OC EDMA CON DD E MIL	Z	2.69	68.61	16.35		150.0	
CAG	LTE-FDD (SC-FDMA, 50% RB, 5 MHz, QPSK)	X	2.40	72.73	18.02	0.00	150.0	±9.6%
		Υ	1.91	67.88	15.23		150.0	
40457	LIE FOR (CO FROM FOR	Z	1.98	69.77	16.17		150.0	
10157- CAG	LTE-FDD (SC-FDMA, 50% RB, 5 MHz, 16-QAM)	Х	2,54	69.89	16.32	0.00	150.0	± 9.6 %
		Υ	2,20	66.71	14.41		150.0	
40450		Z	2.21	67.97	14.84		150.0	
10158- CAG	LTE-FDD (SC-FDMA, 50% RB, 10 MHz, 64-QAM)	X	3.08	69.91	17.37	0.00	150.0	± 9.6 %
		Υ	2.83	67.66	15.96		150.0	
10150		Ζ	2.85	68.73	16.49		150.0	
10159- CAG	LTE-FDD (SC-FDMA, 50% RB, 5 MHz, 64-QAM)	Х	2.68	70.46	16.65	0.00	150.0	± 9.6 %
		Υ	2.30	67.13	14.70		150.0	
40400		Z	2.33	68.43	15.13		150.0	
10160- CAE	LTE-FDD (SC-FDMA, 50% RB, 15 MHz, QPSK)	X	3.08	70.59	17.38	0.00	150.0	± 9.6 %
		Y	2.80	68.13	15.84		150.0	
10161-	LTE EDD (OC EDMA FOX ED 45.40)	Z	2.83	69.23	16.52		150.0	
CAE	LTE-FDD (SC-FDMA, 50% RB, 15 MHz, 16-QAM)	Х	3.19	68.74	16.75	0.00	150.0	± 9.6 %
		Y	3.01	67.04	15.62		150.0	
10162-	LITE EDD (SO EDMA FOR DD 45 MI)	Z	3.00	67.79	16.05		150.0	
CAE	LTE-FDD (SC-FDMA, 50% RB, 15 MHz, 64-QAM)	X	3.29	68.74	16.78	0.00	150.0	± 9.6 %
		Y	3.12	67.09	15.70	·····	150.0	
10166- CAF	LTE-FDD (SC-FDMA, 50% RB, 1.4 MHz, QPSK)	Z	3.11 4.20	67.88 71.91	16.13 20.30	3.01	150.0 150.0	± 9.6 %
~ . 11		Y	3.97	69.88	10.00		450.0	
		Z	4.01	71.48	19.20		150.0	
10167-	LTE-FDD (SC-FDMA, 50% RB, 1.4 MHz,	X	5.82		20.04	2 04	150.0	1000
CAF	16-QAM)			76.43	21.33	3.01	150.0	± 9.6 %
		Y	5.06	72.83	19.70		150.0	
		Z	5.46	75.92	21.03		150.0	

October 22, 2018

10168- CAF	LTE-FDD (SC-FDMA, 50% RB, 1.4 MHz, 64-QAM)	Х	6.57	79.03	22,72	3.01	150.0	± 9.6 %
	,	Y	5.52	74.71	20.84		150.0	
		Z	6.17	78.53	22.43		150.0	
10169- CAE	LTE-FDD (SC-FDMA, 1 RB, 20 MHz, QPSK)	X	4.18	75.15	21,66	3.01	150.0	± 9.6 %
<u> </u>	3. 5.7	Y	3.68	71.43	19.79		150.0	
		Z	3.71	73.29	20.84		150.0	
10170- CAE	LTE-FDD (SC-FDMA, 1 RB, 20 MHz, 16-QAM)	X	8.28	87.06	25.72	3.01	150.0	± 9.6 %
O/ (L.	10 00 (111)	Y	5.41	77.71	22.06		150.0	
		ż	6.71	83.81	24.55		150.0	
10171- AAE	LTE-FDD (SC-FDMA, 1 RB, 20 MHz, 64-QAM)	X	5.78	79.38	21.89	3.01	150.0	± 9.6 %
		Y	4.38	73.23	19.30		150.0	
		Z	4.93	77.24	21.04		150.0	
10172- CAG	LTE-TDD (SC-FDMA, 1 RB, 20 MHz, QPSK)	Х	34.48	110.68	33.22	6.02	65.0	± 9.6 %
		Υ	19.27	99.23	30.20		65.0	
		Z	64.25	125.69	37.96		65.0	
10173- CAG	LTE-TDD (SC-FDMA, 1 RB, 20 MHz, 16-QAM)	X	43.93	109.49	31.07	6.02	65.0	± 9.6 %
		Υ	20.84	96.83	28.02		65.0	
		Z	100.00	126.58	36.03		65.0	
10174- CAG	LTE-TDD (SC-FDMA, 1 RB, 20 MHz, 64-QAM)	Х	30.93	102.12	28.52	6.02	65.0	± 9.6 %
		Y	17.32	92.53	26.25		65.0	
		Z	61.98	116.33	32.90		65.0	
10175- CAG	LTE-FDD (SC-FDMA, 1 RB, 10 MHz, QPSK)	Х	4.10	74.63	21.33	3.01	150.0	± 9.6 %
		Y	3.62	71.04	19.52		150.0	
		Z	3.65	72.87	20.55		150.0	
10176- CAG	LTE-FDD (SC-FDMA, 1 RB, 10 MHz, 16-QAM)	X	8.30	87.09	25.74	3.01	150.0	± 9.6 %
		Y	5.42	77.74	22.07		150.0	
		Ż	6.72	83.85	24.57		150.0	
10177- CAI	LTE-FDD (SC-FDMA, 1 RB, 5 MHz, QPSK)	X	4.15	74.88	21.47	3.01	150.0	± 9.6 %
		Y	3.66	71.24	19.64		150.0	
		Z	3.69	73.07	20.66		150.0	
10178- CAG	LTE-FDD (SC-FDMA, 1 RB, 5 MHz, 16-QAM)	X	8.06	86.52	25.50	3.01	150.0	± 9.6 %
		Y	5.33	77.40	21.91		150.0	
		Ż	6.59	83.44	24.39		150.0	
10179- CAG	LTE-FDD (SC-FDMA, 1 RB, 10 MHz, 64-QAM)	Х	6.83	82.82	23.58	3.01	150.0	± 9.6 %
		Υ	4.83	75.24	20.50		150.0	
		Z	5.71	80.26	22.61		150.0	
10180- CAG	LTE-FDD (SC-FDMA, 1 RB, 5 MHz, 64-QAM)	X	5.73	79.20	21.80	3.01	150.0	± 9.6 %
Cont		Y	4.36	73.12	19.23		150.0	
	·	Z	4.90	77.11	20.97		150.0	
10181- CAE	LTE-FDD (SC-FDMA, 1 RB, 15 MHz, QPSK)	Х	4.14	74.86	21.46	3.01	150.0	± 9.6 %
		Υ	3.65	71.22	19.63		150.0	ļ
,,,,,,,,,,,,,,,,,,,,,,,,,,,,,,,,,,,,,,,		Z	3.68	73.05	20.65		150.0	
10182- CAE	LTE-FDD (SC-FDMA, 1 RB, 15 MHz, 16-QAM)	X	8.05	86.48	25.49	3.01	150.0	± 9.6 %
		Y	5.32	77.37	21.89		150.0	
		Z	6.57	83.40	24.38		150.0	
10183- AAD	LTE-FDD (SC-FDMA, 1 RB, 15 MHz, 64-QAM)	X	5.72	79.16	21.78	3.01	150.0	± 9.6 %
, 10 112	51 50 (11)	Y	4.35	73.09	19.22	_	150.0	
	<b>*</b>	1 T	4.30	1 (0.00	J.Z.Z.		100.0	1

10184- CAE	LTE-FDD (SC-FDMA, 1 RB, 3 MHz, QPSK)	Х	4.16	74.92	21.48	3.01	150.0	± 9.6 %
		Υ	3.67	71.26	19.65		150.0	1
		Z	3.70	73.10	20.68		150.0	
10185- CAE	LTE-FDD (SC-FDMA, 1 RB, 3 MHz, 16-QAM)	X	8.10	86.60	25.54	3.01	150.0	± 9.6 %
		Y	5.35	77.45	21.93		150.0	
		Z	6.62	83.51	24.42		150.0	
10186- AAE	LTE-FDD (SC-FDMA, 1 RB, 3 MHz, 64-QAM)	Х	5.76	79.27	21.83	3.01	150.0	± 9.6 %
		Υ	4.38	73.16	19.26		150.0	
40407	LTE EDD (OO EDI() ( DD ( ( ) )	Z	4.92	77.18	21.00		150.0	
10187- CAF	LTE-FDD (SC-FDMA, 1 RB, 1.4 MHz, QPSK)	X	4.17	74.96	21.54	3.01	150.0	± 9.6 %
		Y	3.67	71.29	19.69		150.0	
10100	LTE CDD (CC CDMA 4 DD 4 4 MUL	Z	3.71	73.16	20.74		150.0	
10188- CAF	LTE-FDD (SC-FDMA, 1 RB, 1.4 MHz, 16-QAM)	X	8.67	87.99	26.14	3.01	150.0	± 9.6 %
		Y	5.56	78.25	22.35		150.0	
10100	LTE EDD (CO EDMA 4 DD 4 4 MIL	Z	6.98	84.62	24.93	L	150.0	
10189- AAF	LTE-FDD (SC-FDMA, 1 RB, 1.4 MHz, 64-QAM)	X	5.99	80.05	22.22	3.01	150.0	± 9.6 %
		Y	4.49	73.64	19.55		150.0	
10193-	IEEE 000 44 - (UT Cook 5 1   5 5 1	Z	5.09	77.84	21.35		150.0	
CAC	IEEE 802.11n (HT Greenfield, 6.5 Mbps, BPSK)	X	4.70	67.14	16.49	0.00	150.0	± 9.6 %
		Y	4.65	66,50	16.06		150.0	
10194-	IEEE 000 44 - /UE O	Z	4.58	66,86	16.22		150.0	
CAC	IEEE 802.11n (HT Greenfield, 39 Mbps, 16-QAM)	X	4.90	67.52	16.60	0.00	150.0	± 9.6 %
		Υ	4.86	66.88	16.17		150.0	
40155		Z	4.77	67.20	16.34		150.0	
10195- CAC	IEEE 802.11n (HT Greenfield, 65 Mbps, 64-QAM)	Х	4.94	67.52	16.60	0.00	150.0	± 9.6 %
····		Υ	4.90	66.89	16.18		150.0	
40400		Z	4.81	67.23	16.35		150.0	
10196- CAC	IEEE 802.11n (HT Mixed, 6.5 Mbps, BPSK)	X	4.72	67.25	16.53	0.00	150.0	± 9.6 %
		Υ	4.68	66.61	16.10		150.0	
15.1.=		Z	4.60	66.94	16.25		150.0	
10197- CAC	IEEE 802.11n (HT Mixed, 39 Mbps, 16-QAM)	Х	4.91	67.54	16.61	0.00	150.0	± 9.6 %
		Υ	4.87	66.90	16.18		150.0	
40400		Z	4.78	67.23	16.35		150.0	
10198- CAC	IEEE 802.11n (HT Mixed, 65 Mbps, 64-QAM)	×	4.94	67.54	16.61	0.00	150,0	± 9.6 %
		Υ	4.90	66.90	16.19		150.0	
10219-	IEEE 802.11n (HT Mixed, 7.2 Mbps,	X	4.81 4.67	67.24 67.27	16.37 16.50	0.00	150.0 150.0	± 9.6 %
CAC	BPSK)	\ <u></u>	4.00	00.00	10.00			
		Y	4.63	66.62	16.06		150.0	
10220-	IEEE 902 14p // IT Missoul 40 0 Missoul 40	Z	4.54	66.96	16.22		150.0	
CAC	IEEE 802.11n (HT Mixed, 43.3 Mbps, 16-QAM)	X	4.91	67.53	16.61	0.00	150.0	±9.6%
		Y	4.87	66.90	16.18		150.0	
10221- CAC	IEEE 802.11n (HT Mixed, 72.2 Mbps, 64-QAM)	Z X	4.78 4.95	67.21 67.46	16.35 16.60	0.00	150.0 150.0	± 9.6 %
<i>31</i> 10	GC 11VI)	Y	4.91	66.05	10.40		4500	
		Z	4.91	66.85	16.18		150.0	
10222-	IEEE 802.11n (HT Mixed, 15 Mbps,	X	5.25	67.17	16.35	0.00	150.0	1000
CAC	BPSK)			67.74	16.71	0.00	150.0	± 9.6 %
		Y	5.22	67.19	16.33		150.0	
	<u>L</u>	Ζ	5.14	67.40	16.47	L	150.0	

10223-	IEEE 802.11n (HT Mixed, 90 Mbps, 16-	Х	5.62	68.04	16.87	0.00	150.0	± 9.6 %
CAC	QAM)						450.0	
		Y	5.61	67.57	16.55		150.0 150.0	
40004	IEEE OOO 44- ALT BEWEEK 450 BAN CA	Z	5.46	67.62	16.59	0.00		+0.6.9/
10224- CAC	IEEE 802.11n (HT Mixed, 150 Mbps, 64-QAM)	Х	5.30	67.86	16.69	0.00	150.0	± 9.6 %
		Υ	5.27	67.29	16.31		150.0	
		Ζ	5.18	67.50	16.44		150.0	
10225- CAB	UMTS-FDD (HSPA+)	Х	3.00	67.11	16.18	0.00	150.0	± 9.6 %
		Υ	2.89	65.79	15.26		150.0	
		Ζ	2.86	66.46	15.54		150.0	
10226- CAA	LTE-TDD (SC-FDMA, 1 RB, 1.4 MHz, 16-QAM)	X	47.57	111.04	31.57	6.02	65.0	± 9.6 %
		Y	21.77	97.71	28.37		65.0	
		Z	100.00	126.78	36.17		65.0	
10227- CAA	LTE-TDD (SC-FDMA, 1 RB, 1.4 MHz, 64-QAM)	Х	33.21	103.47	29.00	6.02	65.0	± 9.6 %
		Y	18.61	93.88	26.76		65.0	
		Z	72.01	119.09	33.69		65.0	
10228- CAA	LTE-TDD (SC-FDMA, 1 RB, 1.4 MHz, QPSK)	Х	43.41	115.45	34.63	6.02	65.0	± 9.6 %
		Υ	21.18	101.54	31.02		65.0	
		Z	73.36	128.78	38.85		65.0	
10229- CAC	LTE-TDD (SC-FDMA, 1 RB, 3 MHz, 16-QAM)	Х	43.98	109.51	31.08	6.02	65.0	± 9.6 %
		Y	20.89	96.85	28.04		65.0	
		Z	100.00	126.58	36.04		65.0	
10230- CAC	LTE-TDD (SC-FDMA, 1 RB, 3 MHz, 64-QAM)	X	31.28	102.35	28.60	6.02	65.0	± 9.6 %
0710		Y	17.95	93.18	26.47		65.0	
		Ż	65.65	117.34	33.17		65.0	
10231- CAC	LTE-TDD (SC-FDMA, 1 RB, 3 MHz, QPSK)	X	40.51	113.99	34.16	6.02	65.0	± 9.6 %
OAO	QI OI()	Y	20.32	100.64	30.68		65.0	<b>†</b>
		Ż	66.72	126.73	38.25		65.0	
10232- CAF	LTE-TDD (SC-FDMA, 1 RB, 5 MHz, 16-QAM)	X	43.98	109.51	31.08	6.02	65.0	± 9.6 %
UNI	- QAIVI)	Y	20.87	96.85	28.04		65.0	1
		T Z	100.00	126.58	36.04		65.0	
10233- CAF	LTE-TDD (SC-FDMA, 1 RB, 5 MHz, 64-QAM)	X	31.31	102.37	28.61	6.02	65.0	± 9.6 %
<u>OAI</u>	(AIVI)	Y	17.95	93.19	26.47		65.0	1
		Ż	65.78	117.38	33.18	<b></b>	65.0	
10234- CAF	LTE-TDD (SC-FDMA, 1 RB, 5 MHz, QPSK)	X	37.61	112.37	33.61	6.02	65.0	± 9.6 %
1-		Y	19.46	99.66	30.29		65.0	
		Z	60.59	124.57	37.59		65.0	
10235- CAF	LTE-TDD (SC-FDMA, 1 RB, 10 MHz, 16-QAM)	X	44.16	109.59	31.10	6.02	65.0	± 9.6 %
<del></del>		Y	20.90	96.88	28.05	1	65.0	
		Z	100.00	126.59	36.05		65.0	
10236- CAF	LTE-TDD (SC-FDMA, 1 RB, 10 MHz, 64-QAM)	X	31.57	102.49	28.64	6.02	65.0	±9.6 %
		Y	18.06	93.27	26.50		65.0	T
		│ Z	66.68	117.58	33.22		65.0	
10237- CAF	LTE-TDD (SC-FDMA, 1 RB, 10 MHz, QPSK)	X	40.98	114.23	34.22	6.02	65.0	± 9.6 %
		Y	20.43	100.76	30.72		65.0	
		Z	67.89	127.10	38.35		65.0	
10238-	LTE-TDD (SC-FDMA, 1 RB, 15 MHz,	X	44.02	109.54	31.08	6.02	65.0	± 9.6 %
	16-ΩAM)		1					
CAF	16-QAM)	Y	20.87	96.85	28.04		65.0	

10239- CAF	LTE-TDD (SC-FDMA, 1 RB, 15 MHz, 64-QAM)	Х	31.34	102.40	28.62	6.02	65.0	± 9.6 %
,		Υ	17.95	93.19	26.48		65.0	
		Z	65.90	117.43	33.19		65.0	
10240- CAF	LTE-TDD (SC-FDMA, 1 RB, 15 MHz, QPSK)	X	40.84	114.17	34.21	6.02	65.0	± 9.6 %
		Υ	20.37	100.72	30.70		65.0	
		Z	67.60	127.02	38.33		65.0	
10241- CAA	LTE-TDD (SC-FDMA, 50% RB, 1.4 MHz, 16-QAM)	Х	13.50	87.98	27.59	6.98	65.0	± 9.6 %
~~~		Υ	11.90	84.56	26.53		65.0	
		Z	14.12	90.28	28.72		65.0	
10242- CAA	LTE-TDD (SC-FDMA, 50% RB, 1.4 MHz, 64-QAM)	X	13.27	87.58	27.38	6.98	65.0	± 9.6 %
***************************************		Υ	11,12	83.03	25.85		65.0	
40040		Z	12.87	88.25	27.90		65.0	
10243- CAA	LTE-TDD (SC-FDMA, 50% RB, 1.4 MHz, QPSK)	Х	9.24	81.69	25.97	6,98	65.0	± 9.6 %
		Υ	9.29	80.98	25.85		65.0	
40044	LTC TDD (OO FD) (O	Z	9.97	84.60	27.47		65.0	
10244- CAC	LTE-TDD (SC-FDMA, 50% RB, 3 MHz, 16-QAM)	Х	10.07	81,06	21.15	3.98	65.0	±9.6%
		Y	9.37	79.84	21.15		65.0	
40045	1.TF TDD (0.0 FT) 1.1	Z	10.40	82.17	21.43		65.0	
10245- CAC	LTE-TDD (SC-FDMA, 50% RB, 3 MHz, 64-QAM)	Х	9.92	80.58	20.93	3.98	65.0	± 9.6 %
		Υ	9.29	79.47	20.97		65.0	
40040	LTE TOP (OO FOLIA FOR TO ON TO ON THE	Z	10.13	81.50	21.13		65.0	
10246- CAC	LTE-TDD (SC-FDMA, 50% RB, 3 MHz, QPSK)	X	9.36	82.64	21.70	3.98	65.0	± 9.6 %
		Y	8.42	80.73	21.28		65.0	
40045		Z	9.87	84.16	22.17		65.0	
10247- CAF	LTE-TDD (SC-FDMA, 50% RB, 5 MHz, 16-QAM)	Х	7.85	77.75	20.44	3.98	65.0	± 9.6 %
		Υ	7.56	76.79	20.29		65.0	
		Z	7.78	78.21	20.53		65.0	
10248- CAF	LTE-TDD (SC-FDMA, 50% RB, 5 MHz, 64-QAM)	X	7.84	77.28	20,24	3.98	65.0	± 9.6 %
		Υ	7.59	76.41	20.13		65.0	
		Z	7.72	77.63	20.29		65.0	
10249- CAF	LTE-TDD (SC-FDMA, 50% RB, 5 MHz, QPSK)	Х	10.16	84.10	22.78	3.98	65.0	± 9.6 %
· · · · · · · · · · · · · · · · · · ·		Υ	9.02	81.83	22.19		65.0	
10050		Z	11.03	86.34	23.62		65.0	
10250- CAF	LTE-TDD (SC-FDMA, 50% RB, 10 MHz, 16-QAM)	Х	8.66	79,41	22.21	3.98	65.0	± 9.6 %
		Υ	8.28	78.20	21.90		65.0	
40054	LITE TOD (OO EDIM FOR EDIM	Z	8.69	80.22	22.63		65.0	
10251- CAF	LTE-TDD (SC-FDMA, 50% RB, 10 MHz, 64-QAM)	Х	8.19	77.31	21.11	3.98	65.0	± 9.6 %
·····		Y	7.93	76.33	20.88		65.0	
10050	LITE TOD (OO FOLIA FOR FOLIA	Z	8.16	77.97	21.45	<u>.</u>	65.0	
10252- CAF	LTE-TDD (SC-FDMA, 50% RB, 10 MHz, QPSK)	Х	9.91	83.04	22.96	3.98	65.0	± 9.6 %
		Y	9.02	81.03	22.39		65.0	
10253- CAF	LTE-TDD (SC-FDMA, 50% RB, 15 MHz, 16-QAM)	Z X	10.55 8.10	85.09 76.42	23.89 20.99	3.98	65.0 65.0	± 9.6 %
<i>5/</i> ()	10 S(AIVI)	Υ	7.04	75.57	20.70		05.0	
		Z	7.91	75.57	20.78		65.0	
10254-	LTE-TDD (SC-FDMA, 50% RB, 15 MHz,		8.03	76.94	21.33	200	65.0	1000
CAF	64-QAM)	X	8.47	77.16	21.59	3.98	65.0	± 9.6 %
		Y	8.27	76.28	21.37		65.0	
		Ζ	8.42	77.71	21.94		65.0	

10255- CAF	LTE-TDD (SC-FDMA, 50% RB, 15 MHz, QPSK)	X	8.92	79.74	21.91	3.98	65.0	± 9.6 %
		Υ	8.44	78.38	21.54		65.0	
		Z	9.16	81.05	22.63		65.0	
10256- CAA	LTE-TDD (SC-FDMA, 100% RB, 1.4 MHz, 16-QAM)	Х	8.96	78.82	19.56	3.98	65.0	± 9.6 %
		Υ	8.66	78.38	19.92		65.0	
		Z	8.87	79.14	19.45		65.0	
10257- CAA	LTE-TDD (SC-FDMA, 100% RB, 1.4 MHz, 64-QAM)	X	8.76	78.15	19.23	3.98	65.0	± 9.6 %
		Υ	8.57	77.86	19.65		65.0	
		Z	8.54	78.21	19.01		65.0	
10258- CAA	LTE-TDD (SC-FDMA, 100% RB, 1.4 MHz, QPSK)	X	8.23	80.27	20.30	3.98	65.0	± 9.6 %
		Y	7.69	79.06	20.18		65.0	
10050	/ TE TEE (00 FEB. 4 4000/ PER 0.4 W.)	Z	8.13	80.56	20.22	0.00	65.0	
10259- CAC	LTE-TDD (SC-FDMA, 100% RB, 3 MHz, 16-QAM)	X	8.16	78.29	21.04	3.98	65.0	± 9.6 %
		Y	7.83	77.23	20.83		65.0	
40000		Z	8.14	78.91	21.27		65.0	
10260- CAC	LTE-TDD (SC-FDMA, 100% RB, 3 MHz, 64-QAM)	X	8.18	78.05	20.97	3.98	65.0	± 9.6 %
		Υ	7.89	77.07	20.79		65.0	
		Z	8.12	78.59	21.15		65.0	
10261- CAC	LTE-TDD (SC-FDMA, 100% RB, 3 MHz, QPSK)	X	9.70	83.10	22.69	3.98	65.0	± 9.6 %
		Y	8.75	81.03	22.13		65.0	
10000	1 1 1 1 1 1 1 1 1 1 1 1 1 1 1 1 1 1 1	Z	10.33	85.06	23.50	0.00	65.0	1000
10262- CAF	LTE-TDD (SC-FDMA, 100% RB, 5 MHz, 16-QAM)	Х	8.65	79.37	22.18	3.98	65.0	± 9.6 %
		Y	8.27	78.16	21.87		65.0	
		Z	8.68	80.17	22.59		65.0	
10263- CAF	LTE-TDD (SC-FDMA, 100% RB, 5 MHz, 64-QAM)	×	8.18	77.31	21.11	3.98	65.0	± 9.6 %
		Υ	7.93	76.34	20.88		65.0	
		Z	8.15	77.96	21.45		65.0	
10264- CAF	LTE-TDD (SC-FDMA, 100% RB, 5 MHz, QPSK)	X	9.85	82.90	22.89	3.98	65.0	± 9.6 %
		Υ	8.97	80.91	22.33		65.0	
		Z	10.47	84.92	23.82		65.0	
10265- CAF	LTE-TDD (SC-FDMA, 100% RB, 10 MHz, 16-QAM)	X	8.32	77.00	21.17	3.98	65.0	± 9.6 %
		Υ	8.10	76.11	20.95		65.0	
		Z	8.24	77.53	21.55		65.0	1
10266- CAF	LTE-TDD (SC-FDMA, 100% RB, 10 MHz, 64-QAM)	X	8.68	77.72	21.80	3.98	65.0	± 9.6 %
		Υ	8.45	76.80	21.57		65.0	
		Z	8.63	78.31	22.20	<u> </u>	65.0	
10267- CAF	LTE-TDD (SC-FDMA, 100% RB, 10 MHz, QPSK)	X	9.19	80.02	21.78	3.98	65.0	± 9.6 %
		Y	8.67	78.65	21.41	ļ	65.0	
		Z	9.48	81.42	22.54		65.0	
10268- CAF	LTE-TDD (SC-FDMA, 100% RB, 15 MHz, 16-QAM)	X	8.76	76.52	21.32	3.98	65.0	± 9.6 %
-		Y	8.60	75.79	21.15		65.0	
		Z	8.66	76.94	21.68	<u> </u>	65.0	
10269- CAF	LTE-TDD (SC-FDMA, 100% RB, 15 MHz, 64-QAM)	X	8.68	76.12	21.24	3.98	65.0	±9.6%
		Υ	8.54	75.43	21.08		65.0	<u> </u>
		Z	8.58	76.51	21.57		65.0	
10270- CAF	LTE-TDD (SC-FDMA, 100% RB, 15 MHz, QPSK)	X	8.76	77.59	20.98	3.98	65.0	± 9.6 %
		Y	8.48	76.66	20.76		65.0	
		Z	8.82	78.43	21.53		65.0	

10274- CAB	UMTS-FDD (HSUPA, Subtest 5, 3GPP Rel8.10)	Х	2.75	67.54	16.13	0.00	150.0	± 9.6 %
		Υ	2.59	65.84	14.97		150.0	1
******		Z	2.62	66.79	15.44		150.0	
10275- CAB	UMTS-FDD (HSUPA, Subtest 5, 3GPP Rel8.4)	X	1.98	71.72	17.77	0.00	150.0	±9.6%
		Υ	1.57	66.85	14.80		150.0	
		Z	1.68	68.85	15.99		150.0	
10277- CAA	PHS (QPSK)	Х	5,52	68.98	13.68	9.03	50.0	± 9.6 %
		Υ	6.18	70.61	15.13		50.0	
		Z	5.33	69.04	13.51		50.0	
10278- CAA	PHS (QPSK, BW 884MHz, Rolloff 0.5)	X	8.68	78.27	19.91	9.03	50.0	±9.6 %
		Υ	9.24	79.43	21.04		50.0	
10070		Z	9.06	79.61	20.36		50.0	
10279- CAA	PHS (QPSK, BW 884MHz, Rolloff 0.38)	Х	8.84	78.47	20.00	9.03	50.0	± 9.6 %
		Y	9.40	79.62	21.12		50.0	
40000	ODM40000 BQ1 BQ55 = ""	Z	9.21	79.79	20.45		50.0	
10290- AAB	CDMA2000, RC1, SO55, Full Rate	X	2,53	76.75	18.53	0.00	150.0	± 9.6 %
		Y	1.47	67.51	13.90		150.0	
40004	ODIMOSOS DOS COMOS	Z	1.65	70.41	15.02		150.0	
10291- AAB	CDMA2000, RC3, SO55, Full Rate	Х	1.44	74.15	17.52	0.00	150.0	± 9.6 %
		Υ	0.84	64.78	12.27	<u> </u>	150.0	
40000	001110000 000 0000 0000	Ζ	0.91	67.24	13.41		150.0	
10292- AAB	CDMA2000, RC3, SO32, Full Rate	X	2,94	86.43	22.66	0.00	150.0	± 9.6 %
		Υ	0.94	67.21	13.88		150.0	
40000		Z	1.25	72.55	16.26		150.0	
10293- AAB	CDMA2000, RC3, SO3, Full Rate	Х	8.52	104.26	28.75	0.00	150.0	± 9.6 %
		Y	1.19	70.50	15.89		150.0	
		Z	2.08	80,22	19.81		150.0	
10295- AAB	CDMA2000, RC1, SO3, 1/8th Rate 25 fr.	Х	9.77	81.63	23.08	9.03	50.0	± 9.6 %
		Y	9.82	81.44	23.46		50.0	
		Z	11.19	84.96	24.41		50.0	
10297- AAD	LTE-FDD (SC-FDMA, 50% RB, 20 MHz, QPSK)	Х	3.27	72.60	18.02	0.00	150.0	± 9.6 %
		Υ	2.80	69.13	16.02		150.0	
		Z	2.88	70.48	16.86		150.0	
10298- AAD	LTE-FDD (SC-FDMA, 50% RB, 3 MHz, QPSK)	X	2.28	73.12	17.57	0.00	150.0	± 9.6 %
		Υ	1.68	67.21	14.31		150.0	
10000	LITE EDD (OO FDIII FOO)	Z	1.73	69.06	15.02		150.0	
10299- AAD	LTE-FDD (SC-FDMA, 50% RB, 3 MHz, 16-QAM)	Х	5.83	80.69	19.80	0.00	150.0	± 9.6 %
		Y	3.42	72.22	16.49		150.0	
40000	LITE EDD (OO EDM) TOO TO TOO	Z	4.30	76.07	17.39		150.0	
10300- AAD	LTE-FDD (SC-FDMA, 50% RB, 3 MHz, 64-QAM)	X	3.42	71.78	15.52	0.00	150.0	± 9.6 %
		Y	2.69	67.85	13.82		150.0	
10301- AAA	IEEE 802.16e WIMAX (29:18, 5ms, 10MHz, QPSK, PUSC)	Z	2.73 5.57	68.87 67.67	13.61 18.57	4.17	150.0 80.0	± 9.6 %
, , , ,	TOWER, OR OR, FUOU)	Υ	5.78	67.00	10.57		00.0	
		Z	5.78	67.86	18.57		80.0	
10302- AAA	IEEE 802.16e WiMAX (29:18, 5ms, 10MHz, QPSK, PUSC, 3 CTRL symbols)	X	6.16	68.56 68.78	18.87 19.58	4.96	80.0 80.0	± 9.6 %
	Town 12, QLON, FUSU, SUTINE SYMDOIS)	Υ	6 20	60.54	40.00		00.0	
		Z	6.30	68,51	19.30		80.0	
		1 4	6.18	69.12	19.60		80.0	

10303-	IEEE 802.16e WIMAX (31:15, 5ms,	Х	6.02	68.90	19.67	4.96	80.0	± 9.6 %
AAA	10MHz, 64QAM, PUSC)	├ .,		00.0-	40.00			
		Y	6.17	68.65	19.39		80.0	
40004	IEEE 000 40 - W/MAN / /00 40 - E	Z	6.04	69.21	19.66	4 4	80.0	. 0.00
10304- AAA	IEEE 802.16e WiMAX (29:18, 5ms, 10MHz, 64QAM, PUSC)	Х	5.66	68.19	18.86	4.17	80.0	± 9.6 %
		Y	5.77	67.85	18.54		80.0	
		Z	5.66	68.44	18.81		80.0	
10305- AAA	IEEE 802.16e WiMAX (31:15, 10ms, 10MHz, 64QAM, PUSC, 15 symbols)	Х	7.03	75.37	23.25	6.02	50.0	± 9.6 %
		Υ	9.48	82.40	26.40		50.0	
		Z	9.45	83.47	26.75		50.0	
10306- AAA	IEEE 802.16e WIMAX (29:18, 10ms, 10MHz, 64QAM, PUSC, 18 symbols)	X	6.41	71.60	21.68	6.02	50.0	± 9.6 %
		Y	6.61	71.33	21.32		50.0	
10007		Z	6.53	72.26	21.74		50.0	
10307- AAA	IEEE 802.16e WiMAX (29:18, 10ms, 10MHz, QPSK, PUSC, 18 symbols)	Х	6.53	72.42	21.88	6.02	50.0	± 9.6 %
		Υ	6.71	72.00	21.44		50.0	
		Z	6.64	73.01	21.90		50.0	
10308- AAA	IEEE 802.16e WIMAX (29:18, 10ms, 10MHz, 16QAM, PUSC)	X	6.58	72.85	22.10	6.02	50.0	± 9.6 %
		Y	7.88	77.20	24.23		50.0	
		Z	6.72	73.52	22.14	,,,,	50.0	
10309- AAA	IEEE 802.16e WIMAX (29:18, 10ms, 10MHz, 16QAM, AMC 2x3, 18 symbols)	X	6.53	71.94	21.86	6.02	50.0	± 9.6 %
		Y	6.73	71.62	21.48		50.0	
		Z	6.64	72.61	21.93		50.0	
10310- AAA	IEEE 802.16e WIMAX (29:18, 10ms, 10MHz, QPSK, AMC 2x3, 18 symbols)	Х	6.43	71.87	21.71	6.02	50.0	± 9.6 %
		Y	6.62	71.53	21.32		50.0	
		Z	6.55	72.54	21.77		50.0	
10311- AAD	LTE-FDD (SC-FDMA, 100% RB, 15 MHz, QPSK)	Х	3.66	71.76	17.57	0.00	150.0	± 9.6 %
		Υ	3.14	68.49	15.73		150.0	
		Z	3.24	69.73	16.49		150.0	
10313- AAA	IDEN 1:3	Х	6.89	76.52	17.70	6.99	70.0	± 9.6 %
		Υ	6.61	75.87	17.81		70.0	
		Z	7.80	79.06	18.82		70.0	
10314- AAA	iDEN 1:6	X	8.95	82.07	22.06	10.00	30.0	± 9.6 %
		Υ	7.91	79.82	21.63		30.0	
		Z	10.67	86.11	23.72		30.0	
10315- AAB	IEEE 802.11b WiFi 2.4 GHz (DSSS, 1 Mbps, 96pc duty cycle)	Х	1.22	66.52	17.02	0.17	150.0	± 9.6 %
		Υ	1.11	63.83	14.85		150.0	
		Z	1.15	65.06	15.82		150.0	
10316- AAB	IEEE 802.11g WiFi 2.4 GHz (ERP- OFDM, 6 Mbps, 96pc duty cycle)	X	4.79	67.26	16.63	0.17	150.0	± 9.6 %
		Y	4.77	66.71	16.27		150.0	
		Z	4.69	67.06	16.44	<u> </u>	150.0	
10317- AAC	IEEE 802.11a WiFi 5 GHz (OFDM, 6 Mbps, 96pc duty cycle)	Х	4.79	67.26	16.63	0.17	150.0	± 9.6 %
		Y	4.77	66.71	16.27		150.0	
		Z	4.69	67.06	16.44		150.0	
10400- AAD	IEEE 802.11ac WiFi (20MHz, 64-QAM, 99pc duty cycle)	×	4.91	67.58	16.59	0.00	150.0	± 9.6 %
		Υ	4.87	66.94	16.16		150.0	
		Z	4.77	67.27	16.35		150.0	
10401- AAD	IEEE 802.11ac WiFi (40MHz, 64-QAM, 99pc duty cycle)	X	5.51	67.53	16.59	0.00	150.0	± 9.6 %
		Υ	5.48	67.02	16.26		150.0	
		Z	5.43	67.39	16.46		150.0	

10402- AAD	IEEE 802.11ac WiFi (80MHz, 64-QAM, 99pc duty cycle)	Х	5.82	68.12	16.73	0.00	150.0	± 9.6 %
		Υ	5.79	67.61	16.40		150.0	
		Z	5.71	67.82	16.52		150.0	-
10403- AAB	CDMA2000 (1xEV-DO, Rev. 0)	Х	2.53	76.75	18.53	0.00	115.0	± 9.6 %
		Υ	1.47	67.51	13.90		115.0	W. Carlotte
		Z	1.65	70.41	15.02	Ĭ	115.0	
10404- AAB	CDMA2000 (1xEV-DO, Rev. A)	Х	2.53	76.75	18,53	0.00	115.0	±9.6 %
		Υ	1.47	67.51	13.90		115.0	
		Z	1.65	70.41	15.02		115.0	
10406- AAB	CDMA2000, RC3, SO32, SCH0, Full Rate	X	100.00	121.33	30.70	0.00	100.0	± 9.6 %
		Υ	17.68	98.28	25.62		100.0	
40440		Z	100.00	119.36	29.52		100.0	
10410- AAF	LTE-TDD (SC-FDMA, 1 RB, 10 MHz, QPSK, UL Subframe=2,3,4,7,8,9, Subframe Conf=4)	X	100,00	117.12	29.14	3.23	80.0	± 9.6 %
	··-	Υ	100.00	119.43	30.56		80.0	
40445		Z	100.00	119.33	29.99		80.0	
10415- AAA	IEEE 802,11b WiFi 2.4 GHz (DSSS, 1 Mbps, 99pc duty cycle)	X	1.05	64.70	16.09	0.00	150.0	± 9.6 %
		Y	0.96	62.34	13.96		150.0	
10110		Z	1.00	63.43	14.88		150.0	
10416- AAA	IEEE 802.11g WiFi 2.4 GHz (ERP- OFDM, 6 Mbps, 99pc duty cycle)	Х	4.70	67.17	16.53	0.00	150.0	± 9.6 %
		Y	4.65	66.53	16.09		150.0	
40447		Z	4.59	66.90	16.28		150.0	
10417- AAB	IEEE 802.11a/h WiFi 5 GHz (OFDM, 6 Mbps, 99pc duty cycle)	X	4.70	67.17	16.53	0.00	150.0	± 9.6 %
		Υ	4.65	66.53	16.09		150.0	
40440	1=== 0.00	Ζ	4.59	66.90	16.28		150.0	
10418- AAA	IEEE 802.11g WiFi 2.4 GHz (DSSS- OFDM, 6 Mbps, 99pc duty cycle, Long preambule)	Х	4.69	67.33	16.54	0.00	150.0	± 9.6 %
		Υ	4.64	66.65	16.08		150.0	
		Z	4.57	67.05	16.29		150.0	
10419- AAA	IEEE 802.11g WiFi 2.4 GHz (DSSS- OFDM, 6 Mbps, 99pc duty cycle, Short preambule)	Х	4.71	67.28	16.55	0.00	150.0	± 9.6 %
		Υ	4.66	66.62	16.10		150.0	
		Z	4.60	67.00	16.30		150.0	
10422- AAB	IEEE 802.11n (HT Greenfield, 7.2 Mbps, BPSK)	Х	4.83	67.27	16.55	0.00	150.0	± 9.6 %
		Υ	4.79	66.64	16.13		150.0	
		Z	4.72	67.01	16.31		150.0	
10423- AAB	IEEE 802.11n (HT Greenfield, 43.3 Mbps, 16-QAM)	Х	5.04	67.66	16.69	0.00	150.0	± 9.6 %
		Υ	5.01	67.04	16.28		150.0	
1010:		Z	4.90	67.36	16.44		150.0	
10424- AAB	IEEE 802.11n (HT Greenfield, 72.2 Mbps, 64-QAM)	Х	4.95	67.60	16.66	0.00	150.0	±9.6%
		Y	4.91	66.97	16.23		150.0	
40.405	JEET 000 // " = 0	Z	4.82	67.30	16.41		150.0	
10425- AAB	IEEE 802.11n (HT Greenfield, 15 Mbps, BPSK)	X	5.50	67.84	16.74	0.00	150.0	± 9.6 %
		Y	5.49	67.38	16.43		150.0	
40400	IEEE 000 44 // IEE	Z	5.41	67.63	16.57		150.0	
10426- AAB	IEEE 802.11n (HT Greenfield, 90 Mbps, 16-QAM)	X	5.52	67.88	16.76	0.00	150.0	± 9.6 %
	144	Υ	5.51	67.41	16.44		150.0	
		Z	5.41	67.63	16.57		150.0	

10427- AAB	IEEE 802.11n (HT Greenfield, 150 Mbps, 64-QAM)	Х	5.54	67.91	16.77	0.00	150.0	± 9.6 %
.v.n	VT-SCAIVI)	Y	5.52	67.43	16.44		150.0	
		Z	5.42	67.62	16.56		150.0	
10430-	LTE-FDD (OFDMA, 5 MHz, E-TM 3.1)	X	4.52	71.31	18.76	0.00	150.0	± 9.6 %
AAD	LTE-FDD (OFDINA, 5 MILZ, E-TWI 5.1)					0.00		± 9.0 /6
		Y	4.32	69.77	17.85		150.0	
		Z	4.28	70.66	18.14		150.0	
10431- AAD	LTE-FDD (OFDMA, 10 MHz, E-TM 3.1)	Х	4,46	67.83	16.68	0.00	150.0	± 9.6 %
		Υ	4.39	67.02	16.13		150.0	
		Z	4.30	67.47	16.32		150.0	
10432- AAC	LTE-FDD (OFDMA, 15 MHz, E-TM 3.1)	×	4.74	67.68	16.66	0.00	150.0	± 9.6 %
		Υ	4.69	66.98	16.18		150.0	
		Z	4.59	67.35	16.37		150.0	
10433- AAC	LTE-FDD (OFDMA, 20 MHz, E-TM 3.1)	Х	4.97	67.65	16.69	0.00	150.0	± 9.6 %
		Y	4.93	67.02	16.26		150.0	
		Z	4.83	67.34	16.43		150.0	
10434- AAA	W-CDMA (BS Test Model 1, 64 DPCH)	Х	4.66	72.23	18.86	0.00	150.0	± 9.6 %
		Υ	4,38	70.37	17.81		150.0	
		Z	4.38	71.47	18.13		150.0	
10435- AAF	LTE-TDD (SC-FDMA, 1 RB, 20 MHz, QPSK, UL Subframe=2,3,4,7,8,9)	X	100.00	116.95	29.06	3.23	80.0	± 9.6 %
		Y	100.00	119.28	30.50		80.0	
		Z	100.00	119.16	29.91		80.0	
10447- AAD	LTE-FDD (OFDMA, 5 MHz, E-TM 3.1, Clipping 44%)	Х	3.81	68.11	16.36	0.00	150.0	± 9.6 %
		Y	3.69	66.93	15.60		150.0	
		Z	3.61	67.54	15.77		150.0	
10448- AAD	LTE-FDD (OFDMA, 10 MHz, E-TM 3.1, Clippin 44%)	X	4.28	67.62	16.54	0.00	150.0	± 9.6 %
7010	Oliophi 1770	Y	4.20	66.78	15.97		150.0	
		Ż	4.13	67.25	16.18		150.0	
10449- AAC	LTE-FDD (OFDMA, 15 MHz, E-TM 3.1, Cliping 44%)	X	4.52	67.52	16.57	0.00	150.0	± 9.6 %
7010	Onping 1170	Y	4.46	66.78	16.07	<u> </u>	150.0	-
		Z	4.39	67.18	16.27	 	150.0	
10450- AAC	LTE-FDD (OFDMA, 20 MHz, E-TM 3.1, Clipping 44%)	X	4.69	67.43	16.56	0.00	150.0	± 9.6 %
7010	Outpoint 1170/	İΥ	4.64	66.74	16.10		150.0	
		Z	4.58	67.10	16.28		150.0	
10451- AAA	W-CDMA (BS Test Model 1, 64 DPCH, Clipping 44%)	X	3.77	68.52	16.20	0.00	150.0	± 9.6 %
		Y	3.62	67.16	15.35		150.0	
		Ż	3.52	67.79	15.46	1	150.0	<u> </u>
10456- AAB	IEEE 802.11ac WiFi (160MHz, 64-QAM, 99pc duty cycle)	X	6,36	68.45	16.90	0.00	150.0	± 9.6 %
		TY	6.35	68.04	16.63		150.0	
		Ż	6.26	68.19	16.72		150.0	
10457- AAA	UMTS-FDD (DC-HSDPA)	X	3.87	65.81	16.29	0.00	150.0	± 9.6 %
		Y	3.82	65.17	15.81	1	150.0	
		Ż	3.80	65.53	16.00	1	150.0	
10458- AAA	CDMA2000 (1xEV-DO, Rev. B, 2 carriers)	X	4.22	71.17	18.26	0.00	150.0	± 9.6 %
, , , , , , , , , , , , , , , , , , , ,	3	Y	3.94	69.22	17.15		150.0	-
		Ż	4.01	70.71	17.59	1	150.0	1
10459-					18.33	0.00	150.0	± 9.6 %
	CDMA2000 (1xEV-DO, Rev. B, 3	X	5.26	68.17	10.55	0.00	100.0	1 20.0 %
10459- AAA	CDMA2000 (1xEV-DO, Rev. B, 3 carriers)	X	5.26	67.29	17.83	0.00	150.0	20.0 %

10460- AAA	UMTS-FDD (WCDMA, AMR)	Х	1.33	76.50	20.68	0.00	150.0	± 9.6 %
		Υ	0.81	66.18	14.61		150.0	
		Z	0.95	69.86	16.92		150.0	
10461- AAA	LTE-TDD (SC-FDMA, 1 RB, 1.4 MHz, QPSK, UL Subframe=2,3,4,7,8,9)	Х	100.00	120.53	30.78	3.29	80.0	± 9.6 %
		Y	100.00	120.99	31.37		80.0	
		Z	100.00	124.03	32.20		80.0	
104 6 2- AAA	LTE-TDD (SC-FDMA, 1 RB, 1.4 MHz, 16-QAM, UL Subframe=2,3,4,7,8,9)	X	100.00	105.89	23.78	3.23	80.0	± 9.6 %
		Y	68.65	104.80	24.72		80.0	
40400	LTE TOD (OO EDMA 4 DD 4 4 AM)	Z	100.00	107.80	24.46		80.0	
10463- AAA	LTE-TDD (SC-FDMA, 1 RB, 1.4 MHz, 64-QAM, UL Subframe=2,3,4,7,8,9)	X	34.22	92.48	19.99	3.23	80.0	± 9.6 %
		Y	20.78	89.39	20.30		80.0	
10464-	LTE TOD (CC FOMA 4 DD O MU)	Z	100.00	104.65	22.95		80.0	
AAB	LTE-TDD (SC-FDMA, 1 RB, 3 MHz, QPSK, UL Subframe=2,3,4,7,8,9)	X	100.00	118.59	29.74	3.23	80.0	± 9.6 %
		Y	100.00	119.30	30.44		80.0	
10465	LTE TOD (SC EDMA 4 DD QAME 40	Z	100.00	122.02	31.12	0.55	80.0	
10465- AAB	LTE-TDD (SC-FDMA, 1 RB, 3 MHz, 16- QAM, UL Subframe=2,3,4,7,8,9)	X	100.00	105.43	23.55	3.23	80.0	± 9.6 %
		Y	36.42	97.15	22.76		80.0	
40400	LTE TOD (OO FDAM A DD O M)	Z	100.00	107.28	24.20		80.0	
10466- AAB	LTE-TDD (SC-FDMA, 1 RB, 3 MHz, 64- QAM, UL Subframe=2,3,4,7,8,9)	X	17.89	85.74	18.15	3.23	80.0	± 9.6 %
		Y	13.99	84.78	18.93		80.0	
10107	LTE TOP (CO FOMA 4 DD 5 MI)	Z	100.00	104.18	22.73		80.0	
10467- AAE	LTE-TDD (SC-FDMA, 1 RB, 5 MHz, QPSK, UL Subframe=2,3,4,7,8,9)	X	100.00	118.79	29.83	3.23	80.0	± 9.6 %
		Y	100.00	119.47	30.52		80.0	
40400	LITE TOP (00 FD)	Z	100.00	122.25	31.22		80.0	
10468- AAE	LTE-TDD (SC-FDMA, 1 RB, 5 MHz, 16- QAM, UL Subframe=2,3,4,7,8,9)	Х	100.00	105.55	23.61	3.23	80.0	± 9.6 %
		Y	42.04	98.90	23.22		80.0	
40400	1.75 700 (00 500)	Z	100.00	107.44	24.27		80.0	
10469- AAE	LTE-TDD (SC-FDMA, 1 RB, 5 MHz, 64- QAM, UL Subframe=2,3,4,7,8,9)	×	18,42	86.04	18.22	3.23	80.0	± 9.6 %
		Υ	14.20	84.95	18.97		80.0	
40.180		Z	100.00	104.18	22.73		80.0	
10470- AAE	LTE-TDD (SC-FDMA, 1 RB, 10 MHz, QPSK, UL Subframe=2,3,4,7,8,9)	Х	100.00	118.81	29.83	3.23	80.0	± 9.6 %
		Υ	100.00	119.49	30.52		80.0	
40474		Z	100.00	122.27	31.22		80.0	
10471- AAE	LTE-TDD (SC-FDMA, 1 RB, 10 MHz, 16- QAM, UL Subframe=2,3,4,7,8,9)	Х	100.00	105.50	23.58	3,23	80.0	± 9.6 %
		Y	42.06	98.87	23.20		80.0	
10472-	LITE TOD (OC EDMA 4 DD 40 ML) 04	Z	100.00	107.39	24.25		80.0	<u> </u>
AAE	LTE-TDD (SC-FDMA, 1 RB, 10 MHz, 64- QAM, UL Subframe=2,3,4,7,8,9)	Х	18.24	85.92	18.18	3.23	80.0	± 9.6 %
		Y	14.18	84.92	18.95		80.0	
10473-	LITE TOD (SO FOMM 4 DD 45 MILE	Z	100.00	104.13	22.70		80.0	
AAE	LTE-TDD (SC-FDMA, 1 RB, 15 MHz, QPSK, UL Subframe=2,3,4,7,8,9)	X	100.00	118.78	29.81	3.23	80.0	±9.6 %
		Y	100.00	119.47	30.51		80.0	
10474	LIE TOD (OO FDMA 4 DD 47 III)	Z	100.00	122.24	31.21		80.0	
10474- AAE	LTE-TDD (SC-FDMA, 1 RB, 15 MHz, 16- QAM, UL Subframe=2,3,4,7,8,9)	Χ	100.00	105.51	23.58	3.23	80.0	± 9.6 %
		Υ	41.44	98.71	23.16		80.0	
40475	LITE TOP (OO SOLA A SECTION	Z	100.00	107.39	24.25		80.0	
10475- AAE	LTE-TDD (SC-FDMA, 1 RB, 15 MHz, 64- QAM, UL Subframe=2,3,4,7,8,9)	×	18.00	85.79	18.14	3,23	80.0	± 9.6 %
		Υ	14.03	84.82	18.92		80.0	
		Ζ	100.00	104.14	22.70		80.0	

10477-	LTE-TDD (SC-FDMA, 1 RB, 20 MHz, 16-	Х	100.00	105.36	23.51	3.23	80.0	± 9.6 %
AAF	QAM, UL Subframe=2,3,4,7,8,9)		07.47	07.45	00.00		90.0	
		Y Z	37.47	97.45	22.82		80.0	
10470	LECTOD (CC CDMA 4 DD 20 MUz 64		100.00	107.23	24.17	2 22	80.0	1069/
10478- AAF	LTE-TDD (SC-FDMA, 1 RB, 20 MHz, 64- QAM, UL Subframe=2,3,4,7,8,9)	Х	17.45	85.46	18.04	3.23	80.0	± 9.6 %
		Υ	13.87	84.66	18.87		80.0	
		Z	100.00	104.09	22.68		80.0	
10479- AAA	LTE-TDD (SC-FDMA, 50% RB, 1.4 MHz, QPSK, UL Subframe=2,3,4,7,8,9)	Х	19.39	97.98	26.98	3.23	80.0	± 9.6 %
		Υ	9.97	87.11	23.93		80.0	
		Z	31.86	106.57	29.32		80.0	
10480- AAA	LTE-TDD (SC-FDMA, 50% RB, 1.4 MHz, 16-QAM, UL Subframe=2,3,4,7,8,9)	Х	21.21	93.58	24.05	3.23	80.0	±9.6%
		Υ	10.89	84.18	21.64		80.0	
		Z	36.29	101.38	25.98		80.0	
10481- AAA	LTE-TDD (SC-FDMA, 50% RB, 1.4 MHz, 64-QAM, UL Subframe=2,3,4,7,8,9)	Х	17.21	89.86	22.63	3.23	80.0	± 9.6 %
		Y	9.94	82.29	20.73		80.0	
	Washington and the state of the	Z	25.83	95.66	24.06		80.0	
10482- AAB	LTE-TDD (SC-FDMA, 50% RB, 3 MHz, QPSK, UL Subframe=2,3,4,7,8,9)	X	7.29	82.03	20.94	2,23	80.0	± 9.6 %
		Υ	4.92	75.71	18.70		80.0	
 ,		Z	6.76	81.31	20.47		80.0	
10483- AAB	LTE-TDD (SC-FDMA, 50% RB, 3 MHz, 16-QAM, UL Subframe=2,3,4,7,8,9)	Х	10.85	84.57	21.63	2.23	80.0	± 9.6 %
		Υ	7.87	79.68	20.28		80.0	
		Z	11.75	85.89	21.77		80.0	
10484- AAB	LTE-TDD (SC-FDMA, 50% RB, 3 MHz, 64-QAM, UL Subframe=2,3,4,7,8,9)	X	9.90	83.05	21.15	2.23	80.0	± 9.6 %
, , , , _	0: 0: 111, 02 000111110 2 01111, 0107	Υ	7.49	78.74	19.95		80.0	
		Z	10.27	83.81	21.11		80.0	
10485- AAE	LTE-TDD (SC-FDMA, 50% RB, 5 MHz, QPSK, UL Subframe=2,3,4,7,8,9)	X	7.24	82.21	21.64	2.23	80.0	± 9.6 %
7014	Qt Ort, OE Oddinano E,o, 1,1,0,0/	Y	5.20	76.44	19.53		80.0	
		Ż	6.79	81.80	21.44		80.0	
10486- AAE	LTE-TDD (SC-FDMA, 50% RB, 5 MHz, 16-QAM, UL Subframe=2,3,4,7,8,9)	X	5.34	74.77	18.72	2.23	80.0	± 9.6 %
7012	10 00 1111 011 0110 110 110	Y	4.58	71.87	17.58		80.0	
·		Z	5.06	74.40	18.37		80.0	
10487- AAE	LTE-TDD (SC-FDMA, 50% RB, 5 MHz, 64-QAM, UL Subframe=2,3,4,7,8,9)	X	5.26	74.21	18.50	2.23	80.0	± 9.6 %
701	0 / 30 (11) 02 Odbitatilo 2,0,11,1,0,0)	Y	4.59	71.54	17.46		80.0	
		Z	4.97	73.79	18.13		80.0	
10488- AAE	LTE-TDD (SC-FDMA, 50% RB, 10 MHz, QPSK, UL Subframe=2,3,4,7,8,9)	X	6.65	79.53	21.12	2.23	80.0	± 9.6 %
		Y	5.36	75.42	19.52		80.0	
		Z	6.19	79.05	21.03		80.0	
10489- AAE	LTE-TDD (SC-FDMA, 50% RB, 10 MHz, 16-QAM, UL Subframe=2,3,4,7,8,9)	X	5.18	73.29	18.99	2.23	80.0	± 9.6 %
		TY	4.74	71.24	18.12		80.0	
		Ż	4.94	73.02	18.87		80.0	
10490- AAE	LTE-TDD (SC-FDMA, 50% RB, 10 MHz, 64-QAM, UL Subframe=2,3,4,7,8,9)	X	5.20	72.84	18.84	2.23	80.0	± 9.6 %
<u> </u>		Y	4.81	70.96	18.04		80.0	
		Z	4.98	72.63	18.73		80.0	
10491- AAE	LTE-TDD (SC-FDMA, 50% RB, 15 MHz, QPSK, UL Subframe=2,3,4,7,8,9)	X	6.09	76.27	20.02	2.23	80.0	± 9.6 %
·		Y	5.32	73.47	18.88		80.0	
		Z	5.74	75.88	19.98		80.0	
10492- AAE	LTE-TDD (SC-FDMA, 50% RB, 15 MHz, 16-QAM, UL Subframe=2,3,4,7,8,9)	X	5.29	71.86	18.63	2.23	80.0	± 9.6 %
	, ,, ,, and and the control of the c			+	 	+	+	
AAL		Y	5.01	70.36	17.98	1	80.0	1

ES3DV3-SN:3287

10493- AAE	LTE-TDD (SC-FDMA, 50% RB, 15 MHz, 64-QAM, UL Subframe=2,3,4,7,8,9)	Х	5.33	71.59	18.55	2.23	80.0	± 9.6 %
		Υ	5.07	70.18	17.93		80.0	
		Ż	5,12	71.37	18.48		80.0	
10494- AAF	LTE-TDD (SC-FDMA, 50% RB, 20 MHz, QPSK, UL Subframe=2,3,4,7,8,9)	Х	7.00	78.56	20.67	2,23	80.0	± 9.6 %
		7	5.85	75.11	19.32		80.0	
		Z	6.51	77.97	20.58		80.0	
10495- AAF	LTE-TDD (SC-FDMA, 50% RB, 20 MHz, 16-QAM, UL Subframe=2,3,4,7,8,9)	Х	5.43	72.52	18.88	2.23	80.0	± 9.6 %
		Υ	5.10	70.90	18.18		80.0	
		Z	5.18	72.18	18.80		80.0	
10496- AAF	LTE-TDD (SC-FDMA, 50% RB, 20 MHz, 64-QAM, UL Subframe=2,3,4,7,8,9)	×	5.43	71.99	18.72	2.23	80.0	± 9.6 %
·		Υ	5.15	70.54	18.08		80.0	
		Z	5.20	71.70	18.65		80.0	
10497- AAA	LTE-TDD (SC-FDMA, 100% RB, 1.4 MHz, QPSK, UL Subframe=2,3,4,7,8,9)	Х	5.92	78.88	19.20	2.23	80.0	± 9.6 %
		Υ	4.08	73.19	17.18		80.0	
		Z	5.11	76.97	18.12		80.0	
10498- AAA	LTE-TDD (SC-FDMA, 100% RB, 1.4 MHz, 16-QAM, UL Subframe=2,3,4,7,8,9)	X	4.00	70.80	15.33	2.23	80.0	± 9.6 %
		Υ	3.45	68.39	14.47		80.0	
		Z	3.24	68.34	13.80		80.0	
10499- AAA	LTE-TDD (SC-FDMA, 100% RB, 1.4 MHz, 64-QAM, UL Subframe=2,3,4,7,8,9)	Х	3.89	70.09	14.92	2.23	80.0	± 9.6 %
		Y	3.42	67.98	14.18		80.0	
		Z	3.10	67.51	13.31		80.0	
10500- _AAB	LTE-TDD (SC-FDMA, 100% RB, 3 MHz, QPSK, UL Subframe=2,3,4,7,8,9)	X	6.64	80.28	21.17	2.23	80.0	± 9.6 %
		Υ	5.11	75.52	19.37		80.0	<u> </u>
		Ζ	6.26	79.98	21.06		80.0	
10501- AAB	LTE-TDD (SC-FDMA, 100% RB, 3 MHz, 16-QAM, UL Subframe=2,3,4,7,8,9)	Х	5.23	73.99	18.74	2.23	80.0	± 9.6 %
		Y	4.64	71.50	17.74		80.0	
		Z	4.99	73.73	18.51		80.0	
10502- AAB	LTE-TDD (SC-FDMA, 100% RB, 3 MHz, 64-QAM, UL Subframe=2,3,4,7,8,9)	Х	5.24	73.65	18.58	2.23	80.0	± 9.6 %
		Υ	4.68	71.29	17.63		80.0	
		Z	5.01	73.41	18.34		80.0	
10503- AAE	LTE-TDD (SC-FDMA, 100% RB, 5 MHz, QPSK, UL Subframe=2,3,4,7,8,9)	X	6.55	79.28	21.02	2.23	80.0	± 9.6 %
		Y	5.29	75.23	19.44		80.0	
40504	LITE TOP (OC POME)	Z	6.10	78.82	20.93		80.0	
10504- AAE	LTE-TDD (SC-FDMA, 100% RB, 5 MHz, 16-QAM, UL Subframe=2,3,4,7,8,9)	X	5.15	73.20	18.93	2.23	80.0	± 9.6 %
		Y	4.72	71.16	18.07		80.0	
40E0E	LTE TOD (OO FOLAL 1000)	Z	4.91	72.93	18.81		80.0	
10505- AAE	LTE-TDD (SC-FDMA, 100% RB, 5 MHz, 64-QAM, UL Subframe=2,3,4,7,8,9)	X	5.17	72.74	18.78	2.23	80.0	±9.6%
		Y	4.79	70.88	17.99		80.0	
10500	LITE TOD (CO FDM: 4000) DB (C	Z	4.95	72,53	18.68		80.0	
10506- AAE	LTE-TDD (SC-FDMA, 100% RB, 10 MHz, QPSK, UL Subframe=2,3,4,7,8,9)	X	6.92	78.38	20.59	2.23	80.0	± 9.6 %
		Y	5.80	74.97	19.25		80.0	
10507	LTE TDD (00 FDM4 4000) 55 46	Z	6.45	77.80	20.51		80.0	
10507- AAE	LTE-TDD (SC-FDMA, 100% RB, 10 MHz, 16-QAM, UL Subframe=2,3,4,7,8,9)	X	5.40	72.45	18.84	2.23	80.0	± 9.6 %
		 					4	
		Y	5.08	70.84	18.14		80.0	}

10508- AAE	LTE-TDD (SC-FDMA, 100% RB, 10 MHz, 64-QAM, UL	X	5.41	71.92	18.67	2.23	80.0	± 9.6 %
	Subframe=2,3,4,7,8,9)	,	E 40	70.47	40.04		000	
		Y	5.13	70.47	18.04		80.0	
10509-	LTE-TDD (SC-FDMA, 100% RB, 15	Z	5.18 6.58	71.63 75.63	18.60 19.59	2.23	80.0 80.0	LO 6 9/
AAE	MHz, QPSK, UL Subframe=2,3,4,7,8,9)					2.23		± 9.6 %
		Y	5.87	73.25	18.62		80.0	
10510-	LTE-TDD (SC-FDMA, 100% RB, 15	Z	6.22 5.77	75.16 71.69	19.53 18.60	2.23	80.0 80.0	± 9.6 %
AAE	MHz, 16-QAM, UL Subframe=2,3,4,7,8,9)	^	5,11	71.09	10.00	2.23	60.0	± 9.0 %
		Y	5.53	70.43	18.05		80.0	
***************************************		Z	5.54	71.36	18.54		80.0	
10511- AAE	LTE-TDD (SC-FDMA, 100% RB, 15 MHz, 64-QAM, UL Subframe=2,3,4,7,8,9)	X	5.76	71.27	18.48	2.23	80.0	± 9.6 %
		Y	5.55	70.11	17.98		80.0	
		Z	5.55	70.97	18,43		80.0	
10512- AAF	LTE-TDD (SC-FDMA, 100% RB, 20 MHz, QPSK, UL Subframe=2,3,4,7,8,9)	X	7.41	78.14	20.36	2,23	80.0	± 9.6 %
		Υ	6.29	75.00	19.14		80.0	
		Z	6.91	77.49	20.25		80.0	
10513- AAF	LTE-TDD (SC-FDMA, 100% RB, 20 MHz, 16-QAM, UL Subframe=2,3,4,7,8,9)	Х	5.76	72.30	18.82	2.23	80.0	± 9.6 %
		Υ	5.46	70.89	18.20		80.0	
		Z	5.50	71.88	18.73		80.0	
10514- AAF	LTE-TDD (SC-FDMA, 100% RB, 20 MHz, 64-QAM, UL Subframe=2,3,4,7,8,9)	X	5.67	71.64	18.62	2.23	80.0	± 9.6 %
		Υ	5.42	70.37	18.07		80.0	
		Z	5.44	71.27	18.55		80.0	
10515- AAA	IEEE 802.11b WiFi 2.4 GHz (DSSS, 2 Mbps, 99pc duty cycle)	X	1.02	65.05	16.27	0.00	150.0	± 9.6 %
		Υ	0.92	62.47	13.97		150.0	
		Z	0.96	63.65	14.96		150.0	
10516- AAA	IEEE 802.11b WiFi 2.4 GHz (DSSS, 5.5 Mbps, 99pc duty cycle)	X	2.27	97.97	29.12	0.00	150.0	± 9.6 %
		Y	0.48	66.91	14.54	<u> </u>	150.0	
40547	JEEE 000 445 WIELO 4 OLE /D000 44	Z	0.71	74.58	19.09	0.00	150.0	1000
10517- AAA	IEEE 802.11b WiFi 2.4 GHz (DSSS, 11 Mbps, 99pc duty cycle)	X	0.95	69.11	18.10	0.00	150.0 150.0	± 9.6 %
		Z	0.76	63.96 66.01	14.22 15.81		150.0	
10518- AAB	IEEE 802.11a/h WiFi 5 GHz (OFDM, 9 Mbps, 99pc duty cycle)	X	0.83 4.70	67.26	16.52	0.00	150.0	± 9.6 %
***************************************		Y	4.65	66.61	16.07		150.0	
		Z	4.58	66.98	16.26		150.0	
10519- AAB	IEEE 802.11a/h WiFi 5 GHz (OFDM, 12 Mbps, 99pc duty cycle)	Х	4.92	67.55	16.65	0.00	150.0	± 9.6 %
		Y	4.88	66.92	16.23	<u> </u>	150.0	
	1999 000 44 9 000 9	Z	4.78	67.24	16.39		150.0	
10520- AAB	IEEE 802.11a/h WiFi 5 GHz (OFDM, 18 Mbps, 99pc duty cycle)	X	4.77	67.56	16.60	0.00	150.0	± 9.6 %
*****		Y	4.73	66.89	16.14		150.0	-
10521- AAB	IEEE 802.11a/h WiFi 5 GHz (OFDM, 24 Mbps, 99pc duty cycle)	X	4.63 4.71	67.21 67.58	16.32 16.60	0.00	150.0 150.0	± 9.6 %
· • · · ·		TY	4.66	66.89	16.12	1	150.0	
		Z	4.57	67.22	16.30		150.0	
10522- AAB	IEEE 802.11a/h WiFi 5 GHz (OFDM, 36 Mbps, 99pc duty cycle)	X	4.75	67.52	16.61	0.00	150.0	± 9.6 %
		Υ	4.70	66.83	16.14		150.0	
		Z	4.62	67.26	16.37	1	150.0	1

ES3DV3-- SN:3287

10523- AAB	IEEE 802.11a/h WiFi 5 GHz (OFDM, 48 Mbps, 99pc duty cycle)	Х	4.62	67.46	16.49	0.00	150.0	± 9.6 %
	inapo, copo daty cycle)	Y	4.57	66.74	16.00		150.0	
		Ż	4.50	67.13	16.21		150.0	
10524- AAB	IEEE 802.11a/h WiFi 5 GHz (OFDM, 54 Mbps, 99pc duty cycle)	X	4.70	67.49	16.61	0.00	150.0	± 9.6 %
		Y	4.65	66.81	16.14		150.0	
		Z	4.57	67.19	16.34		150.0	
10525- AAB	IEEE 802.11ac WiFi (20MHz, MCS0, 99pc duty cycle)	Х	4.66	66.53	16.20	0.00	150.0	± 9.6 %
••••		Υ	4.60	65.83	15.72		150.0	
		Z	4.54	66.22	15.93		150.0	
10526- AAB	IEEE 802.11ac WiFi (20MHz, MCS1, 99pc duty cycle)	Х	4.87	66.95	16.34	0.00	150.0	± 9.6 %
		Υ	4.81	66.24	15.87		150.0	
		Z	4.73	66.61	16.08		150.0	
10527- AAB	IEEE 802.11ac WiFi (20MHz, MCS2, 99pc duty cycle)	Х	4.78	66.94	16.31	0.00	150.0	± 9.6 %
		Υ	4.72	66.21	15.82		150.0	
		Z	4.64	66.58	16.02		150.0	
10528- AAB	IEEE 802.11ac WiFi (20MHz, MCS3, 99pc duty cycle)	Х	4.80	66.96	16.34	0.00	150.0	± 9.6 %
		Y	4.74	66.23	15.85		150.0	
40=00		Z	4.66	66.60	16.06		150.0	
10529- AAB	IEEE 802.11ac WiFi (20MHz, MCS4, 99pc duty cycle)	Х	4.80	66.96	16.34	0.00	150.0	± 9.6 %
		Υ	4.74	66.23	15.85		150.0	
40504		Z	4.66	66.60	16.06		150.0	
10531- AAB	IEEE 802.11ac WiFi (20MHz, MCS6, 99pc duty cycle)	X	4.82	67.12	16.37	0.00	150.0	± 9.6 %
		Y	4.76	66.38	15.88		150.0	
		Z	4.66	66.73	16.08		150.0	
10532- AAB	IEEE 802.11ac WiFi (20MHz, MCS7, 99pc duty cycle)	Х	4.67	67.01	16.33	0.00	150.0	± 9.6 %
···		Υ	4.60	66.25	15.82		150.0	
		Z	4.52	66.59	16.02	11 111111111111111111111111111111111111	150.0	
10533- AAB	IEEE 802.11ac WiFi (20MHz, MCS8, 99pc duty cycle)	Х	4.82	66.98	16.32	0.00	150.0	± 9.6 %
		Y	4.75	66.24	15.83		150.0	
		Z	4.67	66.63	16.04		150.0	
10534- AAB	IEEE 802.11ac WiFi (40MHz, MCS0, 99pc duty cycle)	Х	5.30	67.05	16.34	0.00	150.0	± 9.6 %
		Y	5.26	66.45	15.95		150.0	
		Z	5.18	66.72	16.10		150.0	
10535- AAB	IEEE 802.11ac WiFi (40MHz, MCS1, 99pc duty cycle)	Х	5.37	67.19	16.39	0.00	150.0	± 9.6 %
		Υ	5.33	66.59	16.00		150.0	
		Z	5.25	66.87	16.17		150.0]
10536- AAB	IEEE 802.11ac WiFi (40MHz, MCS2, 99pc duty cycle)	Х	5.25	67.20	16.39	0.00	150.0	± 9.6 %
		Y	5.19	66.57	15.97		150.0	
10505	1555 000 44 1005	Z	5.12	66.85	16.14		150.0	
10537- AAB	IEEE 802.11ac WiFi (40MHz, MCS3, 99pc duty cycle)	X	5.31	67.16	16.37	0.00	150.0	± 9.6 %
		Y	5.26	66.55	15.97		150.0	
10538-	IEEE 802.11ac WiFi (40MHz, MCS4,	Z X	5.18 5.42	66.81 67.22	16.12 16.43	0.00	150.0 150.0	± 9.6 %
AAB	99pc duty cycle)	4					ļ.,	
		Y	5.38	66.65	16.06		150.0	
10540	IEEE 000 44 = 140E: /401411	Z	5.28	66.86	16.19	0.00	150.0	
10540- AAB	IEEE 802.11ac WiFi (40MHz, MCS6, 99pc duty cycle)	X	5.32	67.17	16.43	0.00	150.0	± 9.6 %
		Υ	5.28	66.57	16.03		150.0	
		Z	5.20	66.84	16.19	<u> </u>	150.0	

10541- AAB	IEEE 802.11ac WiFi (40MHz, MCS7, 99pc duty cycle)	X	5.31	67.10	16.39	0.00	150.0	± 9.6 %
,,,,,	oopo daty oyoroj	TY	5.26	66.51	16.00		150.0	
		T Z	5,17	66.72	16.13		150.0	
10542- AAB	IEEE 802.11ac WiFi (40MHz, MCS8, 99pc duty cycle)	X	5.45	67.10	16.40	0.00	150.0	± 9.6 %
		Υ	5.41	66.53	16.03		150.0	
		Z	5.33	66.78	16.17		150.0	
10543- AAB	IEEE 802.11ac WiFi (40MHz, MCS9, 99pc duty cycle)	Х	5.54	67.11	16.42	0.00	150.0	± 9.6 %
		Y	5.50	66.55	16.05		150.0	4
		Z	5.41	66.81	16.20		150.0	
10544- AAB	IEEE 802.11ac WiFi (80MHz, MCS0, 99pc duty cycle)	X	5.58	67.14	16.31	0.00	150.0	± 9.6 %
		Y	5.53	66.57	15.94		150.0	
		Z	5.48	66.82	16.09		150.0	
10545- AAB	IEEE 802.11ac WiFi (80MHz, MCS1, 99pc duty cycle)	X	5.78	67.52	16.44	0.00	150.0	± 9.6 %
***		Υ	5.75	66.98	16.08		150.0	
		Z	5.68	67.24	16.24		150.0	
10546- AAB	IEEE 802.11ac WiFi (80MHz, MCS2, 99pc duty cycle)	X	5.68	67.44	16.42	0.00	150.0	± 9.6 %
		Υ	5.63	66.87	16.05		150.0	
10=1=		Z	5.56	67.08	16.18		150.0	
10547- AAB	IEEE 802.11ac WiFi (80MHz, MCS3, 99pc duty cycle)	X	5.77	67.50	16.44	0.00	150.0	± 9.6 %
···		Y	5.72	66.94	16.07		150.0	
		Z	5.64	67.14	16.20		150.0	
10548- AAB	IEEE 802.11ac WiFi (80MHz, MCS4, 99pc duty cycle)	Х	6.03	68.45	16.88	0.00	150.0	± 9.6 %
		Y	6.07	68.12	16.63		150.0	
		Z	5.92	68.14	16.67		150.0	
10550- AAB	IEEE 802.11ac WiFi (80MHz, MCS6, 99pc duty cycle)	Х	5.70	67.38	16.39	0.00	150.0	± 9.6 %
		Y	5.65	66.81	16.02		150.0	
		Z	5.58	67.05	16.17		150.0	
10551- AAB	IEEE 802.11ac WiFi (80MHz, MCS7, 99pc duty cycle)	Х	5.71	67.48	16.40	0.00	150.0	± 9.6 %
		Υ	5.68	66.94	16.05		150.0	
		Z	5.59	67.11	16.16		150.0	
10552- AAB	IEEE 802.11ac WiFi (80MHz, MCS8, 99pc duty cycle)	Х	5.61	67.24	16.31	0.00	150.0	± 9.6 %
		Υ	5.57	66.68	15.94		150.0	
		Z	5.50	66.90	16.07		150.0	
10553 - AAB	IEEE 802.11ac WiFi (80MHz, MCS9, 99pc duty cycle)	X	5.71	67.29	16.35	0.00	150.0	± 9.6 %
		Y	5.66	66.72	15.98		150.0	
		Z	5.59	66.95	16.12		150.0	
10554- AAC	IEEE 802.11ac WiFi (160MHz, MCS0, 99pc duty cycle)	X	5.97	67.50	16.39	0.00	150.0	± 9.6 %
		Y	5.93	66.97	16.05		150.0	
		Z	5.88	67.19	16.18		150.0	
10555- AAC	IEEE 802.11ac WiFi (160MHz, MCS1, 99pc duty cycle)	X	6.13	67.85	16.53	0.00	150.0	± 9.6 %
		Y	6.09	67.34	16.20		150.0	
		Z	6.02	67.50	16.31	ļ	150.0	
10556- AAC	IEEE 802.11ac WiFi (160MHz, MCS2, 99pc duty cycle)	X	6.13	67.85	16.53	0.00	150.0	± 9.6 %
		Y	6.09	67.32	16.19		150.0	ļ
		Z	6.04	67.54	16.32		150.0	
10557- AAC	IEEE 802.11ac WiFi (160MHz, MCS3, 99pc duty cycle)	Х	6.12	67.82	16.54	0.00	150.0	± 9.6 %
		Y	6.09	67.31	16.21		150.0	
		Z	6.01	67.47	16.31		150.0	

10560- IEEE 802.11a 99pc duty cyc 10561- AAC 99pc duty cyc 10562- IEEE 802.11a 99pc duty cyc 10563- AAC 99pc duty cyc 10563- AAC 99pc duty cyc 10564- AAA OFDM, 9 Mbj 10565- AAA OFDM, 12 Mi 10566- IEEE 802.11a OFDM, 18 Mi 10567- AAA OFDM, 24 Mi 10568- AAA OFDM, 36 Mi 10569- AAA OFDM, 36 Mi 10570- IEEE 802.11a AAA OFDM, 36 Mi 10571- IEEE 802.11a AAA OFDM, 36 Mi 10571- IEEE 802.11a AAA OFDM, 36 Mi 10572- AAA OFDM, 54 Mi 10573- IEEE 802.11b AAA OFDM, 54 Mi								
10561- IEEE 802.11a 99pc duty cycle 10562- IEEE 802.11a 99pc duty cycle 10563- AAC 99pc duty cycle 10564- AAC 99pc duty cycle 10565- AAA OFDM, 9 Mbj 10566- AAA OFDM, 12 Mi 10567- IEEE 802.11a OFDM, 18 Mi 10568- AAA OFDM, 24 Mi 10568- AAA OFDM, 36 Mi 10569- AAA OFDM, 36 Mi 10570- IEEE 802.11a OFDM, 36 Mi 10571- IEEE 802.11a OFDM, 48 Mi 10571- IEEE 802.11a AAA OFDM, 54 Mi 10571- IEEE 802.11b AAA OFDM, 54 Mi 10571- IEEE 802.11b AAA OFDM, 54 Mi 10571- IEEE 802.11b AAA OFDM, 54 Mi	02.11ac WiFi (160MHz, MCS4, uty cycle)	X	6.18	68.01	16.64	0.00	150.0	± 9.6 %
10561- IEEE 802.11a 99pc duty cycles 10562- IEEE 802.11a 99pc duty cycles 10563- AAC 99pc duty cycles 10564- AAA IEEE 802.11a 9pc duty cycles 10565- AAA OFDM, 9 Mbj 10566- AAA OFDM, 18 Mt 10567- AAA OFDM, 24 Mt 10568- AAA OFDM, 36 Mt 10569- AAA OFDM, 36 Mt 10570- AAA OFDM, 36 Mt 10571- IEEE 802.11a AAA OFDM, 36 Mt 10570- AAA OFDM, 36 Mt 10570- AAA OFDM, 54 Mt 10571- AAA OFDM, 54 Mt 10571- AAA OFDM, 54 Mt 10572- AAA IEEE 802.11b AAA OFDM, 54 Mt 10573- IEEE 802.11b AAA IEEE 802.1	-	Υ	6.16	67.51	16.32		150.0	<u> </u>
AAC 99pc duty cyc 10561- IEEE 802.11a 99pc duty cyc 10562- IEEE 802.11a 99pc duty cyc 10563- AAC 99pc duty cyc 10564- AAA OFDM, 9 Mbj 10566- AAA OFDM, 12 Mi 10567- IEEE 802.11a AAA OFDM, 24 Mi 10568- AAA OFDM, 24 Mi 10568- AAA OFDM, 36 Mi 10569- AAA OFDM, 36 Mi 10570- IEEE 802.11a AAA OFDM, 36 Mi 10571- IEEE 802.11a AAA OFDM, 36 Mi 10570- AAA OFDM, 36 Mi 10570- AAA OFDM, 36 Mi 10570- AAA OFDM, 54 Mi 10571- IEEE 802.11a AAA OFDM, 54 Mi 10571- IEEE 802.11a AAA OFDM, 54 Mi 10571- IEEE 802.11a AAA OFDM, 54 Mi 10573- IEEE 802.11b AAA Mbps, 90pc d		Z	6.06	67.65	16.41		150.0	
10561- IEEE 802.11a 99pc duty cycle 10562- AAC 99pc duty cycle 10563- AAC 99pc duty cycle 10564- AAC 99pc duty cycle 10565- AAA OFDM, 9 Mbj 10566- AAA OFDM, 12 Mi 10567- AAA OFDM, 18 Mi 10568- AAA OFDM, 24 Mi 10568- AAA OFDM, 36 Mi 10569- AAA OFDM, 36 Mi 10570- AAA OFDM, 48 Mi 10571- IEEE 802.11a AAA OFDM, 48 Mi 10571- IEEE 802.11a AAA OFDM, 54 Mi 10571- AAA OFDM, 54 Mi 10571- AAA OFDM, 54 Mi 10572- AAA IEEE 802.11b AAA OFDM, 54 Mi	02.11ac WiFi (160MHz, MCS6, uty cycle)	X	6.18	67.85	16.60	0.00	150.0	± 9.6 %
AAC 99pc duty cyc 10562- IEEE 802.11a 99pc duty cyc 10563- AAC 99pc duty cyc 10564- AAA OFDM, 9 Mbj 10566- AAA OFDM, 12 Mi 10567- AAA OFDM, 24 Mi 10568- AAA OFDM, 36 Mi 10569- AAA OFDM, 36 Mi 10570- IEEE 802.11a AAA OFDM, 36 Mi 10571- IEEE 802.11a AAA OFDM, 48 Mi 10571- IEEE 802.11a AAA OFDM, 54 Mi 10571- IEEE 802.11a AAA OFDM, 54 Mi 10571- IEEE 802.11a AAA OFDM, 54 Mi 10571- IEEE 802.11a AAA OFDM, 54 Mi 10571- IEEE 802.11a AAA OFDM, 54 Mi 10571- IEEE 802.11a AAA OFDM, 54 Mi 10571- IEEE 802.11a AAA OFDM, 54 Mi 10571- IEEE 802.11a AAA IEEE 802.11a		Y	6.14	67.33	16.27		150.0	
10562- AAC 99pc duty cyc 10563- AAC 99pc duty cyc 10563- AAC 99pc duty cyc 10564- AAA OFDM, 9 Mbj 10566- AAA OFDM, 12 Mi 10567- AAA OFDM, 24 Mi 10568- AAA OFDM, 36 Mi 10569- AAA OFDM, 36 Mi 10570- AAA OFDM, 48 Mi 10571- AAA OFDM, 54 Mi 10571- AAA OFDM, 54 Mi 10571- AAA OFDM, 54 Mi 10571- AAA OFDM, 54 Mi 10571- AAA OFDM, 54 Mi 10571- AAA Mbps, 90pc d		Z	6.06	67.49	16.37	ļ	150.0	
10562- AAC 99pc duty cyc 10563- AAC 99pc duty cyc 10563- AAC 99pc duty cyc 10564- AAA OFDM, 9 Mbj 10566- AAA OFDM, 12 Mi 10567- AAA OFDM, 24 Mi 10568- AAA OFDM, 36 Mi 10569- AAA OFDM, 36 Mi 10570- AAA OFDM, 48 Mi 10571- AAA OFDM, 54 Mi 10571- AAA OFDM, 54 Mi 10571- AAA OFDM, 54 Mi 10571- AAA OFDM, 54 Mi 10571- AAA OFDM, 54 Mi 10571- AAA Mbps, 90pc d	02.11ac WiFi (160MHz, MCS7,	1 x	6.09	67.79	16.61	0.00	150.0	± 9.6 %
AAC 99pc duty cyc 10563-		Y	6.05	67.28	16.28	0.00	150.0	2 3.0 70
AAC 99pc duty cyc 10563- IEEE 802.11a 99pc duty cyc 10564- JEEE 802.11a AAA OFDM, 9 Mbj 10565- JEEE 802.11a AAA OFDM, 18 Mb 10566- JEEE 802.11a AAA OFDM, 18 Mb 10567- JEEE 802.11a AAA OFDM, 36 Mb 10568- JEEE 802.11a AAA OFDM, 36 Mb 10570- JEEE 802.11a AAA OFDM, 48 Mb 10571- JEEE 802.11a AAA OFDM, 54 Mb 10571- JEEE 802.11b AAA OFDM, 54 Mb 10571- JEEE 802.11b AAA Mbps, 90pc d 10573- JEEE 802.11b		Ż	5.98	67.45	16.39		150.0	
10563- IEEE 802.11g AAA OFDM, 9 Mbj 10565- AAA OFDM, 12 Mi 10566- AAA OFDM, 18 Mi 10567- AAA OFDM, 24 Mi 10568- AAA OFDM, 36 Mi 10569- AAA OFDM, 36 Mi 10570- IEEE 802.11g AAA OFDM, 36 Mi 10571- IEEE 802.11g AAA OFDM, 36 Mi 10570- IEEE 802.11g AAA OFDM, 36 Mi 10571- IEEE 802.11g AAA OFDM, 54 Mi 10571- IEEE 802.11g AAA OFDM, 54 Mi 10571- IEEE 802.11g AAA OFDM, 54 Mi	02.11ac WiFi (160MHz, MCS8,	X	6.24	68.26	16.85	0.00	150.0	± 9.6 %
10564- AAA OFDM, 9 Mbj 10565- AAA OFDM, 12 Mi 10566- AAA OFDM, 18 Mi 10567- AAA OFDM, 24 Mi 10568- AAA OFDM, 36 Mi 10569- AAA OFDM, 48 Mi 10570- AAA OFDM, 48 Mi 10571- AAA OFDM, 54 Mi 10571- AAA OFDM, 54 Mi 10572- AAA IEEE 802.11g AAA OFDM, 36 Mi 10573- IEEE 802.11g AAA OFDM, 54 Mi 10573- IEEE 802.11g AAA OFDM, 54 Mi 10573- IEEE 802.11g AAA OFDM, 54 Mi	ity cycle)	Y	6.23	67.81	16.55		450.0	
10564- AAA IEEE 802.11g OFDM, 9 Mbj 10565- AAA OFDM, 12 Mi 10566- AAA OFDM, 18 Mi 10567- AAA OFDM, 24 Mi 10568- AAA OFDM, 36 Mi 10569- AAA OFDM, 48 Mi 10570- AAA OFDM, 48 Mi 10571- AAA OFDM, 54 Mi 10571- AAA IEEE 802.11g AAA OFDM, 54 Mi 10571- AAA OFDM, 54 Mi 10571- AAA IEEE 802.11g AAA OFDM, 54 Mi 10573- IEEE 802.11g AAA OFDM, 54 Mi		Z	6.12	67.89	16.61		150.0 150.0	
10564- AAA IEEE 802.11g OFDM, 9 Mbj 10565- AAA OFDM, 12 Mi 10566- AAA OFDM, 18 Mi 10567- AAA OFDM, 24 Mi 10568- AAA OFDM, 36 Mi 10569- AAA OFDM, 48 Mi 10570- AAA OFDM, 48 Mi 10571- AAA OFDM, 54 Mi 10571- AAA IEEE 802.11g AAA OFDM, 54 Mi 10571- AAA OFDM, 54 Mi 10571- AAA IEEE 802.11g AAA OFDM, 54 Mi 10573- IEEE 802.11g AAA OFDM, 54 Mi	02.11ac WiFi (160MHz, MCS9,	X	6.53	68.65	16.98	0.00	150.0	1000
10565- AAA OFDM, 9 Mbj 10565- AAA OFDM, 12 Mi 10566- AAA OFDM, 18 Mi 10567- AAA OFDM, 24 Mi 10568- AAA OFDM, 36 Mi 10569- AAA OFDM, 36 Mi 10570- AAA OFDM, 48 Mi 10571- AAA OFDM, 54 Mi 10571- AAA Mbps, 90pc d 10572- AAA Mbps, 90pc d	ity cycle)					0.00		± 9.6 %
10565- AAA OFDM, 9 Mbj 10565- AAA OFDM, 12 Mi 10566- AAA OFDM, 18 Mi 10567- AAA OFDM, 24 Mi 10568- AAA OFDM, 36 Mi 10569- AAA OFDM, 36 Mi 10570- AAA OFDM, 48 Mi 10571- AAA OFDM, 54 Mi 10571- AAA Mbps, 90pc d 10572- AAA Mbps, 90pc d		Y	6.51	68.18	16.68		150.0	
10565- AAA OFDM, 9 Mbj 10565- AAA OFDM, 12 Mi 10566- AAA OFDM, 18 Mi 10567- AAA OFDM, 24 Mi 10568- AAA OFDM, 36 Mi 10569- AAA OFDM, 36 Mi 10570- AAA OFDM, 48 Mi 10571- AAA OFDM, 54 Mi 10571- AAA Mbps, 90pc d 10572- AAA Mbps, 90pc d	20.44 - MUELO 4.011 / 7.000	Z	6.46	68.48	16.85		150.0	
10566- IEEE 802.116 AAA OFDM, 12 Mi 10566- IEEE 802.116 OFDM, 18 Mi 10567- IEEE 802.116 AAA OFDM, 36 Mi 10569- IEEE 802.116 AAA OFDM, 48 Mi 10570- IEEE 802.116 AAA OFDM, 54 Mi 10571- IEEE 802.116 AAA Mbps, 90pc d 10572- IEEE 802.116 AAA Mbps, 90pc d	02.11g WiFi 2.4 GHz (DSSS- 9 Mbps, 99pc duty cycle)	Х	5.03	67.33	16.65	0.46	150.0	± 9.6 %
10566- IEEE 802.116 AAA OFDM, 12 Mi 10566- IEEE 802.116 OFDM, 18 Mi 10567- IEEE 802.116 AAA OFDM, 36 Mi 10569- IEEE 802.116 AAA OFDM, 48 Mi 10570- IEEE 802.116 AAA OFDM, 54 Mi 10571- IEEE 802.116 AAA Mbps, 90pc d 10572- IEEE 802.116 AAA Mbps, 90pc d		Υ	5.00	66.77	16.28		150.0	
10566- IEEE 802.116 AAA OFDM, 12 Mi 10566- IEEE 802.116 OFDM, 18 Mi 10567- IEEE 802.116 AAA OFDM, 36 Mi 10569- IEEE 802.116 AAA OFDM, 48 Mi 10570- IEEE 802.116 AAA OFDM, 54 Mi 10571- IEEE 802.116 AAA Mbps, 90pc d 10572- IEEE 802.116 AAA Mbps, 90pc d		Z	4.92	67.10	16.44		150.0	
10567- IEEE 802.11g AAA OFDM, 24 Mit 10568- IEEE 802.11g AAA OFDM, 36 Mit 10569- IEEE 802.11g AAA OFDM, 48 Mit 10570- IEEE 802.11g AAA OFDM, 54 Mit 10571- IEEE 802.11t AAA Mbps, 90pc d 10572- IEEE 802.11t AAA Mbps, 90pc d	02.11g WiFi 2.4 GHz (DSSS- 12 Mbps, 99pc duty cycle)	Х	5.29	67.82	16.98	0.46	150.0	± 9.6 %
10567- IEEE 802.11g AAA OFDM, 24 Mis 10568- IEEE 802.11g AAA OFDM, 36 Mis 10569- IEEE 802.11g AAA OFDM, 48 Mis 10570- IEEE 802.11g AAA OFDM, 54 Mis 10571- IEEE 802.11g AAA Mbps, 90pc d 10572- IEEE 802.11t AAA Mbps, 90pc d		Υ	5.27	67.28	16.62		150.0	
10567- IEEE 802.11g AAA OFDM, 24 Mit 10568- IEEE 802.11g AAA OFDM, 36 Mit 10569- IEEE 802.11g AAA OFDM, 48 Mit 10570- IEEE 802.11g AAA OFDM, 54 Mit 10571- IEEE 802.11t AAA Mbps, 90pc d 10572- IEEE 802.11t AAA Mbps, 90pc d		Z	5.16	67.55	16.76		150.0	
10567- IEEE 802.11g AAA OFDM, 24 Mit 10568- IEEE 802.11g AAA OFDM, 36 Mit 10569- IEEE 802.11g AAA OFDM, 48 Mit 10570- IEEE 802.11g AAA OFDM, 54 Mit 10571- IEEE 802.11t AAA Mbps, 90pc d 10572- IEEE 802.11t AAA Mbps, 90pc d	02.11g WiFi 2.4 GHz (DSSS- 18 Mbps, 99pc duty cycle)	Х	5.13	67.71	16.82	0.46	150.0	± 9.6 %
10568- IEEE 802.11c AAA OFDM, 36 Mi 10569- IEEE 802.11c AAA OFDM, 48 Mi 10570- IEEE 802.11c AAA OFDM, 54 Mi 10571- IEEE 802.11c AAA Mbps, 90pc d 10572- AAA Mbps, 90pc d		Y	5.10	67.14	16.44		150.0	
10568- IEEE 802.11c AAA OFDM, 36 Mi 10569- IEEE 802.11c AAA OFDM, 48 Mi 10570- IEEE 802.11c AAA OFDM, 54 Mi 10571- IEEE 802.11c AAA Mbps, 90pc d 10572- AAA Mbps, 90pc d		Z	5.00	67.42	16.59		150.0	
10568- IEEE 802.11g AAA OFDM, 36 Mi 10569- IEEE 802.11g AAA OFDM, 48 Mi 10570- IEEE 802.11g AAA OFDM, 54 Mi 10571- IEEE 802.11b AAA Mbps, 90pc d 10572- IEEE 802.11b AAA Mbps, 90pc d	02.11g WiFi 2.4 GHz (DSSS- 24 Mbps, 99pc duty cycle)	X	5.16	68.12	17.17	0.46	150.0	± 9.6 %
10569- IEEE 802.11c AAA OFDM, 36 Mi 10570- IEEE 802.11c AAA OFDM, 54 Mi 10571- IEEE 802.11c AAA Mbps, 90pc d 10572- IEEE 802.11c AAA Mbps, 90pc d		Y	5.12	67.51	16.77		150.0	
10569- IEEE 802.11c AAA OFDM, 36 Mi 10570- IEEE 802.11c AAA OFDM, 54 Mi 10571- IEEE 802.11c AAA Mbps, 90pc d 10572- IEEE 802.11c AAA Mbps, 90pc d		Z	5.02	67.79	16.92		150.0	
10569- IEEE 802.11g OFDM, 48 Mb 10570- IEEE 802.11g OFDM, 54 Mb 10571- IEEE 802.11b AAA Mbps, 90pc d 10572- IEEE 802.11b AAA Mbps, 90pc d	02.11g WiFi 2.4 GHz (DSSS- 36 Mbps, 99pc duty cycle)	X	5.03	67.41	16.55	0.46	150.0	± 9.6 %
10570- IEEE 802.11tg AAA OFDM, 48 Mit 10570- IEEE 802.11tg AAA Mbps, 90pc d 10572- IEEE 802.11tg AAA Mbps, 90pc d 10573- IEEE 802.11tg	* * * * * * * * * * * * * * * * * * * *	Y	5.01	66.85	16.18		150.0	
AAA OFDM, 48 Mi 10570- IEEE 802.11g AAA OFDM, 54 Mi 10571- IEEE 802.11t AAA Mbps, 90pc d 10572- IEEE 802.11t AAA Mbps, 90pc d		Ż	4.92	67.21	16.38		150.0	
10570- IEEE 802.11c AAA OFDM, 54 Mb 10571- IEEE 802.11b AAA Mbps, 90pc d 10572- IEEE 802.11b AAA Mbps, 90pc d	02.11g WiFi 2.4 GHz (DSSS- 48 Mbps, 99pc duty cycle)	X	5.10	68.15	17.20	0.46	150.0	± 9.6 %
10571- IEEE 802.11th AAA Mbps, 90pc d 10572- IEEE 802.11th AAA Mbps, 90pc d 10573- IEEE 802.11th		Υ	5.06	67.52	16.78		150.0	
10571- IEEE 802.11th AAA Mbps, 90pc d 10572- IEEE 802.11th AAA Mbps, 90pc d 10573- IEEE 802.11th		Z	4.97	67.85	16.96		150.0	
10571- IEEE 802.11b AAA Mbps, 90pc d 10572- IEEE 802.11b AAA Mbps, 90pc d	02.11g WiFi 2.4 GHz (DSSS- 54 Mbps, 99pc duty cycle)	Х	5.14	67.95	17.12	0.46	150.0	± 9.6 %
10572- IEEE 802.11b AAA Mbps, 90pc d		Y	5.10	67.36	16.72		150.0	
10572- IEEE 802.11b Mbps, 90pc d Mbps, 90pc d		Z	5.01	67.70	16.91		150.0	
10572- IEEE 802.11b AAA Mbps, 90pc d 10573- IEEE 802.11b	02.11b WiFi 2.4 GHz (DSSS, 1 00pc duty cycle)	X	1.44	68.10	17.64	0.46	130.0	± 9.6 %
AAA Mbps, 90pc d		Y	1.29	65.22	15.55		130.0	
AAA Mbps, 90pc d		Z	1.34	66.59	16.56		130.0	
10573- IEEE 802.11b	02.11b WiFi 2.4 GHz (DSSS, 2 t0pc duty cycle)	X	1.48	69.02	18.14	0.46	130.0	± 9.6 %
10573- IEEE 802.11b AAA Mbps, 90pc d		Υ	1.31	65.80	15.88		130.0	
10573- IEEE 802.11b AAA Mbps, 90pc d		Z	1.37	67.32	16.97		130.0	
	02.11b WiFi 2.4 GHz (DSSS, 5.5 0pc duty cycle)	X	100,00	147.85	39.47	0.46	130.0	± 9.6 %
		Y	2.24	82.28	20.72		130.0	
2		Z	17.41	116.36	31.42		130.0	
	02.11b WiFi 2.4 GHz (DSSS, 11 0pc duty cycle)	X	2.28	80.74	23.27	0.46	130.0	± 9.6 %
		Y	1.50	71.42	18.45		130.0	
		Z	1.74	75.30	20.61		130.0	

10575-	IEEE 802.11g WiFi 2.4 GHz (DSSS-	Х	4.83	67.17	16.72	0.46	130.0	± 9.6 %
AAA	OFDM, 6 Mbps, 90pc duty cycle)	^	4.00	07.17	10.72	0.40	130.0	1.0.0 /6
		Υ	4.82	66.65	16.39		130.0	
		Z	4.74	66.99	16.56		130.0	
10576- AAA	IEEE 802.11g WiFi 2.4 GHz (DSSS- OFDM, 9 Mbps, 90pc duty cycle)	Х	4.86	67.33	16.79	0.46	130.0	± 9.6 %
		Υ	4.85	66.81	16.45		130.0	
		Z	4.77	67.14	16.61		130.0	
10577- AAA	IEEE 802.11g WiFi 2.4 GHz (DSSS- OFDM, 12 Mbps, 90pc duty cycle)	X	5.10	67.66	16.96	0.46	130.0	± 9.6 %
	<u> </u>	Y	5.09	67.16	16.64		130.0	
10578- AAA	IEEE 802.11g WiFi 2.4 GHz (DSSS- OFDM, 18 Mbps, 90pc duty cycle)	X	4.98 5.00	67.44 67.86	16.78 17.08	0.46	130.0 130.0	± 9.6 %
7 4 4 7	o, bill, to insper sopo dary systor	Y	4.98	67.32	16.73		130.0	
		Z	4.88	67.61	16.88		130.0	
10579- AAA	IEEE 802.11g WiFi 2.4 GHz (DSSS- OFDM, 24 Mbps, 90pc duty cycle)	Х	4.77	67.23	16.44	0.46	130.0	± 9.6 %
		Υ	4.76	66.70	16.10		130.0	
		Z	4.66	66.98	16.25		130,0	
10580- AAA	IEEE 802.11g WiFi 2.4 GHz (DSSS- OFDM, 36 Mbps, 90pc duty cycle)	X	4.81	67.17	16.42	0.46	130.0	± 9.6 %
		Y	4.81	66.65	16.08		130.0	
10581-	IEEE 802.11g WiFi 2.4 GHz (DSSS-	Z	4.70 4.91	66.98 67.97	16.26 17.05	0.46	130.0 130.0	+000
AAA	OFDM, 48 Mbps, 90pc duty cycle)	^ _Y	4.89	67.40	16.68	0.46	130.0	± 9.6 %
		Z	4.78	67.68	16.84		130.0	
10582- AAA	IEEE 802.11g WiFi 2.4 GHz (DSSS- OFDM, 54 Mbps, 90pc duty cycle)	X	4.72	66.95	16.22	0.46	130.0	± 9.6 %
		Y	4.72	66.45	15.89		130.0	
		Z	4.61	66.75	16.05		130.0	
10583- AAB	IEEE 802.11a/h WiFi 5 GHz (OFDM, 6 Mbps, 90pc duty cycle)	Х	4.83	67.17	16.72	0.46	130.0	± 9.6 %
		Υ	4.82	66.65	16.39		130.0	
		Z	4.74	66.99	16.56		130.0	
10584- AAB	IEEE 802.11a/h WiFi 5 GHz (OFDM, 9 Mbps, 90pc duty cycle)	X	4.86	67.33	16.79	0.46	130.0	± 9.6 %
		_ <	4.85	66.81	16.45		130.0	-
		Z	4.77	67.14	16.61		130.0	
10585- AAB	IEEE 802.11a/h WiFi 5 GHz (OFDM, 12 Mbps, 90pc duty cycle)	X	5.10	67.66	16.96	0.46	130.0	±9.6 %
		Y	5.09 4.98	67.16 67.44	16.64 16.78		130.0 130.0	
10586- AAB	IEEE 802.11a/h WiFi 5 GHz (OFDM, 18 Mbps, 90pc duty cycle)	X	5.00	67.86	17.08	0.46	130.0	± 9.6 %
		Υ	4.98	67.32	16.73		130.0	
		Z	4.88	67.61	16.88		130.0	
10587- AAB	IEEE 802.11a/h WiFi 5 GHz (OFDM, 24 Mbps, 90pc duty cycle)	Х	4.77	67.23	16.44	0.46	130.0	±9.6 %
		Y	4.76	66.70	16.10		130.0	
10E00	TEEE 002 44a/b W/F; E OUE (OFDM 20	Z	4.66	66.98	16.25	0.46	130.0	± 9.6 %
10588- AAB	IEEE 802.11a/h WiFi 5 GHz (OFDM, 36 Mbps, 90pc duty cycle)	X	4.81	67.17	16.42 16.08	0.46	130.0	I 9.0 %
		Z	4.81 4.70	66.98	16.08		130.0	
10589- AAB	IEEE 802.11a/h WiFi 5 GHz (OFDM, 48 Mbps, 90pc duty cycle)	X	4.91	67.97	17.05	0.46	130.0	± 9.6 %
		Y	4.89	67.40	16.68		130.0	
		Z	4.78	67.68	16.84		130.0	
10590- AAB	IEEE 802.11a/h WiFi 5 GHz (OFDM, 54 Mbps, 90pc duty cycle)	X	4.72	66.95	16.22	0.46	130.0	±9.6 %
		Υ	4.72	66.45	15.89		130.0	
		Z	4.61	66.75	16.05		130.0	

10591-	IEEE 802.11n (HT Mixed, 20MHz,	X	4.98	67.21	16.80	0.46	130.0	± 9.6 %
AAB	MCS0, 90pc duty cycle)							
		Y	4.97	66.72	16.49		130.0	
40500	IEEE 000 44- (NT Min- I COMMI-	Z	4.89	67.03	16.64	0.40	130.0	
10592- AAB	IEEE 802.11n (HT Mixed, 20MHz, MCS1, 90pc duty cycle)	Х	5.16	67.56	16.92	0.46	130.0	± 9.6 %
		Y	5.15	67.07	16.61		130.0	
		Z	5.05	67.37	16.77		130.0	
10593- AAB	IEEE 802.11n (HT Mixed, 20MHz, MCS2, 90pc duty cycle)	Х	5.09	67.52	16.84	0.46	130.0	±9.6 %
		Y	5.09	67.03	16.52		130.0	
40504		Z	4.98	67.31	16.67		130.0	
10594- AAB	IEEE 802.11n (HT Mixed, 20MHz, MCS3, 90pc duty cycle)	Х	5.14	67.66	16.97	0.46	130.0	± 9.6 %
		Υ	5.13	67.17	16.66		130.0	
40505	IEEE 000 44 (UTAK LOOMU	Z	5.03	67.46	16.81		130.0	
10595- AAB	IEEE 802.11n (HT Mixed, 20MHz, MCS4, 90pc duly cycle)	X	5.12	67.64	16.89	0.46	130.0	± 9.6 %
		Y	5.12	67.15	16.57	,	130.0	
40500		Z	5.00	67.42	16.71		130.0	
10596- AAB	IEEE 802.11n (HT Mixed, 20MHz, MCS5, 90pc duty cycle)	X	5.06	67.64	16.89	0.46	130.0	± 9.6 %
··-		Υ	5.05	67.13	16.56		130.0	
···		Z	4.94	67.43	16.72		130.0	
10597- AAB	IEEE 802.11n (HT Mixed, 20MHz, MCS6, 90pc duty cycle)	Х	5.01	67.59	16.80	0.46	130.0	±9.6%
		Υ	5.00	67.08	16.47		130.0	
		Z	4.89	67.36	16.62		130.0	
10598- AAB	IEEE 802.11n (HT Mixed, 20MHz, MCS7, 90pc duty cycle)	X	5.00	67.87	17.08	0.46	130.0	±9.6%
		Υ	4.98	67.33	16.73		130.0	-
		Z	4.87	67.59	16.87		130.0	
10599- AAB	IEEE 802.11n (HT Mixed, 40MHz, MCS0, 90pc duty cycle)	X	5.63	67.75	16.95	0.46	130.0	±9.6%
		Y	5.64	67.37	16.71		130.0	
***		Z	5.54	67.56	16.82		130.0	
10600- AAB	IEEE 802.11n (HT Mixed, 40MHz, MCS1, 90pc duty cycle)	X	5.83	68.33	17.20	0.46	130.0	± 9.6 %
		Y	5.90	68.12	17.06		130.0	
		Z	5.71	68.07	17.05		130.0	
10601- AAB	IEEE 802.11n (HT Mixed, 40MHz, MCS2, 90pc duty cycle)	X	5.69	67.99	17.05	0.46	130.0	± 9.6 %
		Y	5.72	67.66	16.84		130.0	
		Z	5.58	67.77	16.91		130.0	
10602- AAB	IEEE 802.11n (HT Mixed, 40MHz, MCS3, 90pc duty cycle)	X	5.78	67.98	16.97	0.46	130.0	± 9.6 %
		Υ	5.82	67.70	16.78		130.0	***************************************
		Z	5.67	67.76	16.83		130.0	
10603- AAB	IEEE 802.11n (HT Mixed, 40MHz, MCS4, 90pc duty cycle)	X	5.89	68.37	17.29	0.46	130.0	± 9.6 %
		Y	5.93	68.09	17.10	***************************************	130.0	
		Z	5.76	68.08	17.11		130.0	
10604- AAB	IEEE 802.11n (HT Mixed, 40MHz, MCS5, 90pc duty cycle)	Х	5.64	67.73	16.96	0.46	130.0	± 9.6 %
		Y	5.66	67.36	16.73		130.0	
		Z	5.55	67.52	16.82		130.0	
10605- AAB	IEEE 802.11n (HT Mixed, 40MHz, MCS6, 90pc duty cycle)	Х	5.74	67.99	17.09	0.46	130.0	±9.6%
		TY	5.77	67.65	16.87		130.0	
		Z	5.66	67.85	16.99	-	130.0	
10606- AAB	IEEE 802.11n (HT Mixed, 40MHz, MCS7, 90pc duty cycle)	Х	5.53	67.51	16.73	0.46	130.0	± 9.6 %
		1		67.14	16.49			
		Υ	5.54	0/14]h 49	{	130.0	1

10607-	IEEE 802.11ac WiFi (20MHz, MCS0,	X	4.82	66.53	16.43	0.46	130.0	± 9.6 %
AAB	90pc duty cycle)							
		Υ	4.79	65.97	16.07		130.0	
40000		Z	4.72	66.33	16.26		130.0	
10608- AAB	IEEE 802.11ac WiFi (20MHz, MCS1, 90pc duty cycle)	X	5.04	66.97	16.59	0.46	130.0	± 9.6 %
		Y	5.01	66.40	16.23		130.0	
		Z	4.92	66.75	16.42		130.0	
10609- AAB	IEEE 802.11ac WiFi (20MHz, MCS2, 90pc duty cycle)	X	4.93	66.86	16.46	0.46	130.0	± 9.6 %
		Y	4.90	66.28	16.10		130.0	
40040	1555 000 44 NASS (000 44 NASS)	Z	4.81	66.62	16.28		130.0	
10610- AAB	IEEE 802.11ac WiFi (20MHz, MCS3, 90pc duty cycle)	X	4.98	67.02	16.62	0.46	130.0	± 9.6 %
		Y	4.96	66.44	16.25		130.0	
40044	1555 000 44 1855 (008 H + 8400 4	Z	4.86	66.77	16.43	0.40	130.0	
10611- AAB	IEEE 802.11ac WiFi (20MHz, MCS4, 90pc duty cycle)	X	4.90	66.85	16.48	0.46	130.0	±9.6%
		Y	4.88	66,29	16.12		130.0	
40040	IEEE OOG 44 - INVELOOR III - 1400-	Z	4.78	66.60	16.29		130.0	
10612- AAB	IEEE 802.11ac WiFi (20MHz, MCS5, 90pc duty cycle)	X	4.92	67.00	16.52	0.46	130.0	± 9.6 %
		Y	4.90	66.42	16.15		130.0	
40040		Z	4.80	66.76	16.34	0.10	130.0	
10613- AAB	IEEE 802.11ac WiFi (20MHz, MCS6, 90pc duty cycle)	X	4.94	66.93	16.43	0.46	130.0	± 9.6 %
		Y	4.91	66.35	16.06		130.0	
10011	IEEE OOG 44 MUSI (OOM) AAOOS	Z	4.81	66.67	16.24		130.0	
10614- AAB	IEEE 802.11ac WiFi (20MHz, MCS7, 90pc duty cycle)	X	4.87	67.14	16.68	0.46	130.0	± 9.6 %
		Y	4.84	66.54	16.29		130.0	
		Z	4.74	66.84	16.45		130.0	
10615- AAB	IEEE 802.11ac WiFi (20MHz, MCS8, 90pc duty cycle)	Х	4.90	66.65	16.25	0.46	130.0	± 9.6 %
		Y	4,88	66.09	15.90		130.0	
		Z	4.79	66.44	16.08		130.0	
10616- AAB	IEEE 802.11ac WiFi (40MHz, MCS0, 90pc duty cycle)	X	5.46	67.05	16.59	0.46	130.0	± 9.6 %
		Y	5.45	66.60	16.30		130.0	
		Z	5.36	66.82	16.44		130.0	
10617- AAB	IEEE 802.11ac WiFi (40MHz, MCS1, 90pc duty cycle)	X	5.52	67.16	16.60	0.46	130.0	± 9.6 %
		Y	5.52	66.71	16.32		130.0	
		Z	5.42	66.95	16.47		130.0	
10618- AAB	IEEE 802.11ac WiFi (40MHz, MCS2, 90pc duty cycle)	X	5.42	67.26	16.68	0.46	130.0	± 9.6 %
		Y	5.41	66.77	16.37		130.0	
		Z	5.32	67.01	16.51		130.0	
10619- AAB	IEEE 802.11ac WiFi (40MHz, MCS3, 90pc duty cycle)	Х	5.44	67.06	16.51	0.46	130.0	± 9.6 %
		Υ	5.43	66.58	16.21		130.0	
		Z	5.34	66.85	16.37		130.0	
10620- AAB	IEEE 802.11ac WiFi (40MHz, MCS4, 90pc duty cycle)	X	5.56	67.16	16.61	0.46	130.0	± 9.6 %
		Υ	5.56	66.73	16.34		130.0	
		Z	5.44	66.90	16.45		130.0	
10621- AAB	IEEE 802.11ac WiFi (40MHz, MCS5, 90pc duty cycle)	X	5.53	67.24	16.76	0.46	130.0	± 9.6 %
		Υ	5.52	66.78	16.47		130.0	
		Z	5.42	66.97	16.59	<u></u>	130.0	
10622- AAB	IEEE 802.11ac WiFi (40MHz, MCS6, 90pc duty cycle)	Х	5.53	67.34	16.81	0.46	130.0	± 9.6 %
		Y	5.52	66.87	16.51		130.0	
		Z	5.43	67.11	16.66		130.0	

10623-	IEEE 802.11ac WiFi (40MHz, MCS7,	X	5.42	66.95	16.50	0.46	130.0	± 9.6 %
AAB	90pc duty cycle)	Y	5.42	66.54	46.00		120.0	
		Z	5.42	66.51	16.22		130.0	
10624- AAB	IEEE 802.11ac WiFi (40MHz, MCS8, 90pc duty cycle)	X	5.60	66.68 67.07	16.33 16.62	0.46	130.0 130.0	± 9,6 %
7012	Cope day dyeloj	Y	5.60	66.64	16.35		130.0	
		Ż	5.51	66.87	16.48		130.0	
10625- AAB	IEEE 802.11ac WiFi (40MHz, MCS9, 90pc duty cycle)	X	5.97	68.00	17.12	0.46	130.0	± 9.6 %
***************************************		Y	6.00	67.65	16.90		130.0	
		Z	5.91	67.94	17.06		130.0	
10626- AAB	IEEE 802.11ac WiFi (80MHz, MCS0, 90pc duty cycle)	X	5.71	67.08	16.51	0.46	130.0	± 9.6 %
		Υ	5.70	66.63	16.24		130.0	
		Z	5.64	66.86	16.37	,,,,,,,,,,,,,,,,,,,,,,,,,,,,,,,,,,,,,,,	130.0	
10627- AAB	IEEE 802.11ac WiFi (80MHz, MCS1, 90pc duty cycle)	Х	5.96	67.58	16.71	0.46	130.0	± 9.6 %
		Y	5.96	67.18	16.47		130.0	
		Z	5.89	67.42	16.61		130.0	
10628- AAB	IEEE 802.11ac WiFi (80MHz, MCS2, 90pc duty cycle)	X	5.78	67.26	16.49	0.46	130.0	± 9.6 %
····		Y	5.78	66.83	16.23	***************************************	130.0	
40000		Z	5.69	67.01	16.35		130.0	
10629- AAB	IEEE 802.11ac WiFi (80MHz, MCS3, 90pc duty cycle)	Х	5.87	67.32	16.51	0.46	130.0	± 9.6 %
		Y	5.88	66.93	16.27		130.0	
40000	(FFF 000 44 WEEL (0014) 11004	Z	5.78	67.09	16.38		130.0	
10630- AAB	IEEE 802.11ac WiFi (80MHz, MCS4, 90pc duty cycle)	Х	6.37	68.98	17.34	0.46	130.0	± 9.6 %
		Y	6.50	68.90	17.25		130.0	
		Z	6.28	68.77	17.22		130.0	
10631- AAB	IEEE 802.11ac WiFi (80MHz, MCS5, 90pc duty cycle)	X	6.28	68.81	17.44	0.46	130.0	± 9.6 %
		Υ	6.32	68.50	17.24	***	130.0	
		Z	6.15	68.46	17.24		130.0	
10632- AAB	IEEE 802.11ac WiFi (80MHz, MCS6, 90pc duty cycle)	Х	5.95	67.71	16.91	0.46	130.0	± 9.6 %
		Y	5.94	67.27	16.65		130.0	
		Z	5.85	67.45	16.76		130.0	
10633- AAB	IEEE 802.11ac WiFi (80MHz, MCS7, 90pc duty cycle)	X	5.89	67.53	16.65	0.46	130.0	± 9.6 %
		Υ	5.90	67.16	16.42		130.0	
		Z	5.76	67.17	16.45		130.0	
10634- AAB	IEEE 802.11ac WiFi (80MHz, MCS8, 90pc duty cycle)	X	5.86	67.52	16.71	0.46	130.0	± 9.6 %
		Y	5.87	67.11	16,46		130.0	
4000=		Z	5.74	67.18	16.52		130.0	
10635- AAB	IEEE 802.11ac WiFi (80MHz, MCS9, 90pc duty cycle)	X	5.74	66.83	16.11	0.46	130.0	± 9.6 %
		Y	5.74	66.43	15.86		130.0	
40000	IEEE 000 44 - INEE (100) II 1100 -	Z	5.63	66.58	15.96		130.0	
10636- AAC	IEEE 802.11ac WiFi (160MHz, MCS0, 90pc duty cycle)	X	6.11	67.45	16.59	0.46	130.0	± 9.6 %
		Y	6.11	67.04	16.35		130.0	
10637- AAC	IEEE 802.11ac WiFi (160MHz, MCS1, 90pc duty cycle)	Z X	6.05 6.29	67.24 67.85	16.46 16.76	0.46	130.0 130.0	± 9.6 %
	oopo daty cycle)	Y	6.30	67.47	16.54		130.0	
		Z	6.21	67.62	16.63		130.0	
10638-	IEEE 802.11ac WiFi (160MHz, MCS2,	X	6.28	67.80	16.72	0.46	130.0	± 9.6 %
AAC	90pc duty cycle)					0.40		I 5.0 %
		Y	6.28	67.40	16.49		130.0	
*****		Z	6.21	67.59	16.60		130.0	

10639- AAC	IEEE 802.11ac WiFi (160MHz, MCS3, 90pc duty cycle)	X	6.29	67.84	16.79	0.46	130.0	± 9.6 %
		Y	6.29	67.45	16.56		130.0	
		Z	6.20	67.57	16.63	<u> </u>	130.0	
10640- AAC	IEEE 802.11ac WiFi (160MHz, MCS4, 90pc duty cycle)	Х	6.31	67.90	16.76	0.46	130.0	± 9.6 %
		Y	6.33	67.56	16.55		130.0	
10011	15-5-00	Z	6.21	67.63	16.61		130.0	
10641- AAC	IEEE 802.11ac WiFi (160MHz, MCS5, 90pc duty cycle)	X	6.30	67.63	16.64	0.46	130.0	± 9.6 %
		Y	6.31	67.25	16.42		130.0	
10642-	IEEE 000 44 WEE (400 MILL 140 00	Z	6.23	67.43	16.53		130.0	
AAC AAC	IEEE 802.11ac WiFi (160MHz, MCS6, 90pc duty cycle)	Х	6.38	68.00	16.99	0.46	130.0	± 9.6 %
		Y	6.38	67.59	16.75		130.0	
10643-	JEEE 902 44cc M/JEI /400MI I - MOOZ	Z	6.28	67.72	16.83		130.0	
AAC	IEEE 802.11ac WiFi (160MHz, MCS7, 90pc duty cycle)	X	6.20	67.66	16.73	0.46	130.0	±9.6 %
		Y	6.21	67.28	16.50		130.0	
10644-	IEEE 900 440- WIE: (4005#1 - 14065	Z	6.12	67.42	16.59		130.0	
AAC	IEEE 802.11ac WiFi (160MHz, MCS8, 90pc duty cycle)	X	6.43	68.34	17.09	0.46	130.0	± 9.6 %
		<u> Y</u>	6.47	68.05	16.91		130.0	
10645-	JEEE 000 44. MEE! (400 HILL MOOR	Z	6.32	68.03	16.92		130.0	
AAC	IEEE 802.11ac WiFi (160MHz, MCS9, 90pc duty cycle)	X	6.73	68.76	17.24	0.46	130.0	± 9.6 %
		Y	6.75	68.40	17.03		130.0	
10646-	LTE TOD (OC FOMA 4 DD 5 MIL	Z	6.77	68.92	17.31		130.0	
AAF	LTE-TDD (SC-FDMA, 1 RB, 5 MHz, QPSK, UL Subframe=2,7)	Х	30.32	110.51	35.84	9.30	60.0	± 9.6 %
		Y	21,24	102.23	33.62		60.0	
40047		Z	57.15	128.16	41.75		60.0	
10647- AAF	LTE-TDD (SC-FDMA, 1 RB, 20 MHz, QPSK, UL Subframe=2,7)	Х	31.53	112.13	36.44	9.30	60.0	±9.6 %
		Y	21.67	103.39	34.10		60.0	
40040		Z	60.26	130.33	42.49		60.0	
10648- AAA	CDMA2000 (1x Advanced)	X	1.02	68.95	14.63	0.00	150.0	± 9.6 %
		Υ	0.73	63.24	10.94		150.0	
		Z	0.74	64.50	11.46		150.0	
10652- AAD	LTE-TDD (OFDMA, 5 MHz, E-TM 3.1, Clipping 44%)	Х	4.61	69.49	17.77	2.23	80.0	± 9.6 %
		Y	4.42	68.17	17.13		80.0	
40050		Z	4.44	69.19	17.56		80.0	
10653- AAD	LTE-TDD (OFDMA, 10 MHz, E-TM 3.1, Clipping 44%)	Х	5.02	68.51	17.69	2.23	0.08	± 9.6 %
		Υ	4,91	67.60	17.24		80.0	
10654-	LITE TOD (OFDIA) AS ALL SERVICES	Z	4.88	68.24	17.54		80.0	
AAD	LTE-TDD (OFDMA, 15 MHz, E-TM 3.1, Clipping 44%)	Х	4.94	68,17	17.67	2.23	80.0	± 9.6 %
			4.84	67.30	17.24		80.0	
10655	LTE TOD (OFDIA) COARL ETHIC:	Z	4.81	67.88	17.53		80.0	
10655- AAE	LTE-TDD (OFDMA, 20 MHz, E-TM 3.1, Clipping 44%)	Х	4.99	68.20	17.71	2.23	80.0	±9.6 %
		Y	4.89	67.36	17.28		80.0	
10658- AAA	Pulse Waveform (200Hz, 10%)	Z X	4.87 10.67	67.89 82.28	17.57 21.32	10.00	80.0 50.0	± 9.6 %
100		Υ	11 11	00.00	00.70			
			11.44	83.93	22.76		50.0	
10659-	Pulse Waveform (200Hz, 20%)	Z	15.38	89.40	23.97		50.0	
AAA	i dise vvaveloitii (200Fi2, 20%)	X	21.33	93.47	23.49	6.99	60,0	± 9.6 %
		Y	21.39	94.92	24.80		60.0	
		Z _]	100.00	116.73	29.85		60.0	

October 22, 2018

10660- AAA	Pulse Waveform (200Hz, 40%)	X	100.00	113.01	26.63	3.98	80.0	± 9.6 %
		Y	100.00	115.25	27.91		80.0	
		Z	100.00	114.49	27.21		80.0	
10661- AAA	Pulse Waveform (200Hz, 60%)	Х	100.00	114.40	25.85	2.22	100.0	± 9.6 %
		Y	100.00	114.52	26.06		100.0	
		Z	100.00	115.33	26.15		100.0	
10662- AAA	Pulse Waveform (200Hz, 80%)	Х	100.00	122.98	27.56	0.97	120.0	± 9.6 %
		Y	100.00	113.64	23.74		120.0	
		Z	100.00	119.02	25.78	***************************************	120.0	
10670- AAA	Bluetooth Low Energy	X	100.00	114.95	26.37	2.19	100.0	± 9.6 %
		Y	100.00	115.10	26.57		100.0	
		Z	100.00	115.80	26.64		100.0	

^E Uncertainty is determined using the max, deviation from linear response applying rectangular distribution and is expressed for the square of the field value.

ES3DV3-SN:3287

Calibration Laboratory of

Schmid & Partner
Engineering AG
Zeughausstrasse 43, 8004 Zurich, Switzerland





S Schweizerischer Kalibrierdienst
C Service suisse d'étalonnage
Servizio svizzero di taratura
Swiss Calibration Service

Accredited by the Swiss Accreditation Service (SAS)

The Swiss Accreditation Service is one of the signatories to the EA

Multilateral Agreement for the recognition of calibration certificates

Accreditation No.: SCS 0108

Client

PC Test

Certificate No: ES3-3319_Mar18

CALIBRATION CERTIFICATE

Object

ES3DV3 - SN:3319

Calibration procedure(s)

QA CAL-01.v9, QA CAL-23.v5, QA CAL-25.v6 Calibration procedure for dosimetric E-field probes

BN 03/30/2018

Calibration date:

March 13, 2018

This calibration certificate documents the traceability to national standards, which realize the physical units of measurements (SI).

The measurements and the uncertainties with confidence probability are given on the following pages and are part of the certificate.

All calibrations have been conducted in the closed laboratory facility: environment temperature (22 ± 3)°C and humidity < 70%.

Calibration Equipment used (M&TE critical for calibration)

Primary Standards	ID	Cal Date (Certificate No.)	Scheduled Calibration
Power meter NRP	SN: 104778	04-Apr-17 (No. 217-02521/02522)	Apr-18
Power sensor NRP-Z91	SN: 103244	04-Apr-17 (No. 217-02521)	Apr-18
Power sensor NRP-Z91	SN: 103245	04-Apr-17 (No. 217-02525)	Apr-18
Reference 20 dB Attenuator	SN: S5277 (20x)	07-Apr-17 (No. 217-02528)	Apr-18
Reference Probe ES3DV2	SN: 3013	30-Dec-17 (No. ES3-3013_Dec17)	Dec-18
DAE4	SN: 660	21-Dec-17 (No. DAE4-660_Dec17)	Dec-18
Secondary Standards	ID	Check Date (in house)	Scheduled Check
Power meter E4419B	SN: GB41293874	06-Apr-16 (in house check Jun-16)	In house check: Jun-18
Power sensor E4412A	SN: MY41498087	06-Apr-16 (in house check Jun-16)	In house check: Jun-18
Power sensor E4412A	SN: 000110210	06-Apr-16 (in house check Jun-16)	In house check: Jun-18
RF generator HP 8648C	SN: US3642U01700	04-Aug-99 (in house check Jun-16)	In house check: Jun-18
Network Analyzer HP 8753E	SN: US37390585	18-Oct-01 (in house check Oct-17)	In house check: Oct-18

Calibrated by:

Name
Function
Signature

Laboratory Technician

Approved by:

Katja Pokovic
Technical Manager

Issued: March 15, 2018

This calibration certificate shall not be reproduced except in full without written approval of the laboratory.

Calibration Laboratory of

Schmid & Partner
Engineering AG
Zeughausstrasse 43, 8004 Zurich, Switzerland





S Schweizerischer Kalibrierdienst
C Service suisse d'étalonnage
Servizio svizzero di taratura
Swiss Calibration Service

Accreditation No.: SCS 0108

Accredited by the Swiss Accreditation Service (SAS)

The Swiss Accreditation Service is one of the signatories to the EA Multilateral Agreement for the recognition of calibration certificates

Glossary:

TSL NORMx,y,z tissue simulating liquid sensitivity in free space

ConvF DCP sensitivity in TSL / NORMx,y,z diode compression point

CF A, B, C, D crest factor (1/duty_cycle) of the RF signal modulation dependent linearization parameters

Polarization φ

φ rotation around probe axis

Polarization 9

9 rotation around an axis that is in the plane normal to probe axis (at measurement center),

i.e., 9 = 0 is normal to probe axis

Connector Angle

information used in DASY system to align probe sensor X to the robot coordinate system

Calibration is Performed According to the Following Standards:

- a) IEEE Std 1528-2013, "IEEE Recommended Practice for Determining the Peak Spatial-Averaged Specific Absorption Rate (SAR) in the Human Head from Wireless Communications Devices: Measurement Techniques", June 2013
- b) IEC 62209-1, ", "Measurement procedure for the assessment of Specific Absorption Rate (SAR) from handheld and body-mounted devices used next to the ear (frequency range of 300 MHz to 6 GHz)", July 2016
- c) IEC 62209-2, "Procedure to determine the Specific Absorption Rate (SAR) for wireless communication devices used in close proximity to the human body (frequency range of 30 MHz to 6 GHz)", March 2010
- d) KDB 865664, "SAR Measurement Requirements for 100 MHz to 6 GHz"

Methods Applied and Interpretation of Parameters:

- NORMx,y,z: Assessed for E-field polarization 9 = 0 (f ≤ 900 MHz in TEM-cell; f > 1800 MHz: R22 waveguide).
 NORMx,y,z are only intermediate values, i.e., the uncertainties of NORMx,y,z does not affect the E²-field uncertainty inside TSL (see below ConvF).
- NORM(f)x,y,z = NORMx,y,z * frequency_response (see Frequency Response Chart). This linearization is implemented in DASY4 software versions later than 4.2. The uncertainty of the frequency response is included in the stated uncertainty of ConvF.
- DCPx,y,z: DCP are numerical linearization parameters assessed based on the data of power sweep with CW signal (no uncertainty required). DCP does not depend on frequency nor media.
- PAR: PAR is the Peak to Average Ratio that is not calibrated but determined based on the signal characteristics
- Ax,y,z; Bx,y,z; Cx,y,z; Dx,y,z; VRx,y,z: A, B, C, D are numerical linearization parameters assessed based on the data of power sweep for specific modulation signal. The parameters do not depend on frequency nor media. VR is the maximum calibration range expressed in RMS voltage across the diode.
- ConvF and Boundary Effect Parameters: Assessed in flat phantom using E-field (or Temperature Transfer Standard for f ≤ 800 MHz) and inside waveguide using analytical field distributions based on power measurements for f > 800 MHz. The same setups are used for assessment of the parameters applied for boundary compensation (alpha, depth) of which typical uncertainty values are given. These parameters are used in DASY4 software to improve probe accuracy close to the boundary. The sensitivity in TSL corresponds to NORMx,y,z * ConvF whereby the uncertainty corresponds to that given for ConvF. A frequency dependent ConvF is used in DASY version 4.4 and higher which allows extending the validity from ± 50 MHz to ± 100 MHz
- Spherical isotropy (3D deviation from isotropy): in a field of low gradients realized using a flat phantom exposed by a patch antenna.
- Sensor Offset: The sensor offset corresponds to the offset of virtual measurement center from the probe tip (on probe axis). No tolerance required.
- Connector Angle: The angle is assessed using the information gained by determining the NORMx (no uncertainty required).

Certificate No: ES3-3319_Mar18 Page 2 of 39

Probe ES3DV3

SN:3319

Manufactured: Calibrated:

January 10, 2012 March 13, 2018

Calibrated for DASY/EASY Systems

(Note: non-compatible with DASY2 system!)

March 13, 2018 ES3DV3-- SN:3319

DASY/EASY - Parameters of Probe: ES3DV3 - SN:3319

Basic Calibration Parameters

	Sensor X	Sensor Y	Sensor Z	Unc (k=2)
Norm $(\mu V/(V/m)^2)^A$	1.08	1.05	1.12	± 10.1 %
DCP (mV) ^B	104.0	103.0	104.0	

Modulation Calibration Parameters

UID	Communication System Name		A dB	B dB√μV	С	D dB	VR mV	Unc ^t (k=2)
0	CW	X	0.0	0.0	1.0	0.00	197.9	±3.8 %
		Υ	0.0	0.0	1.0		198.2	
		Z	0.0	0.0	1.0		200.6	

Note: For details on UID parameters see Appendix.

Sensor Model Parameters

	C1	C2	α	T1	T2	Т3	T4	T5	T6
	fF	fF	V ⁻¹	ms.V⁻²	ms.V ^{~1}	ms	V-2	V ⁻¹	
X	60.52	430.8	35.08	29.64	3.011	5.10	0.615	0.538	1.010
Υ	55.79	400.8	35.48	29.01	2.492	5.10	0.600	0.518	1.009
Z	63.98	455.3	34.93	29.72	3.442	5.10	0.679	0.571	1.011

The reported uncertainty of measurement is stated as the standard uncertainty of measurement multiplied by the coverage factor k=2, which for a normal distribution corresponds to a coverage probability of approximately 95%.

A The uncertainties of Norm X,Y,Z do not affect the E2-field uncertainty inside TSL (see Pages 5 and 6).

Numerical linearization parameter: uncertainty not required.

E Uncertainty is determined using the max. deviation from linear response applying rectangular distribution and is expressed for the square of the field value.

ES3DV3- SN:3319 March 13, 2018

DASY/EASY - Parameters of Probe: ES3DV3 - SN:3319

Calibration Parameter Determined in Head Tissue Simulating Media

f (MHz) ^c	Relative Permittivity ^F	Conductivity (S/m) F	ConvF X	ConvF Y	ConvF Z	Alpha ^G	Depth ^G (mm)	Unc (k=2)
750	41.9	0.89	6.70	6.70	6.70	0.80	1.21	± 12.0 %
835	41.5	0.90	6.44	6.44	6.44	0.80	1.17	± 12.0 %
1750	40.1	1.37	5.49	5.49	5.49	0.65	1.43	± 12.0 %
1900	40.0	1.40	5.29	5.29	5.29	0.76	1.30	± 12.0 %
2300	39.5	1.67	5.06	5.06	5.06	0.72	1.29	± 12.0 %
2450	39.2	1.80	4.71	4,71	4.71	0.77	1.30	± 12.0 %
2600	39.0	1.96	4.55	4.55	4.55	0.80	1.31	± 12.0 %

^c Frequency validity above 300 MHz of ± 100 MHz only applies for DASY v4.4 and higher (see Page 2), else it is restricted to ± 50 MHz. The uncertainty is the RSS of the ConvF uncertainty at calibration frequency and the uncertainty for the indicated frequency band. Frequency validity below 300 MHz is ± 10, 25, 40, 50 and 70 MHz for ConvF assessments at 30, 64, 128, 150 and 220 MHz respectively. Above 5 GHz frequency validity can be extended to ± 110 MHz.

F At frequencies below 3 GHz, the validity of tissue parameters (ε and σ) can be relaxed to ± 10% if liquid compensation formula is applied to measured SAR values. At frequencies above 3 GHz, the validity of tissue parameters (ε and σ) is restricted to ± 5%. The uncertainty is the RSS of the CopyE uncertainty for indicated target fissue parameters.

the ConvF uncertainty for indicated target tissue parameters.

^G Alpha/Depth are determined during calibration. SPEAG warrants that the remaining deviation due to the boundary effect after compensation is always less than ± 1% for frequencies below 3 GHz and below ± 2% for frequencies between 3-6 GHz at any distance larger than half the probe tip diameter from the boundary.

ES3DV3- SN:3319 March 13, 2018

DASY/EASY - Parameters of Probe: ES3DV3 - SN:3319

Calibration Parameter Determined in Body Tissue Simulating Media

f (MHz) ^C	Relative Permittivity ^F	Conductivity (S/m) F	ConvF X	ConvF Y	ConvF Z	Alpha ^G	Depth ^G (mm)	Unc (k=2)
750	55.5	0.96	6.32	6.32	6.32	0.65	1.26	± 12.0 %
835	55.2	0.97	6.20	6.20	6.20	0.80	1.14	± 12.0 %
1750	53.4	1.49	5.05	5.05	5.05	0.76	1.27	± 12.0 %
1900	53.3	1.52	4.84	4.84	4.84	0.55	1.56	± 12.0 %
2300	52.9	1.81	4.63	4.63	4.63	0.80	1.30	± 12.0 %
2450	52.7	1.95	4.51	4.51	4.51	0.80	1.25	± 12.0 %
2600	52.5	2.16	4.33	4.33	4.33	0.80	1.20	± 12.0 %

^c Frequency validity above 300 MHz of ± 100 MHz only applies for DASY v4.4 and higher (see Page 2), else it is restricted to ± 50 MHz. The uncertainty is the RSS of the ConvF uncertainty at calibration frequency and the uncertainty for the indicated frequency band. Frequency validity below 300 MHz is ± 10, 25, 40, 50 and 70 MHz for ConvF assessments at 30, 64, 128, 150 and 220 MHz respectively. Above 5 GHz frequency validity can be extended to ± 110 MHz.

validity can be extended to ± 110 MHz.

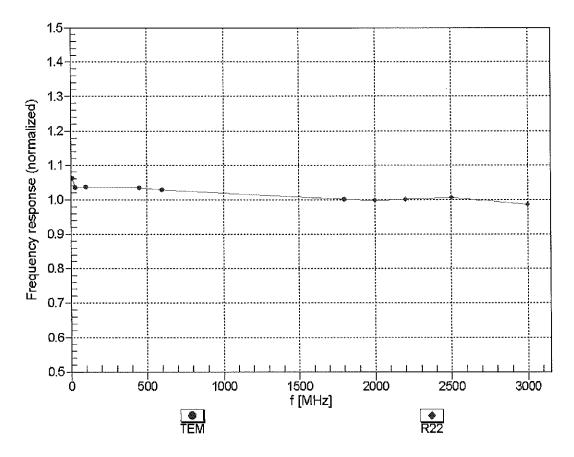
F At frequencies below 3 GHz, the validity of tissue parameters (ε and σ) can be relaxed to ± 10% if liquid compensation formula is applied to measured SAR values. At frequencies above 3 GHz, the validity of tissue parameters (ε and σ) is restricted to ± 5%. The uncertainty is the RSS of the ConvF uncertainty for indicated target tissue parameters.

G Alpha/Depth are determined during calibration. SPEAG warrants that the remaining deviation due to the boundary effect after compensation is

Alpha/Depth are determined during calibration. SPEAG warrants that the remaining deviation due to the boundary effect after compensation is always less than ± 1% for frequencies below 3 GHz and below ± 2% for frequencies between 3-6 GHz at any distance larger than half the probe tip diameter from the boundary.

March 13, 2018 ES3DV3-SN:3319

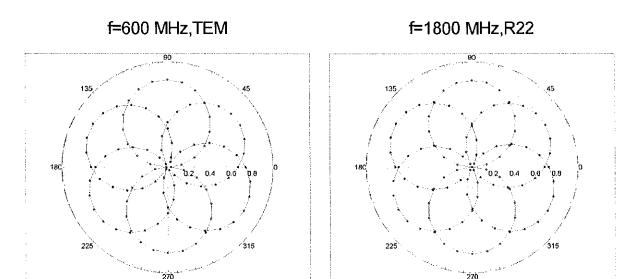
Frequency Response of E-Field (TEM-Cell:ifi110 EXX, Waveguide: R22)



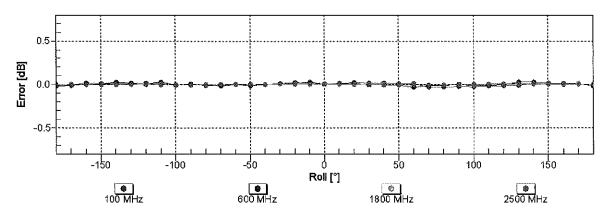
Uncertainty of Frequency Response of E-field: ± 6.3% (k=2)

ES3DV3-- SN:3319 March 13, 2018

Receiving Pattern (ϕ), $\theta = 0^{\circ}$



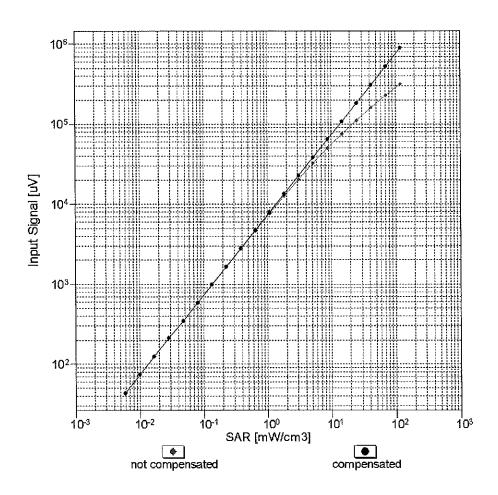
Tot

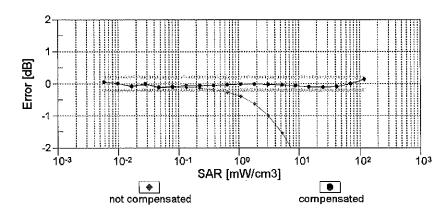


Uncertainty of Axial Isotropy Assessment: ± 0.5% (k=2)

Tot

Dynamic Range f(SAR_{head}) (TEM cell , f_{eval}= 1900 MHz)



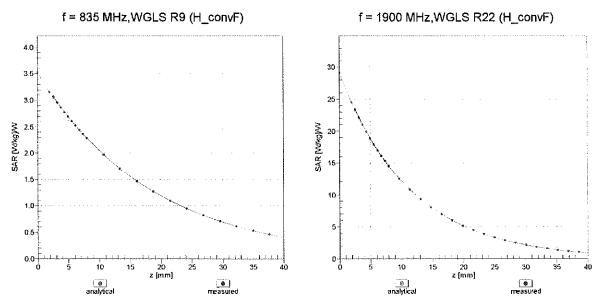


Uncertainty of Linearity Assessment: ± 0.6% (k=2)

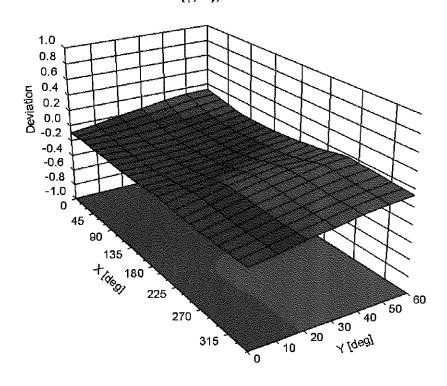



ES3DV3-- SN:3319 March 13, 2018

Conversion Factor Assessment



Deviation from Isotropy in Liquid Error (φ, θ), f = 900 MHz





ES3DV3- SN:3319 March 13, 2018

DASY/EASY - Parameters of Probe: ES3DV3 - SN:3319

Other Probe Parameters

Sensor Arrangement	Triangular
Connector Angle (°)	60.4
Mechanical Surface Detection Mode	enabled
Optical Surface Detection Mode	disabled
Probe Overall Length	337 mm
Probe Body Diameter	10 mm
Tip Length	10 mm
Tip Diameter	4 mm
Probe Tip to Sensor X Calibration Point	2 mm
Probe Tip to Sensor Y Calibration Point	2 mm
Probe Tip to Sensor Z Calibration Point	2 mm
Recommended Measurement Distance from Surface	3 mm

Certificate No: ES3-3319_Mar18 Page 11 of 39

Appendix: Modulation Calibration Parameters

UID	Communication System Name		A dB	B dBõV	С	D dB	VR mV	Max Unc ^E (k=2)
0	CW	Х	0.00	0.00	1.00	0.00	197.9	± 3.8 %
		Υ	0.00	0.00	1.00	0.00	198.2	
		Z	0.00	0.00	1.00		200.6	
10010- CAA	SAR Validation (Square, 100ms, 10ms)	X	9.56	81.28	19.98	10.00	25.0	±9.6 %
	- Vinter	Y	8.09	78.70	18.35		25.0	
		Z	8.70	79.52	19.57		25.0	
10011- CAB	UMTS-FDD (WCDMA)	Х	1.34	72.37	18.08	0.00	150.0	± 9.6 %
		Υ	0.99	67.12	14.82		150.0	
40040		Z	1.12	68.87	16.00		150.0	
10012- CAB	IEEE 802.11b WiFi 2.4 GHz (DSSS, 1 Mbps)	×	1.37	66.58	17.00	0.41	150.0	± 9.6 %
		Y	1.25	64.92	15.59		150.0	
10013-	IEEE 902 44 - WIELD 4 CH - (DOOS	Z	1.32	65.58	16.11		150.0	
CAB	IEEE 802.11g WiFi 2.4 GHz (DSSS- OFDM, 6 Mbps)	X	5.18	67.48	17.64	1.46	150.0	± 9.6 %
		Y	5.08	67.20	17.36		150.0	
10021-	GSM-FDD (TDMA, GMSK)	Z	5.20	67.32	17.47		150.0	
DAC	GSW-FDD (TDWA, GWSK)	X	20.40	95.52	26.57	9.39	50.0	± 9.6 %
		Y	29.46	101.11	27.60		50.0	
10023- DAC	GPRS-FDD (TDMA, GMSK, TN 0)	X	14.66 18.37	89.52 93.61	24.83 26.02	9.57	50.0 50.0	± 9.6 %
D, 10		Υ	24.41	97.95	26.72		50.0	
- VII		ż	13.84	88.39	24.49		50.0	
10024- DAC	GPRS-FDD (TDMA, GMSK, TN 0-1)	X	100.00	119.56	31.31	6.56	60.0	± 9.6 %
		Y	100.00	117.39	29.93		60.0	
		Z	47.21	108.31	28.71		60.0	
10025- DAC	EDGE-FDD (TDMA, 8PSK, TN 0)	Х	21.09	108.48	41.18	12.57	50.0	± 9.6 %
		Υ	17.11	102.80	38.82		50.0	
	and the state of t	Z	18.44	103.12	38.97		50.0	
10026- DAC	EDGE-FDD (TDMA, 8PSK, TN 0-1)	Х	21.59	105.09	36.25	9.56	60.0	±9.6%
		Υ	18.95	102,20	35.03		60.0	
40007	ODDO EDD (TDMA OMOK THE 4 C)	Z	18.49	100.22	34.38		60.0	
10027- DAC	GPRS-FDD (TDMA, GMSK, TN 0-1-2)	X	100.00	118,49	29.83	4.80	80.0	± 9.6 %
		l Y	100.00	115.83	28.28		80.0	
10028- DAC	GPRS-FDD (TDMA, GMSK, TN 0-1-2-3)	X	100.00	118.30 118.84	29.89 29.14	3.55	80.0 100.0	± 9.6 %
<u> </u>		Y	100.00	115.36	27.25		100.0	
		Ż	100.00	118.10	28.92		100.0	
10029- DAC	EDGE-FDD (TDMA, 8PSK, TN 0-1-2)	X	15.08	97.16	32.49	7.80	80.0	± 9.6 %
		Y	12.90	93.80	31.06	1	80.0	
		Z	13.60	93.82	31.09		80.0	
10030- CAA	IEEE 802.15.1 Bluetooth (GFSK, DH1)	Х	100.00	118.11	30.01	5.30	70.0	±9.6 %
		Υ	100.00	115.58	28.50		70.0	
		Z	100.00	118.16	30.20		70.0	
10031- CAA	IEEE 802.15.1 Bluetooth (GFSK, DH3)	X	100.00	121.01	28.44	1.88	100.0	± 9.6 %
		Υ	100.00	114.03	25.11		100.0	
		Z	100.00	118.73	27.54	[100.0	

10032- CAA	IEEE 802.15.1 Bluetooth (GFSK, DH5)	Х	100.00	127.26	29.88	1.17	100.0	± 9.6 %
**************************************		Υ	100.00	114.89	24.38		100.0	
		Z	100.00	122.11	27.79		100.0	
10033- CAA	IEEE 802.15.1 Bluetooth (PI/4-DQPSK, DH1)	X	21.21	99.84	27.91	5.30	70.0	± 9.6 %
		Υ	19.09	97.43	26.61		70.0	
		Ζ	13.98	92.26	25.56		70.0	
10034- CAA	IEEE 802.15.1 Bluetooth (PI/4-DQPSK, DH3)	Х	14.93	98.23	25.94	1.88	100.0	± 9.6 %
		Υ	7.46	86.71	21.62		100.0	
		Z	7.45	87.10	22.42		100.0	
10035- CAA	IEEE 802.15.1 Bluetooth (PI/4-DQPSK, DH5)	Х	7.98	90,77	23.49	1.17	100.0	± 9.6 %
		Y	3.97	79.58	18.90		100.0	
10000	/FFF 000 / 100 FFF 100	Z	4.48	81.52	20.27		100.0	
10036- CAA	IEEE 802.15.1 Bluetooth (8-DPSK, DH1)	X	26,12	103.52	29.04	5.30	70.0	± 9.6 %
		Υ	24.16	101.42	27.84		70.0	
10027	IEEE 900 45 4 Blust-str (0 DDOK DUO)	Z	15.99	94.67	26.38	4.00	70.0	1000
10037- CAA	IEEE 802.15.1 Bluetooth (8-DPSK, DH3)	X	14.25	97.55	25.70	1.88	100.0	± 9.6 %
		Y	7.04	85.92	21.32	···	100.0	
10038-	JEEE 000 45 4 Phys. to - th. (0 PDOK PLIE)	Z	7.24	86.72	22.25	4 4 5	100.0	
CAA	IEEE 802.15.1 Bluetooth (8-DPSK, DH5)	X	8.53	92.07	23.99	1.17	100.0	± 9.6 %
		Y	4.13	80.37	19.27		100.0	
40000	ODMAGGGG (A. DTT. DOA)	Z	4.65	82.31	20.62		100.0	
10039- CAB	CDMA2000 (1xRTT, RC1)	X	2.96	79.09	19.43	0.00	150.0	± 9.6 %
		Y	1.75	71.10	15.36		150.0	
40040	IO EL /IO 400 EDD /TDM/ EDM DI/	Z	2.10	73.23	16.92		150.0	
10042- CAB	IS-54 / IS-136 FDD (TDMA/FDM, PI/4- DQPSK, Halfrate)	Х	53.77	109.05	28.70	7.78	50.0	± 9.6 %
		Υ	79.10	112.95	28.86		50.0	
		Z	23.46	96.42	25.41		50.0	
10044- CAA	IS-91/EIA/TIA-553 FDD (FDMA, FM)	Х	0.00	123.18	1.26	0.00	150.0	± 9.6 %
		Υ	0.02	127.84	0.07		150.0	
		Z	0.00	110.77	4.52		150.0	
10048- CAA	DECT (TDD, TDMA/FDM, GFSK, Full Slot, 24)	Х	11.41	83.11	24.20	13.80	25.0	± 9.6 %
		Υ	12.66	85.48	24.49		25.0	
		Z	10.45	80.79	23.56		25.0	
10049- CAA	DECT (TDD, TDMA/FDM, GFSK, Double Slot, 12)	X	13.41	87.55	24.40	10.79	40.0	± 9.6 %
		Y	15.25	89.77	24.55		40.0	ļ
1005-		Z	11.61	84.53	23.55		40.0	
10056- CAA	UMTS-TDD (TD-SCDMA, 1.28 Mcps)	X	13.37	87.98	25.03	9.03	50.0	± 9.6 %
		Υ	13,72	88.51	24.74		50.0	
		Z	11.72	85.02	24.05		50.0	ļ
10058- DAC	EDGE-FDD (TDMA, 8PSK, TN 0-1-2-3)	X	11.14	91,28	29.72	6.55	100.0	± 9.6 %
		Y	9.52	87.98	28.26		100.0	
40050		Z	10.41	88.91	28.62		100.0	
10059- CAB	IEEE 802.11b WiFi 2.4 GHz (DSSS, 2 Mbps)	X	1.60	69.38	18.31	0.61	110.0	±9.6%
		Υ	1.43	67.15	16.67	<u> </u>	110.0	
		Z	1.53	67.97	17.25		110.0	
10060- CAB	IEEE 802.11b WiFi 2.4 GHz (DSSS, 5.5 Mbps)	Х	100.00	133.15	34.60	1.30	110.0	± 9.6 %
		Υ	100.00	128.63	32.36		110.0	
		Z	100.00	130.16	33.31		110.0	1

10062- CAC 10063- CAC 10064- CAC	Mbps) IEEE 802.11a/h WiFi 5 GHz (OFDM, 6 Mbps) IEEE 802.11a/h WiFi 5 GHz (OFDM, 9 Mbps) IEEE 802.11a/h WiFi 5 GHz (OFDM, 12 Mbps)	Y Z X Y Z X X X	11.26 10.95 4.90 4.79 4.90 4.95 4.84 4.95	97.49 96.57 67.24 66.94 67.05 67.42	27.04 26.98 16.94 16.63 16.74 17.09	0,49	110.0 110.0 100.0	± 9.6 %
10063- CAC 10064- CAC	Mbps) IEEE 802.11a/h WiFi 5 GHz (OFDM, 9 Mbps) IEEE 802.11a/h WiFi 5 GHz (OFDM, 12 Mbps)	X Y Z X Y Z	10.95 4.90 4.79 4.90 4.95	96.57 67.24 66.94 67.05 67.42	26.98 16.94 16.63 16.74	0.49	110.0 100.0	± 9.6 %
10063- CAC 10064- CAC	Mbps) IEEE 802.11a/h WiFi 5 GHz (OFDM, 9 Mbps) IEEE 802.11a/h WiFi 5 GHz (OFDM, 12 Mbps)	X Y Z X Y	4.90 4.79 4.90 4.95	67.24 66.94 67.05 67.42	16.94 16.63 16.74	0.49	100.0	± 9.6 %
10063- CAC 10064- CAC	Mbps) IEEE 802.11a/h WiFi 5 GHz (OFDM, 9 Mbps) IEEE 802.11a/h WiFi 5 GHz (OFDM, 12 Mbps)	Y Z X Y Z	4.79 4.90 4.95	66.94 67.05 67.42	16.63 16.74	0.49	100.0	E 9.0 76
10064- CAC	Mbps) IEEE 802.11a/h WiFi 5 GHz (OFDM, 12 Mbps)	X X Y	4.90 4.95 4.84	67.05 67.42	16.74			1
10064- CAC	Mbps) IEEE 802.11a/h WiFi 5 GHz (OFDM, 12 Mbps)	X Y Z	4.95 4.84	67.42	·····	ļ		
10064- CAC	Mbps) IEEE 802.11a/h WiFi 5 GHz (OFDM, 12 Mbps)	Y	4.84		17.09		100.0	
10065-	Mbps)	Z				0.72	100.0	± 9.6 %
10065-	Mbps)		4 95	67.10	16.77		100.0	
10065-	Mbps)	X		67.23	16.89		100.0	
3			5.28	67.75	17.35	0.86	100.0	± 9.6 %
3	IPPP 000 44 //	Υ	5.16	67.43	17.04		100.0	
3		Z	5.30	67.59	17.17		100.0	
1	IEEE 802.11a/h WiFi 5 GHz (OFDM, 18 Mbps)	Х	5.19	67.81	17.53	1.21	100.0	± 9.6 %
		Υ	5.07	67.47	17.22		100.0	
		Z	5.21	67.65	17.35	ļ	100.0	
10066- CAC	IEEE 802.11a/h WiFi 5 GHz (OFDM, 24 Mbps)	Х	5.25	67.95	17.76	1.46	100.0	± 9.6 %
		Υ	5.12	67.61	17.44		100.0	
		Z	5.27	67.80	17.59		100.0	
10067- CAC	IEEE 802.11a/h WiFi 5 GHz (OFDM, 36 Mbps)	Х	5.57	68.10	18.21	2.04	100.0	± 9.6 %
		Y	5.44	67.80	17.92		100.0	
		Z	5.60	67.97	18.05		100.0	
10068- CAC	IEEE 802.11a/h WiFi 5 GHz (OFDM, 48 Mbps)	Х	5.73	68.50	18.60	2.55	100.0	± 9.6 %
		Y	5.58	68.13	18.28		100.0	
		Ż	5.77	68.41	18.46		100.0	
10069- CAC	IEEE 802.11a/h WiFi 5 GHz (OFDM, 54 Mbps)	Х	5.81	68.43	18.78	2.67	100.0	±9.6 %
		Y	5.66	68.09	18.46		100.0	
		Ż	5.84	68.33	18.64		100.0	
10071- CAB	IEEE 802.11g WiFi 2.4 GHz (DSSS/OFDM, 9 Mbps)	X	5.34	67.73	18.04	1.99	100.0	± 9.6 %
	(Υ	5.22	67.44	17.75		100.0	
		Z	5.35	67.60	17.87		100.0	
10072- CAB	IEEE 802.11g WiFi 2.4 GHz (DSSS/OFDM, 12 Mbps)	X	5.42	68.35	18.39	2.30	100.0	± 9.6 %
	(2000) 01 0 m; 12 mopo/	Y	5.29	68.00	18.07	***************************************	100.0	
		Ż	5.44	68.21	18.22		100.0	
10073- CAB	IEEE 802.11g WiFi 2.4 GHz (DSSS/OFDM, 18 Mbps)	X	5.57	68.74	18.83	2.83	100.0	± 9.6 %
		Υ	5.42	68.36	18.50		100.0	
		Z	5.60	68.62	18.66		100.0	
10074- CAB	IEEE 802.11g WiFi 2.4 GHz (DSSS/OFDM, 24 Mbps)	X	5.61	68.84	19.10	3.30	100.0	± 9.6 %
	T /	Y	5.46	68.44	18.75		100.0	
	and the same of th	Z	5.65	68.74	18.95		100.0	<u> </u>
10075- CAB	IEEE 802.11g WiFi 2.4 GHz (DSSS/OFDM, 36 Mbps)	X	5.79	69.40	19.63	3.82	90.0	± 9.6 %
	- San Aspert	Υ	5.61	68.91	19.24		90.0	
		Z	5.85	69.35	19.51		90.0	
10076- CAB	IEEE 802.11g WiFi 2.4 GHz (DSSS/OFDM, 48 Mbps)	Х	5.80	69.20	19.75	4.15	90.0	± 9.6 %
		Y	5.64	68.73	19.37		90.0	
	***************************************	ż	5.86	69.15	19.63		90.0	
10077- CAB	IEEE 802.11g WiFi 2.4 GHz (DSSS/OFDM, 54 Mbps)	X	5.84	69.30	19.86	4.30	90.0	± 9.6 %
J. 1.D	(2 2 2 2 1 2 1 1 1 1 1 1 1 1 1 1 1 1 1 1	Y	5.68	68.82	19.47		90.0	
		Ż	5.90	69.25	19.74		90.0	

10081- CAB	CDMA2000 (1xRTT, RC3)	Х	1.29	72.14	16.36	0.00	150.0	± 9.6 %
		Y	0.81	65.51	12.24		150.0	
		Ż	0.99	67.68	14.05		150.0	
10082- CAB	IS-54 / IS-136 FDD (TDMA/FDM, PI/4- DQPSK, Fullrate)	Х	2.36	64.73	9.48	4.77	80.0	± 9.6 %
		Υ	1.97	63.15	8.18		80.0	
		Z	2.45	64.78	9.67		80.0	
10090- DAC	GPRS-FDD (TDMA, GMSK, TN 0-4)	X	100.00	119.65	31.37	6.56	60.0	± 9.6 %
		Y	100.00	117.49	29.99		60.0	
40007	LIMTO EDD (HODDA)	Z	45.52	107.81	28.61		60.0	
10097- CAB	UMTS-FDD (HSDPA)	X	2.00	69.44	16.95	0.00	150.0	± 9.6 %
	***************************************		1.78	67.32	15.42		150.0	
10009	UMTS-FDD (HSUPA, Subtest 2)	Z	1.87	67.93	15.97	0.00	150.0	1000
10098- CAB	OWIS-FDD (HSOPA, Subject 2)	X	1.97	69.46	16,95	0.00	150.0	± 9.6 %
			1.74	67.28	15.38		150.0	
10099-	EDGE-FDD (TDMA, 8PSK, TN 0-4)	Z	1.84 21.45	67.91	15.95	0.50	150.0	±0.60/
DAC	LDGL I DD (IDIVIA, OFOK, 114 U-4)	X		104.88	36.18	9.56	60.0	± 9.6 %
		Z	18.89 18.39		34.98		60.0	
10100-	LTE-FDD (SC-FDMA, 100% RB, 20	 	3,55	100.05 72.46	34.32 17.74	0.00	60.0 150.0	± 9.6 %
CAD	MHz, QPSK)	Ŷ	3.14	70.29	16.48	0.00		19.0%
V		Z	3.35	70.29	16.48		150.0 150.0	
10101- CAD	LTE-FDD (SC-FDMA, 100% RB, 20 MHz, 16-QAM)	X	3.45	68.62	16.57	0.00	150.0	± 9.6 %
UND	IVITIZ, TO-QAIVI)	Υ	3.26	67.61	15.85		150.0	
		Z	3,39	68.08	16.14		150.0	
10102- CAD	LTE-FDD (SC-FDMA, 100% RB, 20 MHz, 64-QAM)	X	3.54	68.46	16.61	0.00	150.0	± 9.6 %
		Y	3.37	67.56	15.95		150.0	***************************************
		Z	3.49	67.97	16.20		150.0	
10103- CAD	LTE-TDD (SC-FDMA, 100% RB, 20 MHz, QPSK)	X	8.98	78.82	21.57	3.98	65.0	± 9.6 %
		Y	8.50	78.15	21.17		65.0	
		Z	8.60	77.58	20.95		65.0	
10104- CAD	LTE-TDD (SC-FDMA, 100% RB, 20 MHz, 16-QAM)	Х	8.85	77.44	21.89	3.98	65,0	± 9.6 %
		Υ	8.45	76.83	21.49		65.0	
		Z	8.72	76.72	21.48		65.0	
10105- CAD	LTE-TDD (SC-FDMA, 100% RB, 20 MHz, 64-QAM)	X	8.33	76.23	21.66	3.98	65.0	± 9.6 %
		Y	7.79	75.22	21.09		65.0	
40400	LITE EDD (OO ED) (A 1000' ED 10	Z	7.71	74.28	20.69		65.0	
10108- CAE	LTE-FDD (SC-FDMA, 100% RB, 10 MHz, QPSK)	X	3.11	71.64	17.59	0.00	150.0	± 9.6 %
		Y	2.75	69.54	16.32		150.0	
10100	LTE EDD (90 EDMA 4000/ DD 40	Z	2.95	70.37	16.78		150.0	
10109- CAE	LTE-FDD (SC-FDMA, 100% RB, 10 MHz, 16-QAM)	X	3.12	68.50	16.56	0.00	150.0	± 9.6 %
		Y	2.92	67.41	15.75		150.0	
10110- CAE	LTE-FDD (SC-FDMA, 100% RB, 5 MHz, QPSK)	X	3.06 2.56	67.87 70.84	16.07 17.38	0.00	150.0 150.0	± 9.6 %
		Y	2.24	68.61	15.94		150.0	
		Z	2.42	69.44	16.48	<u> </u>	150.0	
10111- CAE	LTE-FDD (SC-FDMA, 100% RB, 5 MHz, 16-QAM)	X	2.84	69.29	16.96	0.00	150.0	± 9.6 %
		Y	2.62	68.02	15.99		150.0	

10112- CAE	LTE-FDD (SC-FDMA, 100% RB, 10 MHz, 64-QAM)	Х	3.23	68.35	16.55	0.00	150.0	± 9.6 %
		Υ	3.05	67.38	15.81		150.0	
		Z	3.18	67.77	16.10		150.0	<u> </u>
10113- CAE	LTE-FDD (SC-FDMA, 100% RB, 5 MHz, 64-QAM)	X	2.98	69.28	17.01	0.00	150.0	± 9.6 %
		Υ	2.77	68.14	16.13		150.0	***************************************
		Z	2.90	68.40	16.43		150.0	
10114- CAC	IEEE 802.11n (HT Greenfield, 13.5 Mbps, BPSK)	Х	5.25	67.55	16.67	0.00	150.0	± 9.6 %
		Υ	5.16	67.27	16.41		150.0	
		Ζ	5.23	67.36	16.47		150.0	
10115- CAC	IEEE 802.11n (HT Greenfield, 81 Mbps, 16-QAM)	Х	5.62	67.87	16.84	0.00	150.0	± 9.6 %
		Υ	5.53	67.61	16.59		150.0	
		Z	5.61	67.68	16.64		150.0	
10116- CAC	IEEE 802.11n (HT Greenfield, 135 Mbps, 64-QAM)	Х	5.38	67.84	16.74	0.00	150.0	± 9.6 %
		Υ	5.28	67.54	16.47		150.0	
		Z	5.37	67.64	16.53		150.0	
10117- CAC	IEEE 802.11n (HT Mixed, 13.5 Mbps, BPSK)	Х	5.26	67.57	16.70	0.00	150.0	±9.6%
		Υ	5.15	67.22	16.40		150.0	
		Z	5.24	67.39	16.51		150.0	
10118- CAC	IEEE 802.11n (HT Mixed, 81 Mbps, 16-QAM)	Х	5.70	68.05	16.94	0.00	150.0	±9.6 %
		Υ	5.61	67.82	16.70		150.0	
		Ζ	5.67	67.81	16.71		150.0	
10119- CAC	IEEE 802.11n (HT Mixed, 135 Mbps, 64-QAM)	Х	5.36	67.79	16.73	0.00	150.0	±9.6 %
		Υ	5.26	67.48	16.45		150.0	
		Z	5.34	67.59	16.52		150.0	
10140- CAD	LTE-FDD (SC-FDMA, 100% RB, 15 MHz, 16-QAM)	Х	3.59	68.46	16.53	0.00	150.0	± 9.6 %
		Y	3.41	67.56	15.87		150.0	
		Z	3.54	67.97	16.13		150.0	
10141- CAD	LTE-FDD (SC-FDMA, 100% RB, 15 MHz, 64-QAM)	Х	3.70	68.46	16.65	0.00	150.0	±9.6 %
		Υ	3.53	67.64	16.03		150.0	
		Z	3.65	67.99	16.26		150.0	
10142- CAD	LTE-FDD (SC-FDMA, 100% RB, 3 MHz, QPSK)	Х	2.36	71.08	17.31	0.00	150.0	± 9.6 %
		Υ	2.01	68.49	15.62		150.0	
		Z	2.20	69.37	16.30		150.0	
10143- CAD	LTE-FDD (SC-FDMA, 100% RB, 3 MHz, 16-QAM)	Х	2.76	70.34	17.00	0.00	150.0	± 9.6 %
		Υ	2.47	68.62	15.73		150.0	
		Z	2.62	69.02	16.23		150.0	
10144- CAD	LTE-FDD (SC-FDMA, 100% RB, 3 MHz, 64-QAM)	X	2.54	68.16	15.50	0.00	150.0	±9.6%
· · · · · · · · · · · · · · · · · · ·		Y	2.28	66.60	14.27		150.0	
40245		Z	2.46	67.23	14.93		150.0	
10145- CAE	LTE-FDD (SC-FDMA, 100% RB, 1.4 MHz, QPSK)	Х	1.75	69.86	15.18	0.00	150.0	± 9.6 %
		Y	1.29	65.55	12.27		150.0	
10146-	LTE-FDD (SC-FDMA, 100% RB, 1.4	Z X	1.55 4.07	67.61 76.05	14.05 17.30	0.00	150.0 150.0	± 9.6 %
CAE	MHz, 16-QAM)	,	0.50	00.00	40.00		450.0	
		Y	2.52	69.20	13.62	<u> </u>	150.0	
10147-	LTE-FDD (SC-FDMA, 100% RB, 1.4	Z	3.50	73.50	16.33	0.00	150.0	1000
CAE	MHz, 64-QAM)	X	5.72	80.95	19.32	0.00	150.0	± 9.6 %
		Υ	3.13	72.10	15.05		150.0	
		Z	4.43	76.91	17.88		150.0	

10149- CAD	LTE-FDD (SC-FDMA, 50% RB, 20 MHz, 16-QAM)	Х	3.13	68.56	16.60	0.00	150.0	± 9.6 %
		Y	2.93	67.47	15.80		150.0	
		Z	3.07	67.93	16.12		150.0	
10150- CAD	LTE-FDD (SC-FDMA, 50% RB, 20 MHz, 64-QAM)	Х	3.24	68.40	16.59	0.00	150.0	± 9.6 %
		Y	3.05	67.43	15.85		150.0	
		Z	3.18	67.82	16.13		150.0	
10151- CAD	LTE-TDD (SC-FDMA, 50% RB, 20 MHz, QPSK)	Х	9.59	81.21	22.61	3.98	65.0	± 9.6 %
		Υ	9.21	80.79	22.27		65.0	
		Z	9.05	79.62	21.87		65.0	
10152- CAD	LTE-TDD (SC-FDMA, 50% RB, 20 MHz, 16-QAM)	Х	8.53	77,77	21.82	3.98	65.0	± 9.6 %
		Υ	8.07	77,03	21.32		65.0	
		Z	8.36	76.93	21.37		65.0	
10153- CAD	LTE-TDD (SC-FDMA, 50% RB, 20 MHz, 64-QAM)	X	8.87	78.41	22.41	3.98	65.0	± 9.6 %
		Υ	8.48	77.88	22.02		65.0	
		Z	8.68	77.54	21.94		65.0	
10154- CAE	LTE-FDD (SC-FDMA, 50% RB, 10 MHz, QPSK)	X	2.63	71.34	17.67	0.00	150.0	± 9.6 %
		Y	2.29	69.04	16.21		150.0	
		Z	2.48	69.88	16.75		150.0	
10155- CAE	LTE-FDD (SC-FDMA, 50% RB, 10 MHz, 16-QAM)	Х	2.84	69.30	16.97	0.00	150.0	±9.6 %
		Υ	2.62	68.03	16.00		150.0	
		Z	2.75	68.36	16.34		150.0	
10156- CAE	LTE-FDD (SC-FDMA, 50% RB, 5 MHz, QPSK)	Х	2.26	71.67	17.44	0.00	150.0	± 9.6 %
		Y	1.86	68.59	15.46		150.0	
		Z	2.07	69.64	16.29		150.0	
10157- CAE	LTE-FDD (SC-FDMA, 50% RB, 5 MHz, 16-QAM)	Х	2.42	69.16	15.83	0.00	150.0	± 9.6 %
		Υ	2.11	67.12	14.31		150.0	
		Ζ	2.30	67.87	15.10		150.0	
10158- CAE	LTE-FDD (SC-FDMA, 50% RB, 10 MHz, 64-QAM)	Х	2.99	69.33	17.05	0.00	150.0	± 9.6 %
		Υ	2.78	68.20	16.17		150.0	
		Z	2.90	68.44	16.46	1	150.0	
10159- CAE	LTE-FDD (SC-FDMA, 50% RB, 5 MHz, 64-QAM)	Х	2.55	69.60	16.11	0,00	150.0	± 9.6 %
		Υ	2.22	67.56	14.60		150.0	
		Z	2.41	68.28	15.37		150.0	
10160- CAD	LTE-FDD (SC-FDMA, 50% RB, 15 MHz, QPSK)	X	3,02	70.16	17.19	0.00	150.0	± 9.6 %
		Υ	2.77	68.66	16.17		150.0	
		Z	2.91	69.14	16.50		150.0	
10161- CAD	LTE-FDD (SC-FDMA, 50% RB, 15 MHz, 16-QAM)	X	3.13	68.32	16.54	0.00	150.0	± 9.6 %
		Υ	2.95	67.34	15.78		150.0	
		Z	3.07	67.70	16.08		150.0	
10162- CAD	LTE-FDD (SC-FDMA, 50% RB, 15 MHz, 64-QAM)	X	3.23	68.35	16.60	0.00	150.0	± 9.6 %
		Υ	3.06	67.45	15.88		150.0	
		Z	3.18	67.74	16.14		150.0	
10166- CAE	LTE-FDD (SC-FDMA, 50% RB, 1.4 MHz, QPSK)	X	4.02	71.10	20.08	3.01	150.0	± 9.6 %
		Υ	3.79	70.19	19.37		150.0	
		Ζ	4.03	70.69	19.72		150.0	
10167- CAE	LTE-FDD (SC-FDMA, 50% RB, 1.4 MHz, 16-QAM)	Х	5.24	74.71	20.79	3.01	150.0	± 9.6 %
		Υ	4.82	73.39	19.92		150.0	
		Z	5.25	74.14	20.39		150.0	

10168- CAE	LTE-FDD (SC-FDMA, 50% RB, 1.4 MHz, 64-QAM)	X	5.76	76.76	21.96	3.01	150.0	± 9.6 %
		Y	5.36	75.66	21.24		150.0	
		Z	5.73	75.99	21.47		150.0	
10169- CAD	LTE-FDD (SC-FDMA, 1 RB, 20 MHz, QPSK)	Х	3.69	72,72	20.82	3.01	150.0	± 9.6 %
		Υ	3.33	70.78	19.63	-	150.0	
		Z	3.78	72.61	20.53		150.0	
10170- CAD	LTE-FDD (SC-FDMA, 1 RB, 20 MHz, 16-QAM)	Х	5.76	80.54	23.62	3.01	150.0	± 9.6 %
		<u>Y</u>	4.94	77.74	22,22		150.0	
10474	(TE EDD (00 ED) (Z	5.83	79.90	23.09		150.0	
10171- AAD	LTE-FDD (SC-FDMA, 1 RB, 20 MHz, 64-QAM)	X	4.61	75.69	20.76	3.01	150.0	± 9.6 %
		Y	3.94	72.92	19.25		150.0	····
10170	LTE TOD (OO FDMA 4 DD OO MIL	Z	4.70	75.28	20.35		150.0	
10172- CAD	LTE-TDD (SC-FDMA, 1 RB, 20 MHz, QPSK)	X	36.99	114.19	35.08	6.02	65.0	± 9.6 %
		Y	22.97	105.21	32.24		65.0	
10470	LTC TOD (OO FDMA / DD OO W)	Z	26.68	106.36	32.56		65.0	
10173- CAD	LTE-TDD (SC-FDMA, 1 RB, 20 MHz, 16-QAM)	X	41.01	110.69	32.32	6.02	65.0	± 9.6 %
		Y	35.83	108.35	31.36		65.0	
10474	LITE TOD (OO FOMA 4 FF CO 10)	Z	28.00	102.66	29.85		65.0	
10174- CAD	LTE-TDD (SC-FDMA, 1 RB, 20 MHz, 64-QAM)	X	30.73	104.07	29.95	6.02	65.0	± 9.6 %
		Υ	27.27	102.14	29.08		65.0	
40475	LTE EDD (OG ED)	Z	22.20	97.35	27.81		65.0	
10175- CAE	LTE-FDD (SC-FDMA, 1 RB, 10 MHz, QPSK)	X	3.64	72.35	20.56	3.01	150.0	± 9.6 %
		Υ	3.28	70.42	19.36		150.0	
40470		Z	3.72	72.25	20.28		150.0	
10176- CAE	LTE-FDD (SC-FDMA, 1 RB, 10 MHz, 16-QAM)	×	5.77	80.56	23.63	3.01	150.0	± 9.6 %
		Y	4.95	77.76	22.23		150.0	
46488	1	Z	5.84	79.92	23.10		150.0	
10177- CAG	LTE-FDD (SC-FDMA, 1 RB, 5 MHz, QPSK)	Х	3.67	72.53	20.66	3.01	150.0	± 9.6 %
		Y	3.31	70.60	19.46		150.0	
		Z	3.76	72.42	20.38		150.0	
10178- CAE	LTE-FDD (SC-FDMA, 1 RB, 5 MHz, 16-QAM)	X	5.68	80.23	23.47	3.01	150.0	± 9.6 %
		Υ	4.88	77.46	22.08		150.0	
10.170		Z	5.74	79.60	22.95		150.0	
10179- CAE	LTE-FDD (SC-FDMA, 1 RB, 10 MHz, 64-QAM)	X	5.14	77.96	22.04	3.01	150.0	± 9.6 %
		Υ	4.38	75.13	20.57		150.0	
40466	1.75 500 600 500 500	Z	5.21	77.41	21.56		150.0	
10180- CAE	LTE-FDD (SC-FDMA, 1 RB, 5 MHz, 64-QAM)	X	4.59	75.59	20.70	3.01	150.0	± 9.6 %
	чим	Υ	3.92	72.83	19.19		150.0	
46464		Z	4.68	75.18	20.29		150.0	-
10181- CAD	LTE-FDD (SC-FDMA, 1 RB, 15 MHz, QPSK)	Х	3.66	72.51	20.66	3.01	150.0	± 9.6 %
		Y	3.30	70.58	19.46		150.0	
40400	LTE EDD (OO EDM) 4 DD 45 H	Z	3.75	72.41	20.37		150.0	
10182- CAD	LTE-FDD (SC-FDMA, 1 RB, 15 MHz, 16-QAM)	X	5.67	80.21	23.46	3.01	150.0	± 9.6 %
		Υ	4.87	77.43	22.07		150.0	
40455		Z	5.73	79.57	22.94		150.0	
10183- AAC	LTE-FDD (SC-FDMA, 1 RB, 15 MHz, 64-QAM)	Х	4.58	75.56	20.68	3.01	150.0	± 9.6 %
		Υ	3.92	72.80	19,18		150.0	
		Z	4.67	75.15	20.27		150.0	

10184- CAD	LTE-FDD (SC-FDMA, 1 RB, 3 MHz, QPSK)	X	3.68	72.56	20.68	3.01	150.0	± 9.6 %
		Y	3.32	70.63	19.48		150.0	***************************************
	· · · · · · · · · · · · · · · · · · ·	ż	3.77	72.45	20.39		150.0	
10185- CAD	LTE-FDD (SC-FDMA, 1 RB, 3 MHz, 16-QAM)	Х	5.70	80.29	23.50	3.01	150.0	± 9.6 %
		Υ	4.90	77.51	22.11		150.0	
		Z	5.76	79.65	22.97		150.0	
10186- AAD	LTE-FDD (SC-FDMA, 1 RB, 3 MHz, 64-QAM)	Х	4.61	75.64	20.72	3.01	150.0	± 9.6 %
		Υ	3.94	72.88	19.21	~	150.0	
		Z	4.69	75.23	20.31		150.0	
10187- CAE	LTE-FDD (SC-FDMA, 1 RB, 1.4 MHz, QPSK)	Х	3.69	72.61	20.73	3.01	150.0	± 9.6 %
		Υ	3.33	70.68	19.54		150.0	
		Ζ	3.77	72.50	20.44		150.0	
10188- CAE	LTE-FDD (SC-FDMA, 1 RB, 1.4 MHz, 16-QAM)	X	5.93	81.11	23.91	3.01	150.0	± 9.6 %
		Υ	5.09	78.33	22.53		150.0	
		Z	5.99	80.44	23.37		150.0	
10189- AAE	LTE-FDD (SC-FDMA, 1 RB, 1.4 MHz, 64-QAM)	X	4.73	76.16	21.02	3.01	150.0	± 9.6 %
		Y	4.04	73.37	19.51		150.0	
		Z	4.82	75.73	20.60		150.0	
10193- CAC	IEEE 802.11n (HT Greenfield, 6.5 Mbps, BPSK)	Х	4.67	66.99	16.47	0.00	150.0	± 9.6 %
		Υ	4.56	66,66	16.13		150.0	
		Z	4.66	66.78	16.26		150.0	
10194- CAC	IEEE 802.11n (HT Greenfield, 39 Mbps, 16-QAM)	Х	4.87	67.36	16.58	0.00	150.0	± 9.6 %
		Υ	4.75	67.00	16.25		150.0	
		Z	4.87	67.15	16.37		150.0	
10195- CAC	IEEE 802.11n (HT Greenfield, 65 Mbps, 64-QAM)	X	4.91	67.37	16.59	0.00	150.0	±9.6 %
		Υ	4.79	67.03	16.27		150.0	
		Ζ	4.91	67.16	16.38		150.0	
10196- CAC	IEEE 802.11n (HT Mixed, 6.5 Mbps, BPSK)	Х	4.69	67.10	16.51	0,00	150.0	± 9.6 %
		Υ	4.58	66.74	16.16		150.0	
		Ζ	4.69	66.88	16.30		150.0	
10197- CAC	IEEE 802.11n (HT Mixed, 39 Mbps, 16-QAM)	X	4,89	67.38	16.59	0.00	150.0	± 9.6 %
		Υ	4.77	67.03	16.26		150.0	
		Z	4.88	67.17	16.38		150.0	
10198- CAC	IEEE 802.11n (HT Mixed, 65 Mbps, 64-QAM)	X	4.92	67.39	16.60	0.00	150.0	±9.6%
		Υ	4.80	67.05	16.28		150.0	
		Z	4.91	67.18	16.39		150.0	
10219- CAC	IEEE 802.11n (HT Mixed, 7.2 Mbps, BPSK)	Х	4.64	67.11	16.47	0.00	150.0	± 9.6 %
		Υ	4.53	66.75	16.12		150.0	
		Z	4.64	66.90	16.26		150.0	
10220- CAC	IEEE 802.11n (HT Mixed, 43.3 Mbps, 16-QAM)	×	4.88	67.37	16.59	0.00	150.0	± 9.6 %
		Υ	4.76	67.01	16.26		150.0	
		Z	4.88	67.17	16.38		150.0	
10221- CAC	IEEE 802.11n (HT Mixed, 72.2 Mbps, 64-QAM)	Х	4.92	67.32	16.59	0.00	150.0	± 9.6 %
		Υ	4.80	66.98	16.27		150.0	
		Z	4.92	67.11	16.38		150.0	
10222- CAC	IEEE 802.11n (HT Mixed, 15 Mbps, BPSK)	X	5,23	67.59	16.70	0.00	150.0	±9.6 %
		Y	5.12	67.23	16.39	 	150.0	1
							100.0	1

10000	IEEE 000 44- (UTAK LOO LM	1	·	· •				
10223- CAC	IEEE 802.11n (HT Mixed, 90 Mbps, 16-QAM)	Х	5.61	67.92	16.89	0.00	150.0	± 9.6 %
		Υ	5.46	67.48	16.54		150.0	
40004		Z	5.61	67.78	16.72		150.0	
10224- CAC	IEEE 802.11n (HT Mixed, 150 Mbps, 64-QAM)	X	5.28	67.68	16.67	0.00	150.0	±9.6 %
		Υ	5.17	67.32	16.37		150.0	
4000=		Z	5.27	67.52	16.48		150.0	
10225- CAB	UMTS-FDD (HSPA+)	X	2.96	66.82	16.01	0.00	150.0	±9.6%
		Υ	2.82	66.09	15.31		150.0	
40000		Z	2.93	66.33	15.63		150.0	
10226- CAA	LTE-TDD (SC-FDMA, 1 RB, 1.4 MHz, 16-QAM)	Х	43.59	111.94	32.75	6.02	65.0	± 9.6 %
****		Υ	38.77	109.92	31.88		65.0	
4000=		Z	29.30	103.58	30.20	·	65.0	
10227- CAA	LTE-TDD (SC-FDMA, 1 RB, 1.4 MHz, 64-QAM)	Х	32.72	105.33	30.40	6.02	65.0	±9.6%
		Υ	30.31	104.10	29.73		65.0	
10000		Ζ	23.58	98.50	28.23		65.0	
10228- CAA	LTE-TDD (SC-FDMA, 1 RB, 1.4 MHz, QPSK)	Х	45.04	118.57	36.38	6.02	65.0	± 9.6 %
		Υ	33.63	112.96	34.54		65.0	
4000		Ζ	30.07	109.15	33.47		65.0	
10229- CAB	LTE-TDD (SC-FDMA, 1 RB, 3 MHz, 16-QAM)	Х	40.99	110.67	32.33	6.02	65.0	± 9.6 %
		Υ	35.91	108.38	31.38		65.0	
		Z	28.02	102.65	29.86		65.0	
10230- CAB	LTE-TDD (SC-FDMA, 1 RB, 3 MHz, 64-QAM)	Х	31.17	104.37	30.06	6.02	65.0	± 9.6 %
		Υ	28.46	102.90	29.31		65.0	
		Ζ	22.72	97.78	27.95		65.0	
10231- CAB	LTE-TDD (SC-FDMA, 1 RB, 3 MHz, QPSK)	Х	42.43	117.25	35.96	6.02	65.0	± 9.6 %
		Y	31.37	111.47	34.05		65.0	
		Z	28.77	108.18	33.13		65.0	
10232- CAD	LTE-TDD (SC-FDMA, 1 RB, 5 MHz, 16-QAM)	Х	40.99	110.68	32.33	6.02	65.0	±9.6 %
		Υ	35.90	108.38	31.38		65.0	
		Z	28.01	102.65	29.86		65.0	
10233- CAD	LTE-TDD (SC-FDMA, 1 RB, 5 MHz, 64-QAM)	Х	31.21	104.41	30.07	6.02	65.0	± 9.6 %
		Y	28.46	102.91	29.32		65.0	
		Z	22.74	97.80	27.96		65.0	
10234- CAD	LTE-TDD (SC-FDMA, 1 RB, 5 MHz, QPSK)	Х	39.80	115.77	35.45	6.02	65.0	±9.6 %
		Υ	29.32	109.94	33.51		65.0	
		Ζ	27.42	107.07	32.71		65.0	
10235- CAD	LTE-TDD (SC-FDMA, 1 RB, 10 MHz, 16-QAM)	Х	41.16	110.77	32.35	6.02	65.0	±9.6%
		Υ	36.04	108.46	31.40		65.0	
		Ζ	28.08	102.71	29.87		65.0	
10236- CAD	LTE-TDD (SC-FDMA, 1 RB, 10 MHz, 64-QAM)	Х	31.50	104.54	30.10	6.02	65.0	± 9.6 %
		Υ	28.73	103.05	29.35		65.0	
		Ζ	22.90	97.90	27.98		65.0	
10237- CAD	LTE-TDD (SC-FDMA, 1 RB, 10 MHz, QPSK)	Х	42.99	117.54	36.03	6.02	65.0	±9.6 %
deleter		Υ	31.67	111.68	34.11		65.0	
·		Z	29.03	108.38	33.18		65.0	
10238- CAD	LTE-TDD (SC-FDMA, 1 RB, 15 MHz, 16-QAM)	Х	41.04	110.71	32.33	6.02	65.0	± 9.6 %
		Υ	35.91	108.40	31.38		65.0	
		Z	28.02	102.67	29.86		65.0	

10239-	LTE-TDD (SC-FDMA, 1 RB, 15 MHz,	Х	31.24	104.44	30.08	6.02	65.0	± 9.6 %
CAD	64-QAM)					0.02		1 3.0 /0
		Υ	28.46	102.92	29.32		65.0	
		Z	22.74	97.82	27.96		65.0	
10240- CAD	LTE-TDD (SC-FDMA, 1 RB, 15 MHz, QPSK)	Х	42.83	117.47	36.01	6.02	65.0	± 9.6 %
		Υ	31.56	111.62	34.09		65.0	
		Z	28.94	108.32	33.17		65.0	
10241- CAA	LTE-TDD (SC-FDMA, 50% RB, 1.4 MHz, 16-QAM)	Х	13.21	88.13	28.12	6.98	65.0	± 9.6 %
		Y	12.19	86.75	27.34		65.0	
		Z	12.93	86.92	27.56		65.0	
10242- CAA	LTE-TDD (SC-FDMA, 50% RB, 1.4 MHz, 64-QAM)	Х	11.82	85.64	27.08	6.98	65.0	± 9.6 %
		Υ	11.88	86.18	27.05		65.0	
		Ζ	11.71	84.70	26.62	_,,,,,,	65.0	
10243- CAA	LTE-TDD (SC-FDMA, 50% RB, 1.4 MHz, QPSK)	Х	9.69	83.18	27.04	6.98	65.0	± 9.6 %
		Υ	8.48	80.58	25.71		65.0	
		Z	9.71	82.55	26.66		65.0	
10244- CAB	LTE-TDD (SC-FDMA, 50% RB, 3 MHz, 16-QAM)	Х	10.16	81.71	21.73	3.98	65.0	±9.6 %
		Υ	9.31	80.28	20.70		65.0	
		Z	9.66	80.44	21.31		65.0	
10245- CAB	LTE-TDD (SC-FDMA, 50% RB, 3 MHz, 64-QAM)	X	9.99	81.19	21.49	3.98	65.0	± 9.6 %
		Y	9.12	79.71	20.44		65.0	
		Z	9.56	80.04	21.12		65.0	
10246- CAB	LTE-TDD (SC-FDMA, 50% RB, 3 MHz, QPSK)	Х	10.26	84.67	22.74	3.98	65.0	±9.6%
		Υ	9.22	82.91	21.64		65.0	
		Z	9.02	82.03	21.79		65.0	
10247- CAD	LTE-TDD (SC-FDMA, 50% RB, 5 MHz, 16-QAM)	Х	8.13	78.66	21.05	3.98	65.0	± 9.6 %
		Y	7.56	77,60	20.25		65.0	
		Z	7.81	77.51	20.59		65.0	
10248- CAD	LTE-TDD (SC-FDMA, 50% RB, 5 MHz, 64-QAM)	Х	8.10	78.15	20.84	3.98	65.0	± 9.6 %
		Y	7.50	77.03	20.01		65.0	
	***************************************	Z	7.84	77.14	20.44		65.0	Ĭ
10249- CAD	LTE-TDD (SC-FDMA, 50% RB, 5 MHz, QPSK)	Х	11.10	86,20	23.88	3.98	65.0	± 9.6 %
		Y	10.38	85.15	23.14		65.0	
w		Z	9.69	83.27	22.77		65.0	
10250- CAD	LTE-TDD (SC-FDMA, 50% RB, 10 MHz, 16-QAM)	X	8.90	80.26	22.85	3.98	65.0	± 9.6 %
		Υ	8.50	79.72	22.41		65.0	
		Z	8.55	78.98	22.26		65.0	
10251- CAD	LTE-TDD (SC-FDMA, 50% RB, 10 MHz, 64-QAM)	X	8.43	78.18	21.77	3.98	65.0	± 9.6 %
		Y	7.97	77.44	21.21	T	65.0	
		Z	8.21	77.20	21.30		65.0	
10252- CAD	LTE-TDD (SC-FDMA, 50% RB, 10 MHz, QPSK)	Х	10.55	84.69	23.95	3.98	65.0	± 9.6 %
		Y	10.10	84.18	23.52	1	65.0	
		Z	9.56	82.30	22.95		65.0	
10253- CAD	LTE-TDD (SC-FDMA, 50% RB, 15 MHz, 16-QAM)	Х	8.29	77.16	21.61	3.98	65.0	± 9.6 %
		Y	7.87	76.45	21.11	1	65.0	
		Z	8.15	76.38	21.20		65.0	
10254- CAD	LTE-TDD (SC-FDMA, 50% RB, 15 MHz, 64-QAM)	X	8.65	77.83	22.17	3.98	65.0	± 9.6 %
J, (D		Y	8.27	77.28	21.75	1	65.0	
		l ż	8.49	77.01	21.74		65.0	

10255-	LTE-TDD (SC-FDMA, 50% RB, 15 MHz,	Х	9.28	80.86	22.71	3.98	65.0	± 9.6 %
CAD	QPSK)	Y	8.89	00.40	00.05		05.0	
		Z	8.89 8.80	80.40 79.34	22.35		65.0	
10256-	LTE-TDD (SC-FDMA, 100% RB, 1.4	X	9.13	79.62	21.99 20.18	3.98	65.0 65,0	± 9.6 %
CAA	MHz, 16-QAM)					3.90		± 9.0 %
		Y	7.96	77.38	18.74		65.0	
10057	LTE TOP (OO FDAM 4000) DE 44	Z	8.84	78.74	19.97		65.0	
10257- CAA	LTE-TDD (SC-FDMA, 100% RB, 1.4 MHz, 64-QAM)	X	8.90	78.86	19.81	3.98	65.0	± 9.6 %
		Y	7.73	76.58	18.34		65.0	
10258-	LTE-TDD (SC-FDMA, 100% RB, 1.4	Z	8.71	78.17	19.67		65.0	
CAA	MHz, QPSK)	X	8.90	81.94	21.19	3.98	65.0	± 9.6 %
*****		Y	7.60	79.37	19.69		65.0	
10259-	LTE-TDD (SC-FDMA, 100% RB, 3 MHz,	Z	8.10	80.01	20.54	2.22	65.0	
CAB	16-QAM)	X	8.43	79.20	21.67	3.98	65.0	± 9.6 %
		Y	7.92	78.34	21.01		65.0	
10260	LITE TOD (OC FDM4, 4000) DD CATH	Z	8.11	78.01	21.17		65.0	
10260- CAB	LTE-TDD (SC-FDMA, 100% RB, 3 MHz, 64-QAM)	Х	8.43	78.91	21.57	3.98	65.0	± 9.6 %
		Υ	7.92	78.05	20.91		65.0	
40004	1.75 750 (00 50)	Z	8.14	77.80	21.11		65.0	
10261- CAB	LTE-TDD (SC-FDMA, 100% RB, 3 MHz, QPSK)	Х	10.44	84.93	23.72	3.98	65.0	± 9.6 %
		Υ	9.81	84.03	23.07		65.0	
40000	LECTED (OC FELL)	Z	9.35	82.40	22.71		65.0	
10262- CAD	LTE-TDD (SC-FDMA, 100% RB, 5 MHz, 16-QAM)	Х	8.89	80.23	22.82	3.98	65.0	± 9.6 %
		Υ	8.49	79.67	22.37		65.0	
		Z	8.55	78.95	22.23		65.0	
10263- CAD	LTE-TDD (SC-FDMA, 100% RB, 5 MHz, 64-QAM)	X	8.43	78.18	21.77	3.98	65.0	± 9.6 %
-		Y	7.96	77.43	21.21		65,0	
		Ζ	8.21	77.20	21.30		65.0	
10264- CAD	LTE-TDD (SC-FDMA, 100% RB, 5 MHz, QPSK)	X	10.49	84.56	23.88	3.98	65.0	± 9.6 %
		Υ	10.02	84.01	23.44		65.0	
		Ζ	9.51	82.19	22.89		65.0	
10265- CAD	LTE-TDD (SC-FDMA, 100% RB, 10 MHz, 16-QAM)	X	8.52	77.77	21.82	3.98	65.0	± 9.6 %
		Υ	8.07	77.03	21.32		65.0	
		Z	8.36	76.93	21.38		65.0	
10266- CAD	LTE-TDD (SC-FDMA, 100% RB, 10 MHz, 64-QAM)	Х	8.87	78.41	22.40	3.98	65.0	± 9.6 %
		Υ	8.48	77.88	22.01		65.0	
4000=		Z	8.68	77.54	21.94		65.0	
10267- CAD	LTE-TDD (SC-FDMA, 100% RB, 10 MHz, QPSK)	X	9.58	81.18	22.60	3.98	65.0	± 9.6 %
		Y	9.19	80.75	22.26		65.0	
40000	LITE TOD (OR TOWN)	Z	9.04	79.59	21.85		65.0	
10268- CAD	LTE-TDD (SC-FDMA, 100% RB, 15 MHz, 16-QAM)	Х	8.91	77.09	21.88	3.98	65.0	± 9.6 %
		Υ	8.54	76.56	21.51		65.0	
40000		Z	8.80	76.43	21.50		65.0	
10269- CAD	LTE-TDD (SC-FDMA, 100% RB, 15 MHz, 64-QAM)	Х	8.82	76.67	21.78	3.98	65.0	± 9.6 %
		Υ	8.46	76.15	21.41		65.0	
		Z	8.73	76.06	21.42		65.0	
10270- CAD	LTE-TDD (SC-FDMA, 100% RB, 15 MHz, QPSK)	Х	8.97	78.33	21.62	3.98	65.0	± 9.6 %
		Υ	8.64	77.97	21.34		65.0	
		Z	8.71	77.32	21.10		65.0	

10274- CAB	UMTS-FDD (HSUPA, Subtest 5, 3GPP Rel8.10)	Х	2.72	67.23	15.95	0.00	150.0	± 9.6 %
		Υ	2.57	66.31	15.13		150.0	
		Z	2.65	66.56	15.46		150.0	
10275- CAB	UMTS-FDD (HSUPA, Subtest 5, 3GPP Rel8.4)	Х	1.89	70.77	17.26	0.00	150.0	± 9.6 %
•		Υ	1.58	67.67	15.25		150.0	
		Z	1.72	68.75	16.01		150.0	
10277- CAA	PHS (QPSK)	X	6.00	70.47	14.76	9.03	50.0	± 9.6 %
		Y	5.21	68.57	13.21		50.0	
		Z	6.28	70.88	15.27		50.0	
10278- CAA	PHS (QPSK, BW 884MHz, Rolloff 0.5)	Х	9.55	80.33	21.17	9.03	50.0	± 9.6 %
		Υ	8.72	78.79	19.97		50.0	
		Z	9.29	79.51	21.06		50.0	
10279- CAA	PHS (QPSK, BW 884MHz, Rolloff 0.38)	X	9.72	80.54	21.26	9.03	50.0	± 9.6 %
		Υ	8.86	78.97	20.05		50.0	
		Z	9.46	79.72	21.15		50.0	
10290- AAB	CDMA2000, RC1, SO55, Full Rate	Х	2.18	74.40	17.31	0.00	150.0	± 9.6 %
		Υ	1.44	68.27	13.81		150.0	
		Ζ	1.72	70.30	15.40		150.0	
10291- AAB	CDMA2000, RC3, SO55, Full Rate	Х	1.24	71.68	16.15	0,00	150.0	± 9.6 %
		Y	0.80	65.30	12.12		150.0	
		Z	0.97	67,39	13.90		150.0	
10292- AAB	CDMA2000, RC3, SO32, Full Rate	Х	2.10	80.68	20.23	0.00	150.0	± 9.6 %
		Υ	0.98	68.86	14,25		150.0	
		Z	1.23	71.77	16.34		150.0	
10293- AAB	CDMA2000, RC3, SO3, Full Rate	Х	4.35	92.52	24.81	0.00	150.0	± 9.6 %
		Υ	1.43	74.29	17.12		150.0	
		Z	1.75	77.17	19.08		150.0	
10295- AAB	CDMA2000, RC1, SO3, 1/8th Rate 25 fr.	Х	11.19	84.61	24.64	9.03	50.0	± 9.6 %
		Y	11.12	84.62	24.20		50.0	
		Z	10.33	82.52	23.91		50.0	
10297- AAC	LTE-FDD (SC-FDMA, 50% RB, 20 MHz, QPSK)	Х	3.13	71.75	17.66	0.00	150.0	± 9.6 %
		Y	2.77	69.64	16.38		150.0	
		Z	2.96	70.46	16.84		150.0	
10298- AAC	LTE-FDD (SC-FDMA, 50% RB, 3 MHz, QPSK)	Х	2.07	71.56	16.68	0.00	150.0	± 9.6 %
		Υ	1.59	67.63	14.15		150.0	
		Z	1.84	69.13	15.41		150.0	
10299- AAC	LTE-FDD (SC-FDMA, 50% RB, 3 MHz, 16-QAM)	X	4.44	77.05	18.50	0.00	150.0	±9.6%
		Y	3.17	71.89	15.69		150.0	
		Z	3.89	74.52	17.46		150.0	
10300- AAC	LTE-FDD (SC-FDMA, 50% RB, 3 MHz, 64-QAM)	Х	2.98	70.18	14.87	0.00	150.0	± 9.6 %
		Υ	2.33	66.80	12.64		150.0	
		Z	2.88	69,22	14.45		150.0	
10301- AAA	IEEE 802.16e WIMAX (29:18, 5ms, 10MHz, QPSK, PUSC)	Х	5.88	68.71	19.12	4.17	80.0	± 9.6 %
		Υ	5.67	68.35	18.79		80.0	
		Z	5.96	68.70	19.05		80.0	
10302- AAA	IEEE 802.16e WiMAX (29:18, 5ms, 10MHz, QPSK, PUSC, 3 CTRL symbols)	Х	6.49	69.93	20.23	4.96	80.0	± 9.6 %
-		Y	6.06	68.48	19.24		80.0	
		Z	6.58	69.96	20.17		80.0	

10303-	IEEE 802.16e WIMAX (31:15, 5ms,	Х	6.38	70.18	20.37	4.96	80.0	±9.6 %
AAA	10MHz, 64QAM, PUSC)	1,1	F 00	00 50	100=			
		Y	5.90	68.52	19.27		80.0	E
10304-	IEEE 802.16e WIMAX (29:18, 5ms,	Z X	6.49 5.94	70.27 69.20	20.35 19.41	4.17	80.0 80.0	±9.6%
AAA	10MHz, 64QAM, PUSC)	-,	F F F	07.04	45.45			
		Y	5.55	67.84	18.48		80.0	
10305-	IEEE 802.16e WIMAX (31:15, 10ms,	X	6.02 8.63	69.19 79.84	19.33 25.16	0.00	80.0	1000
AAA	10MHz, 64QAM, PUSC, 15 symbols)					6.02	50.0	± 9.6 %
*****		Y Z	8.50 9.07	80.74	25.49		50.0	1
10306- AAA	IEEE 802.16e WiMAX (29:18, 10ms, 10MHz, 64QAM, PUSC, 18 symbols)	X	7.19	80.51 74.26	25.38 22.98	6.02	50.0 50.0	± 9.6 %
		Y	6.24	70.98	21.03		50.0	
		Ζ	7.44	74.65	23.11		50.0	
10307- AAA	IEEE 802.16e WiMAX (29:18, 10ms, 10MHz, QPSK, PUSC, 18 symbols)	Х	7.43	75.32	23.26	6.02	50.0	± 9.6 %
		Υ	7.08	75.34	23.24		50.0	
		Z	7.71	75.76	23.39		50.0	
10308- AAA	IEEE 802.16e WiMAX (29:18, 10ms, 10MHz, 16QAM, PUSC)	Х	7.56	75.95	23.55	6.02	50.0	± 9.6 %
		Υ	7,22	76.07	23.58		50.0	
40000		Z	7.85	76.40	23.68		50.0	
10309- AAA	IEEE 802.16e WiMAX (29:18, 10ms, 10MHz, 16QAM, AMC 2x3, 18 symbols)	X	7.34	74.67	23.20	6.02	50.0	± 9.6 %
		Y	6.34	71.28	21.21		50.0	
10310- AAA	IEEE 802.16e WiMAX (29:18, 10ms, 10MHz, QPSK, AMC 2x3, 18 symbols)	Z X	7.59 7.26	75.05 74.63	23.31 23.05	6.02	50.0 50.0	± 9.6 %
AAA	TOWN 12, QF 3N, AIVIC 2X3, TO SYMBOIS)	Y	6.24	71.19	21.04		50.0	
		ż	7.51	75.03	23.17		50.0	
10311- AAC	LTE-FDD (SC-FDMA, 100% RB, 15 MHz, QPSK)	X	3.50	70.87	17.20	0.00	150.0	±9.6%
****		TY	3.12	68.92	16.05		150.0	
		Z	3.32	69.72	16.47		150.0	
10313- AAA	IDEN 1:3	Х	8.27	79.76	19.38	6.99	70.0	± 9.6 %
		Υ	7.09	77.48	18.12		70.0	
		Z	7.27	77.42	18.52		70.0	
10314- AAA	IDEN 1:6	Х	10.52	85.41	23.73	10.00	30.0	±9.6%
·M		Υ	9.80	84.47	23.05		30.0	
40045		Z	8.56	81.26	22,24		30.0	
10315- AAB	IEEE 802.11b WiFi 2.4 GHz (DSSS, 1 Mbps, 96pc duty cycle)	Х	1.21	66.04	16.76	0.17	150.0	± 9.6 %
		Y	1.11	64.36	15.28		150.0	
10316- AAB	IEEE 802.11g WiFi 2.4 GHz (ERP- OFDM, 6 Mbps, 96pc duty cycle)	X	1.16 4.78	64.99 67.20	15.81 16.69	0.17	150.0 150.0	± 9.6 %
, n 114	O Divi, O Mibps, Sope daily Cycle)	T 🗸	4.67	66.87	16.36		150.0	
		ż	4.78	67.00	16.48		150.0	
10317- AAC	IEEE 802.11a WiFi 5 GHz (OFDM, 6 Mbps, 96pc duty cycle)	X	4.78	67.20	16.69	0.17	150.0	± 9.6 %
		Υ	4.67	66.87	16.36		150.0	
		Z	4.78	67.00	16.48		150.0	
10400- AAD	IEEE 802.11ac WiFi (20MHz, 64-QAM, 99pc duty cycle)	Х	4.88	67.44	16.59	0.00	150.0	± 9.6 %
		Υ	4.75	67.07	16.25		150.0	
10		Ζ	4.88	67.23	16.38		150.0	
10401- AAD	IEEE 802.11ac WiFi (40MHz, 64-QAM, 99pc duty cycle)	Х	5.52	67.51	16.67	0.00	150.0	± 9.6 %
		Υ	5.43	67.26	16.42		150.0	
		Z	5.50	67.29	16.46	ļ	150.0	1

10402-	IEEE 802.11ac WiFi (80MHz, 64-QAM,	Х	5.81	67.99	16.74	0.00	150.0	± 9.6 %
AAD	99pc duty cycle)							
		Υ	5.71	67.67	16.46		150.0	
		Z	5.80	67.83	16.56		150.0	
10403- AAB	CDMA2000 (1xEV-DO, Rev. 0)	Х	2.18	74.40	17.31	0.00	115.0	± 9.6 %
		Υ	1.44	68.27	13.81		115.0	
		Ζ	1.72	70.30	15.40		115.0	
10404- AAB	CDMA2000 (1xEV-DO, Rev. A)	Х	2.18	74.40	17.31	0.00	115.0	± 9.6 %
····		Υ	1.44	68.27	13.81		115.0	
		Z	1.72	70.30	15.40		115.0	
10406- AAB	CDMA2000, RC3, SO32, SCH0, Full Rate	X	100.00	125.34	32.57	0.00	100.0	± 9.6 %
		Υ	100.00	122.30	30.90		100.0	
		Z	100.00	123.59	31.86		100.0	
10410- AAD	LTE-TDD (SC-FDMA, 1 RB, 10 MHz, QPSK, UL Subframe=2,3,4,7,8,9, Subframe Conf=4)	X	100.00	121.08	31.14	3.23	80.0	± 9.6 %
		Υ	100.00	119.39	30.03		80.0	
		Z	100.00	119.84	30.69		80.0	
10415- AAA	IEEE 802.11b WiFi 2.4 GHz (DSSS, 1 Mbps, 99pc duty cycle)	Х	1.04	64.21	15.75	0.00	150.0	± 9.6 %
		Υ	0.96	62.81	14.37		150.0	
		Z	1.00	63.31	14.86		150.0	
10416- AAA	IEEE 802.11g WiFi 2.4 GHz (ERP- OFDM, 6 Mbps, 99pc duty cycle)	X	4.68	67.03	16.52	0.00	150.0	± 9.6 %
		Υ	4.57	66.70	16.19		150.0	
		Z	4.67	66.81	16.30		150.0	
10417- AAB	IEEE 802.11a/h WiFi 5 GHz (OFDM, 6 Mbps, 99pc duty cycle)	Х	4.68	67.03	16.52	0.00	150.0	± 9.6 %
		Y	4.57	66.70	16.19		150.0	
		Z	4.67	66.81	16.30		150.0	
10418- AAA	IEEE 802.11g WiFi 2.4 GHz (DSSS- OFDM, 6 Mbps, 99pc duty cycle, Long preambule)	X	4.66	67.18	16.53	0.00	150.0	± 9.6 %
		Υ	4.55	66.84	16.19		150.0	
		Z	4.65	66.94	16.30		150.0	
10419- AAA	IEEE 802.11g WiFi 2.4 GHz (DSSS- OFDM, 6 Mbps, 99pc duty cycle, Short preambule)	X	4.69	67.13	16.53	0.00	150.0	± 9.6 %
		Υ	4.58	66.80	16.20		150.0	
		Z	4.68	66.91	16.31		150.0	
10422- AAB	IEEE 802.11n (HT Greenfield, 7.2 Mbps, BPSK)	Х	4.81	67.13	16.54	0.00	150.0	± 9.6 %
		Υ	4.70	66.81	16.22		150.0	
		Z	4.80	66.92	16.33		150.0	
10423- AAB	IEEE 802.11n (HT Greenfield, 43.3 Mbps, 16-QAM)	X	5.01	67.51	16.68	0.00	150.0	± 9.6 %
		Υ	4.89	67.16	16.35		150.0	
		Z	5.01	67.31	16.47		150.0	
10424- AAB	IEEE 802.11n (HT Greenfield, 72.2 Mbps, 64-QAM)	Х	4.92	67.45	16.65	0.00	150.0	±9.6 %
		Υ	4.80	67.10	16.32	<u> </u>	150.0	
		Z	4.92	67.24	16.43		150.0	
10425- AAB	IEEE 802.11n (HT Greenfield, 15 Mbps, BPSK)	X	5.50	67.77	16.79	0.00	150.0	± 9.6 %
		Y	5.41	67.50	16.53		150.0	
		Z	5.49	67.58	16.59		150.0	
10426- AAB	IEEE 802.11n (HT Greenfield, 90 Mbps, 16-QAM)	X	5.51	67.80	16.80	0.00	150.0	± 9.6 %
		Y	5,41	67.51	16.53		150.0	
	1	Z	5.50	67.62	16.60		150.0	1

10427- AAB	IEEE 802.11n (HT Greenfield, 150 Mbps, 64-QAM)	X	5.53	67.79	16.79	0.00	150.0	± 9.6 %
		Y	5.42	67.48	16.51		450.0	
		Z	5.52	67.63			150.0	
10430-	LTE-FDD (OFDMA, 5 MHz, E-TM 3.1)	X	4.38	70.70	16.61	0.00	150.0	
AAB	2.2.1 33 (0.1 500, 1, 5 100, 12, 2-110, 5.1)				18.40	0.00	150.0	± 9.6 %
	***	Y	4.25	70.46	18.05		150.0	
40404		Z	4.31	70.02	17.98		150.0	
10431- AAB	LTE-FDD (OFDMA, 10 MHz, E-TM 3.1)	Х	4.42	67.67	16.62	0.00	150.0	± 9.6 %
		Υ	4.27	67.23	16.20		150.0	
40400		Z	4.41	67.37	16.37		150.0	
10432- AAB	LTE-FDD (OFDMA, 15 MHz, E-TM 3.1)	Х	4.70	67.52	16.63	0.00	150.0	± 9.6 %
		Υ	4.57	67.13	16.26		150.0	
40400		Z	4.70	67.28	16.40		150.0	
10433- AAB	LTE-FDD (OFDMA, 20 MHz, E-TM 3.1)	X	4.94	67.50	16.67	0.00	150.0	± 9.6 %
		Υ	4.82	67.14	16.34		150.0	
40.45		Z	4.94	67.29	16.46		150.0	
10434- _AAA	W-CDMA (BS Test Model 1, 64 DPCH)	Х	4.49	71.52	18.43	0.00	150.0	± 9.6 %
		Υ	4.34	71.22	18.01		150.0	
		Ζ	4.39	70.68	17.96		150.0	
10435- AAC	LTE-TDD (SC-FDMA, 1 RB, 20 MHz, QPSK, UL Subframe=2,3,4,7,8,9)	Х	100.00	120.92	31.06	3.23	80.0	± 9.6 %
		Υ	100.00	119.22	29.95	, , , , , , , , , , , , , , , , , , ,	80.0	
		Z	100.00	119.70	30.62		80.0	
10447- AAB	LTE-FDD (OFDMA, 5 MHz, E-TM 3.1, Clipping 44%)	Х	3.75	67.86	16.21	0.00	150.0	±9.6 %
		Υ	3.56	67.20	15.57		150.0	
		Z	3.73	67.41	15.90		150.0	
10448- AAB	LTE-FDD (OFDMA, 10 MHz, E-TM 3.1, Clippin 44%)	Х	4.24	67.45	16.49	0.00	150.0	± 9.6 %
		Υ	4.10	67.00	16.05		150.0	
		Z	4.22	67.14	16.23		150.0	
10449- AAB	LTE-FDD (OFDMA, 15 MHz, E-TM 3.1, Cliping 44%)	Х	4.49	67.35	16.53	0.00	150.0	± 9.6 %
		Υ	4.37	66.95	16.16	·····	150.0	
		Z	4,48	67.09	16.30		150.0	
10450- AAB	LTE-FDD (OFDMA, 20 MHz, E-TM 3.1, Clipping 44%)	X	4.67	67.26	16.53	0.00	150.0	± 9.6 %
		Υ	4.56	66.89	16.18		150.0	
		Z	4.66	67.04	16.31		150.0	
10451- AAA	W-CDMA (BS Test Model 1, 64 DPCH, Clipping 44%)	Х	3.69	68.21	15.98	0.00	150.0	± 9.6 %
		Υ	3.47	67.39	15.23		150.0	
		Z	3.66	67.69	15.67		150.0	
10456- AAB	IEEE 802.11ac WiFi (160MHz, 64-QAM, 99pc duty cycle)	Х	6.36	68.35	16.93	0.00	150.0	± 9.6 %
		Y	6.27	68.07	16.69		150.0	
		Z	6.35	68.21	16.77		150.0	
10457- AAA	UMTS-FDD (DC-HSDPA)	Х	3.86	65.66	16.26	0.00	150.0	± 9.6 %
		Υ	3.78	65.32	15.90		150.0	
		Z	3.84	65.45	16.04		150.0	
10458- AAA	CDMA2000 (1xEV-DO, Rev. B, 2 carriers)	Х	4.10	70.68	17.90	0.00	150.0	± 9.6 %
		Υ	3.95	70.36	17.40	******	150.0	
		Z	3.98	69.73	17.40		150.0	
10459- AAA	CDMA2000 (1xEV-DO, Rev. B, 3 carriers)	X	5.16	67.87	18.15	0.00	150.0	± 9.6 %
		٠,,						
		Υ	5.08	67.96	18.01		150.0	

10460- AAA	UMTS-FDD (WCDMA, AMR)	Χ	1.21	74.36	19.56	0.00	150.0	± 9.6 %
		Υ	0.84	67.73	15.53		150.0	
		Z	0.96	69.69	16.87		150.0	
10461- AAA	LTE-TDD (SC-FDMA, 1 RB, 1.4 MHz, QPSK, UL Subframe=2,3,4,7,8,9)	Х	100.00	124.72	32.88	3.29	80.0	± 9.6 %
		Υ	100.00	122.71	31.63		80.0	
		Z	100.00	122.27	31.89		80.0	
10462- AAA	LTE-TDD (SC-FDMA, 1 RB, 1.4 MHz, 16-QAM, UL Subframe=2,3,4,7,8,9)	X	100.00	110.81	26.22	3.23	80.0	± 9.6 %
		Υ	100.00	107.68	24.48		80.0	
		Ζ	100.00	109.58	25.81		80.0	
10463- AAA	LTE-TDD (SC-FDMA, 1 RB, 1.4 MHz, 64-QAM, UL Subframe=2,3,4,7,8,9)	Х	100.00	108.02	24.88	3.23	80.0	± 9.6 %
		Υ	17.57	87.04	18.79		80.0	
10101	1.55 500 (00 5011)	Z	57.71	101.03	23.21		80.0	
10464- AAA	LTE-TDD (SC-FDMA, 1 RB, 3 MHz, QPSK, UL Subframe=2,3,4,7,8,9)	X	100.00	122.99	31.92	3.23	80.0	± 9.6 %
		Y	100.00	120.66	30.52		80.0	
10405	LTC TDD (OC EDMA 4 DD C MIL 40	Z	100.00	120.59	30.96	2.00	80.0	+000
10465- AAA	LTE-TDD (SC-FDMA, 1 RB, 3 MHz, 16- QAM, UL Subframe=2,3,4,7,8,9)	X	100.00	110.36	26.00	3.23	80.0	± 9.6 %
		Y	69.93	103.37	23.39		80.0	
40400	LTE-TDD (SC-FDMA, 1 RB, 3 MHz, 64-	Z	100.00	109.17	25.60	2.22	80.0	1000
10466- AAA	QAM, UL Subframe=2,3,4,7,8,9)	X	100.00	107.59	24.67	3.23	80.0	±9.6%
	+	Y	10.32	81.39	17.12		80.0	
10467-	LTE-TDD (SC-FDMA, 1 RB, 5 MHz,	Z X	32.56 100.00	94.43 123.18	21.51 32.01	3.23	80.0	± 9.6 %
AAC	QPSK, UL Subframe=2,3,4,7,8,9)					3.23		± 9.6 %
		Y	100.00	120.88	30.62		80.0	
10468-	LTE TOD (CC EDMA 4 DD E MILE 4C	Z X	100.00	120.77	31.04	2.00	80.0	1000
10468- AAC	LTE-TDD (SC-FDMA, 1 RB, 5 MHz, 16- QAM, UL Subframe=2,3,4,7,8,9)	Ì	100.00	110.50	26.06	3.23	80.0	± 9.6 %
		Y	95.55	106.84	24.20		80.0	
40400	TET TOO (CO FOMM 4 DO FAME CA	Z	100.00	109.30	25.66	0.00	80.0	1000
10469- AAC	LTE-TDD (SC-FDMA, 1 RB, 5 MHz, 64- QAM, UL Subframe=2,3,4,7,8,9)	X	100.00	107.60	24.67	3.23	80.0	± 9.6 %
		Y	10.51	81.58	17.17		80.0	
40470	LITE TOD (OO FDIAN A DD AO MIL	Z	33.51	94.76	21.58		80.0	1000
10470- AAC	LTE-TDD (SC-FDMA, 1 RB, 10 MHz, QPSK, UL Subframe=2,3,4,7,8,9)	X	100.00	123.21	32,02	3.23	80.0	± 9.6 %
***************************************		Y	100.00	120.90	30.62		80.0	
10471- AAC	LTE-TDD (SC-FDMA, 1 RB, 10 MHz, 16-QAM, UL Subframe=2,3,4,7,8,9)	X	100.00	120.79 110.46	31.05 26.04	3.23	80.0	± 9.6 %
		Y	94.56	106.68	24.14		80.0	
		Z	100.00	109.26	25.63		80.0	
10472- AAC	LTE-TDD (SC-FDMA, 1 RB, 10 MHz, 64-QAM, UL Subframe=2,3,4,7,8,9)	X	100.00	107.56	24.64	3.23	80.0	± 9.6 %
		Y	10.43	81.48	17.13		80.0	
		Z	33.64	94.78	21.58		80.0	
10473- AAC	LTE-TDD (SC-FDMA, 1 RB, 15 MHz, QPSK, UL Subframe=2,3,4,7,8,9)	Х	100.00	123.19	32.00	3.23	80.0	± 9.6 %
		Υ	100.00	120.87	30.61		80.0	
·····		Z	100.00	120.77	31.03		80.0	
10474- AAC	LTE-TDD (SC-FDMA, 1 RB, 15 MHz, 16-QAM, UL Subframe=2,3,4,7,8,9)	Х	100.00	110.47	26.04	3.23	80.0	±9.6%
		Υ	92.06	106.40	24.08		80.0	
		Z	100.00	109.26	25.64		80.0	
10475- AAC	LTE-TDD (SC-FDMA, 1 RB, 15 MHz, 64-QAM, UL Subframe=2,3,4,7,8,9)	Х	100.00	107.57	24.65	3.23	80.0	± 9.6 %
		Y	10.30	81.37	17.09		80.0	
		Z	33.12	94.61	21.54		80.0	

10477- AAC	LTE-TDD (SC-FDMA, 1 RB, 20 MHz, 16-QAM, UL Subframe=2,3,4,7,8,9)	Х	100.00	110.32	25.97	3.23	80.0	± 9.6 %
		Υ	73.47	103.85	23.47		80.0	
		Z	100.00	109.13	25.57		80.0	
10478- AAC	LTE-TDD (SC-FDMA, 1 RB, 20 MHz, 64- QAM, UL Subframe=2,3,4,7,8,9)	X	100.00	107.52	24.63	3.23	80.0	± 9.6 %
		Υ	10.13	81.17	17.03		80.0	
		Z	32.56	94.40	21.47		80.0	
10479- AAA	LTE-TDD (SC-FDMA, 50% RB, 1.4 MHz, QPSK, UL Subframe=2,3,4,7,8,9)	X	23.24	102.02	28.60	3.23	80.0	± 9.6 %
		Υ	17.72	96.96	26.53		80.0	
40400		Z	12.62	91.31	25.32		80.0	
10480- AAA	LTE-TDD (SC-FDMA, 50% RB, 1.4 MHz, 16-QAM, UL Subframe=2,3,4,7,8,9)	X	23.79	96.38	25.31	3.23	80.0	± 9.6 %
		Υ	16.50	90.35	22.90		80.0	
40404	LTE TOD (OO EDAM) GOOK STORY	Z	13.56	87.65	22.71		80.0	
10481- AAA	LTE-TDD (SC-FDMA, 50% RB, 1.4 MHz, 64-QAM, UL Subframe=2,3,4,7,8,9)	X	19.64	92.74	23.93	3.23	80.0	± 9.6 %
***************************************	1986	Y	13.10	86.39	21.35		80.0	
10482-	LITE TOD (OO FDMA FOX DD CATT	Z	12.05	85.29	21.66		80.0	
10482- AAA	LTE-TDD (SC-FDMA, 50% RB, 3 MHz, QPSK, UL Subframe=2,3,4,7,8,9)	Х	8.49	84.69	22.05	2.23	80.0	± 9.6 %
		Υ	5.66	78.52	19.36		80.0	
10483-	LITE TOD (OC EDMA FOX DE CARE	Z	6.07	79.11	20.05		80.0	
AAA	LTE-TDD (SC-FDMA, 50% RB, 3 MHz, 16-QAM, UL Subframe=2,3,4,7,8,9)	Х	11.70	86.22	22.45	2.23	80.0	± 9.6 %
		Y	8.73	81.47	20.24		80.0	
10404	LTE TDD (OO EDIM FOR DD O MIL	Z	8.71	81.39	20.85		80.0	
10484- AAA	LTE-TDD (SC-FDMA, 50% RB, 3 MHz, 64-QAM, UL Subframe=2,3,4,7,8,9)	X	10.50	84.41	21.86	2.23	80.0	± 9.6 %
		Υ	7.92	79.90	19.71		80.0	
10100		Z	8.18	80.26	20.46		80.0	
10485- AAC	LTE-TDD (SC-FDMA, 50% RB, 5 MHz, QPSK, UL Subframe=2,3,4,7,8,9)	Х	8.12	84.44	22.68	2.23	80.0	±9.6%
		Υ	5.95	79.56	20.54		80.0	
		Z	6.24	79.61	20.83		80.0	
10486- AAC	LTE-TDD (SC-FDMA, 50% RB, 5 MHz, 16-QAM, UL Subframe=2,3,4,7,8,9)	Х	5.60	75.72	19.25	2.23	80.0	± 9.6 %
		Υ	4.71	73.16	17.81		80.0	
		Z	5.00	73.46	18.29		80.0	
10487- AAC	LTE-TDD (SC-FDMA, 50% RB, 5 MHz, 64-QAM, UL Subframe=2,3,4,7,8,9)	Х	5.48	75.06	18.99	2.23	80.0	± 9.6 %
		Υ	4.65	72.64	17.60		80.0	
		Ζ	4.96	73.01	18.11		80.0	
10488- AAC	LTE-TDD (SC-FDMA, 50% RB, 10 MHz, QPSK, UL Subframe=2,3,4,7,8,9)	Х	7.06	88.08	21.92	2.23	80.0	± 9.6 %
		Υ	5.70	77.55	20.40		80.0	
40400		Z	6.08	77.77	20.57		80.0	
10489- AAC	LTE-TDD (SC-FDMA, 50% RB, 10 MHz, 16-QAM, UL Subframe=2,3,4,7,8,9)	Х	5.31	73.88	19.45	2.23	80.0	± 9.6 %
		Υ	4.75	72.25	18.50		80.0	
40400	LITE TOD (OO ED) (OO ED)	Z	5.02	72,44	18.71		80.0	
10490- AAC	LTE-TDD (SC-FDMA, 50% RB, 10 MHz, 64-QAM, UL Subframe=2,3,4,7,8,9)	X	5.32	73.40	19.28	2.23	80.0	±9.6%
		Y	4.80	71.92	18.39		80.0	
40404	<u> </u>	Z	5.07	72.08	18.60		80.0	
10491- AAC	LTE-TDD (SC-FDMA, 50% RB, 15 MHz, QPSK, UL Subframe=2,3,4,7,8,9)	×	6.29	77.08	20.62	2.23	80.0	±9.6 %
		Υ	5.44	74.84	19.51		80.0	
		Z	5.78	75.12	19.66		80.0	
10492- AAC	LTE-TDD (SC-FDMA, 50% RB, 15 MHz, 16-QAM, UL Subframe=2,3,4,7,8,9)	X	5.38	72.26	19,03	2.23	80.0	± 9.6 %
		Υ	4.95	71.03	18.29		80.0	
		Z	5.22	71.29	18.47		80.0	

10493-	LTE-TDD (SC-FDMA, 50% RB, 15 MHz,	X	5.41	71.97	18.93	2.23	80.0	± 9.6 %
AAC	64-QAM, ÙL Subframe=2,3,4,7,8,9)	Y	4.00				00.0	
			4.99	70.82	18.22	***************************************	80.0	
40404	LTE TOD (OO COMA FOR OD OO MILE	Z	5.27	71.06	18.40	0.00	80.0	
10494- AAC	LTE-TDD (SC-FDMA, 50% RB, 20 MHz, QPSK, UL Subframe=2,3,4,7,8,9)	Х	7.26	79.46	21.31	2.23	80.0	± 9.6 %
		Υ	6.08	76.70	20.04		80.0	
		Z	6.47	77.03	20.19		80.0	
10495- AAC	LTE-TDD (SC-FDMA, 50% RB, 20 MHz, 16-QAM, UL Subframe=2,3,4,7,8,9)	Х	5.52	72.92	19.28	2.23	80.0	± 9.6 %
		Υ	5.04	71.57	18.51		80.0	
		Z	5.33	71.88	18.69		80.0	
10496- AAC	LTE-TDD (SC-FDMA, 50% RB, 20 MHz, 64-QAM, UL Subframe=2,3,4,7,8,9)	Х	5.51	72.36	19.10	2.23	80.0	± 9.6 %
		Υ	5.07	71.15	18.38		80.0	
		Z	5.35	71.43	18.55		80.0	
10497- AAA	LTE-TDD (SC-FDMA, 100% RB, 1.4 MHz, QPSK, UL Subframe=2,3,4,7,8,9)	X	6.84	81,16	20.14	2.23	80.0	± 9.6 %
		Υ	4.18	74.07	16.91		80.0	
		Ζ	4.97	76.21	18.38		80.0	
10498- AAA	LTE-TDD (SC-FDMA, 100% RB, 1.4 MHz, 16-QAM, UL Subframe=2,3,4,7,8,9)	Х	4.23	71.63	15.72	2.23	80.0	±9.6 %
		Y	2,88	66.72	12.99		80.0	
		Z	3.81	69.89	15.10		80.0	
10499- AAA	LTE-TDD (SC-FDMA, 100% RB, 1.4 MHz, 64-QAM, UL Subframe=2,3,4,7,8,9)	Х	4.07	70.79	15.25	2.23	80.0	± 9.6 %
		Υ	2.78	66.03	12.55		80.0	
		Ζ	3.73	69.33	14.75		80.0	
10500- AAA	LTE-TDD (SC-FDMA, 100% RB, 3 MHz, QPSK, UL Subframe=2,3,4,7,8,9)	Х	7.25	82.07	22.09	2.23	80.0	± 9.6 %
		Υ	5.64	78.16	20.30		80.0	
		Z	5.95	78.24	20.53	***************************************	80.0	
10501- AAA	LTE-TDD (SC-FDMA, 100% RB, 3 MHz, 16-QAM, UL Subframe=2,3,4,7,8,9)	X	5.43	74.78	19.24	2.23	80.0	± 9.6 %
		Υ	4.72	72.72	18.04		80.0	
		Z	4.99	72.91	18.39		80.0	
10502- AAA	LTE-TDD (SC-FDMA, 100% RB, 3 MHz, 64-QAM, UL Subframe=2,3,4,7,8,9)	Х	5.43	74.40	19.05	2.23	80.0	± 9.6 %
		Υ	4.75	72.45	17.89		80.0	
		Z	5.01	72.63	18.25		80.0	
10503- AAC	LTE-TDD (SC-FDMA, 100% RB, 5 MHz, QPSK, UL Subframe=2,3,4,7,8,9)	X	6.96	80.64	21.82	2.23	80.0	± 9.6 %
		Υ	5.62	77.31	20.29		80.0	
		Z	6.00	77.58	20.48		80.0	
10504- AAC	LTE-TDD (SC-FDMA, 100% RB, 5 MHz, 16-QAM, UL Subframe=2,3,4,7,8,9)	Х	5.28	73.79	19.40	2.23	80.0	± 9.6 %
		Υ	4.72	72.15	18.44		80.0	
		Z	5.00	72.37	18.67		80.0	
10505- AAC	LTE-TDD (SC-FDMA, 100% RB, 5 MHz, 64-QAM, UL Subframe=2,3,4,7,8,9)	X	5.30	73.31	19.23	2,23	80.0	± 9.6 %
		Υ	4.78	71.81	18.34		80.0	
		Z	5.05	72.00	18.55		80.0	
10506- AAC	LTE-TDD (SC-FDMA, 100% RB, 10 MHz, QPSK, UL Subframe=2,3,4,7,8,9)	Х	7.19	79,29	21.23	2.23	80.0	± 9.6 %
		Y	6.02	76.53	19.97		80.0	
		Z	6.42	76.89	20.13		80.0	
10507- AAC	LTE-TDD (SC-FDMA, 100% RB, 10 MHz, 16-QAM, UL Subframe=2,3,4,7,8,9)	X	5.49	72.85	19.25	2.23	80.0	± 9.6 %
		Υ	5.02	71.50	18.47		80.0	
		Z	5.31	71.82	18.66	1	80.0	

10508- AAC	LTE-TDD (SC-FDMA, 100% RB, 10 MHz, 64-QAM, UL Subframe=2,3,4,7,8,9)	Х	5.49	72.29	19.06	2.23	80.0	± 9.6 %
	Gusilaine-2,3,4,7,0,9)	Y	5.05	71.07	18.34		000	
		Z	5.33	71.07	18.34		80.0	
10509- AAC	LTE-TDD (SC-FDMA, 100% RB, 15 MHz, QPSK, UL Subframe=2,3,4,7,8,9)	X	6.71	76.12	20.06	2.23	80.0 80.0	± 9.6 %
	Winz, & ON, OE Gubiraline-2,5,4,7,6,9)	Y	5.94	74.25	19,13		80.0	
······································		Ż	6.28	74.57	19.27		80.0	
10510- AAC	LTE-TDD (SC-FDMA, 100% RB, 15 MHz, 16-QAM, UL Subframe=2,3,4,7,8,9)	X	5.84	71.95	18.94	2.23	80.0	±9.6 %
		TY	5.42	70.86	18.30		80.0	
		Z	5.71	71.20	18.47		80.0	
10511- AAC	LTE-TDD (SC-FDMA, 100% RB, 15 MHz, 64-QAM, UL Subframe=2,3,4,7,8,9)	Х	5.82	71.51	18.81	2.23	80.0	± 9.6 %
		Υ	5.44	70.51	18.21		80.0	
		Z	5.71	70.83	18.37		80.0	
10512- AAC	LTE-TDD (SC-FDMA, 100% RB, 20 MHz, QPSK, UL Subframe=2,3,4,7,8,9)	Х	7.61	78.80	20.90	2.23	80.0	± 9.6 %
		Υ	6.48	76.29	19.75		80.0	
40=:-		Ζ	6.88	76.71	19.92		80.0	
10513- AAC	LTE-TDD (SC-FDMA, 100% RB, 20 MHz, 16-QAM, UL Subframe=2,3,4,7,8,9)	Х	5.82	72.58	19.18	2.23	80.0	± 9.6 %
		Υ	5.36	71.33	18.47		80.0	
10514-	LTE-TDD (SC-FDMA, 100% RB, 20	Z X	5.67 5.73	71.74 71.89	18.66 18.96	2.23	80.0 80.0	± 9.6 %
AAC	MHz, 64-QAM, UL Subframe=2,3,4,7,8,9)							
		Y	5.32	70.77	18.31		80.0	
10515-	IEEE 802.11b WiFi 2.4 GHz (DSSS, 2	Z	5.61	71.15	18.49		80.0	
AAA	Mbps, 99pc duty cycle)	X	1.00	64.53	15.90	00.00	150.0	± 9.6 %
		$\frac{1}{z}$	0.92 0.96	62,98 63.54	14.41 14.94		150.0	
10516- AAA	IEEE 802.11b WiFi 2.4 GHz (DSSS, 5.5 Mbps, 99pc duty cycle)	X	1.68	91.06	26.34	0.00	150.0 150.0	± 9.6 %
		Υ	0.55	69.99	16.34		150.0	
·		Ż	0.73	74.56	19.01		150.0	
10517- AAA	IEEE 802.11b WiFi 2.4 GHz (DSSS, 11 Mbps, 99pc duty cycle)	Х	0.92	68.12	17.45	0.00	150.0	± 9.6 %
		Y	0.77	64.83	14.89		150.0	
		Z	0.84	65.95	15.79		150.0	
10518- AAB	IEEE 802.11a/h WiFi 5 GHz (OFDM, 9 Mbps, 99pc duty cycle)	Х	4.67	67.12	16.50	0.00	150.0	±9.6 %
		Υ	4.56	66.77	16.17		150.0	
40540	IFFT 000 44-7- MUEL F OVE 10-10-11	Z	4.66	66.89	16.28		150.0	
10519- AAB	IEEE 802.11a/h WiFi 5 GHz (OFDM, 12 Mbps, 99pc duty cycle)	X	4.89	67.40	16.64	0.00	150.0	± 9.6 %
		Y	4.77	67.04	16.30	<u> </u>	150.0	
10520	JEEE 902 110/b WIELE OUT (OFDM 12	Z	4.89	67.19	16.43		150.0	1000
10520- AAB	IEEE 802.11a/h WiFi 5 GHz (OFDM, 18 Mbps, 99pc duty cycle)	X	4.74	67.39	16.57	0.00	150.0	± 9.6 %
-		Y	4.61 4.74	67.01	16.22		150.0	
10521- AAB	IEEE 802.11a/h WiFi 5 GHz (OFDM, 24 Mbps, 99pc duty cycle)	X	4.74	67.17 67.41	16.35 16.56	0.00	150.0 150.0	± 9.6 %
		Y	4.55	67.00	16.20		150.0	
		Z	4.67	67.18	16.34		150.0	
10522- AAB	IEEE 802.11a/h WiFi 5 GHz (OFDM, 36 Mbps, 99pc duty cycle)	X	4.72	67.39	16.60	0.00	150.0	± 9.6 %
		Y	4.60	67.04	16.27		150.0	
		Z	4.71	67.14	16.36		150.0	

10524- AAB	Mbps, 99pc duty cycle)	Y	4.47	ļ	1			
			441	66.91	16.11		150.0	
	1	Ż	4.58	67.04	16.22		150.0	
AAD	IEEE 802.11a/h WiFi 5 GHz (OFDM, 54 Mbps, 99pc duty cycle)	X	4.67	67.35	16.59	0.00	150.0	± 9.6 %
		Υ	4.55	66.98	16.24		150.0	
ļ		Z	4.67	67.11	16.36		150.0	
10525- AAB	IEEE 802.11ac WiFi (20MHz, MCS0, 99pc duty cycle)	X	4.63	66.37	16.17	0.00	150.0	± 9.6 %
		Y	4.52	66.01	15.83		150.0	
		Z	4.62	66.13	15.94		150.0	
10526- AAB	IEEE 802.11ac WiFi (20MHz, MCS1, 99pc duty cycle)	X	4.83	66.78	16.32	0.00	150.0	±9.6 %
		Y	4.70	66.40	15.97		150.0	
/2525		Z	4.82	66.54	16.09	***************************************	150.0	
10527- AAB	IEEE 802.11ac WiFi (20MHz, MCS2, 99pc duty cycle)	X	4.75	66.76	16.27	0.00	150.0	± 9.6 %
		Y	4.62	66.36	15.92		150.0	
40500	IFFF 000 44 - MET (COLUMN MOCO)	Z	4.74	66.51	16.04		150.0	
10528- AAB	IEEE 802.11ac WiFi (20MHz, MCS3, 99pc duty cycle)	X	4.77	66.78	16.31	0.00	150.0	± 9.6 %
		Y	4.64	66.38	15.95		150.0	
40500	JEEE 000 44 MIEI (COMUL. MCC)	Z	4.76	66.54	16.08	0.00	150.0	1000
10529- AAB	IEEE 802.11ac WiFi (20MHz, MCS4, 99pc duty cycle)	X	4.77	66.78	16.31	0.00	150.0	± 9.6 %
		Y	4.64	66.38	15.95		150.0	
10531- AAB	IEEE 802.11ac WiFi (20MHz, MCS6, 99pc duty cycle)	X	4.76 4.78	66.54 66.93	16.08 16.34	0.00	150.0 150.0	± 9.6 %
70,0	oopo daty cyclo)	Y	4.64	66.50	15.97		150.0	
		Ż	4.77	66.69	16.10		150.0	
10532- AAB	IEEE 802.11ac WiFi (20MHz, MCS7, 99pc duty cycle)	X	4.63	66.80	16.29	0.00	150.0	± 9.6 %
***************************************		Y	4.49	66.35	15.90		150.0	ļ
	· · · · · · · · · · · · · · · · · · ·	Z	4.62	66.56	16.05		150.0	
10533- AAB	IEEE 802.11ac WiFi (20MHz, MCS8, 99pc duty cycle)	Х	4.78	66.80	16.29	0.00	150.0	± 9.6 %
		Y	4.65	66.41	15.94		150.0	
		Z	4.77	66.55	16.05		150.0	
10534- AAB	IEEE 802.11ac WiFi (40MHz, MCS0, 99pc duty cycle)	X	5.28	66.88	16.33	0.00	150.0	± 9.6 %
		Υ	5.17	66.53	16.03		150.0	
		Z	5.27	66.70	16.13		150.0	
10535- AAB	IEEE 802.11ac WiFi (40MHz, MCS1, 99pc duty cycle)	Х	5.35	67.03	16.39	0.00	150.0	± 9.6 %
		Υ	5.24	66.69	16.10		150.0	
		Z	5.34	66.84	16.18		150.0	
10536- AAB	IEEE 802.11ac WiFi (40MHz, MCS2, 99pc duty cycle)	X	5.22	67.03	16.37	0.00	150.0	± 9.6 %
		Υ	5.10	66.65	16.06		150.0	
		Z	5.21	66.83	16.16		150.0	
10537- AAB	IEEE 802.11ac WiFi (40MHz, MCS3, 99pc duty cycle)	X	5.29	67.00	16.36	0.00	150.0	± 9.6 %
		Y	5.17	66.63	16.05		150.0	
10538-	IEEE 802.11ac WiFi (40MHz, MCS4,	Z X	5.27 5.40	66.80 67.06	16.15 16.43	0.00	150.0 150.0	± 9.6 %
AAB	99pc duty cycle)	Y	E 07	66.60	46.40		1500	-
	-		5.27	66.69	16.12		150.0	
10540-	IEEE 802 11ac WiEi (40MU-, MCCC	Z	5.39	66.88	16.23	0.00	150.0	+060/
111:7411-	IEEE 802.11ac WiFi (40MHz, MCS6,	^	5.30	67.01	16.42	0.00	150.0	± 9.6 %
AAB	99pc duty cycle)	Y	5.19	66.66	16.12		150.0	

10541- AAB	IEEE 802.11ac WiFi (40MHz, MCS7, 99pc duty cycle)	Х	5.28	66.90	16.36	0.00	150.0	± 9.6 %
		Y	5.16	66.53	16.05		150.0	
		Z	5.27	66.74	16.17		150.0	
10542- AAB	IEEE 802.11ac WiFi (40MHz, MCS8, 99pc duty cycle)	X	5.43	66.95	16.40	0,00	150.0	±9.6%
		Y	5.32	66.61	16.11		150.0	
		Z	5.42	66.77	16.20		150.0	
10543- AAB	IEEE 802.11ac WiFi (40MHz, MCS9, 99pc duty cycle)	Х	5.51	66.95	16.41	0.00	150.0	± 9.6 %
***************************************		Y	5.40	66.65	16.14		150.0	
40544		Z	5.51	66.78	16.22		150.0	
10544- AAB	IEEE 802.11ac WiFi (80MHz, MCS0, 99pc duty cycle)	X	5.56	66.97	16.30	0.00	150.0	±9.6 %
		Y	5.46	66.64	16.02		150.0	
10545-	IEEE 902 44cc WiEi (90Mi In MOO4	Z	5.54	66.80	16.11		150.0	
AAB	IEEE 802.11ac WiFi (80MHz, MCS1, 99pc duty cycle)	X	5.78	67.41	16.46	0.00	150.0	±9.6%
		Y	5.68	67.09	16,19		150.0	
10546-	JEEE 902 41co Wiet / 20MU - MCCC	Z	5.76	67.21	16.25	0.00	150.0	
AAB	IEEE 802.11ac WiFi (80MHz, MCS2, 99pc duty cycle)	X	5.66	67.27	16.41	0.00	150.0	± 9.6 %
		Y	5.55	66.90	16.11		150.0	
10547-	IEEE 802.11ac WiFi (80MHz, MCS3,	Z	5.65	67.10	16.22	0.00	150.0	
AAB	99pc duty cycle)	X	5.75	67.34	16.43	0.00	150.0	±9.6%
		Y	5.64	66.99	16.14		150.0	
10548-	IEEE 902 1100 W/FF / POMULE MACCA	Z	5.73	67.16	16.24	0.00	150.0	
AAB	IEEE 802.11ac WiFi (80MHz, MCS4, 99pc duty cycle)	Х	6.10	68.57	17.02	0.00	150.0	±9.6 %
		Y	5.97	68.15	16.70		150.0	
40550	IEEE 000 44 WIEI (OOM) - MOOO	Z	6.06	68.30	16.78		150.0	
10550- AAB	IEEE 802.11ac WiFi (80MHz, MCS6, 99pc duty cycle)	Х	5.68	67.21	16.39	0.00	150.0	± 9.6 %
		Y	5.57	66.88	16.11		150.0	
40554	FEE OOG 44 HUEL 400 MILL 100 F	Z	5.66	67.04	16.20		150.0	***
10551- AAB	IEEE 802.11ac WiFi (80MHz, MCS7, 99pc duty cycle)	Х	5.70	67.30	16.39	0.00	150.0	± 9.6 %
		Y	5.58	66.93	16.09		150.0	
10550		Z	5.68	67.15	16.21		150.0	
10552- AAB	IEEE 802.11ac WiFi (80MHz, MCS8, 99pc duty cycle)	X	5.59	67.05	16.28	0.00	150.0	±9.6 %
		Y	5.48	66.70	15.99		150.0	
40550	LESE COO 44 MIET (COMP)	<u>Z</u>	5.58	66.90	16.10		150.0	
10553- AAB	IEEE 802.11ac WiFi (80MHz, MCS9, 99pc duty cycle)	Х	5.69	67.10	16.33	0.00	150.0	± 9.6 %
		Y	5.57	66.76	16.05		150.0	
10551	IFFE 902 44 WiF: (400MH- MOOO	<u> </u>	5.67	66.95	16.15	0.00	150.0	
10554- AAC	IEEE 802.11ac WiFi (160MHz, MCS0, 99pc duty cycle)	X	5.97	67.34	16.39	0.00	150.0	±9.6%
~~~~~~~~~~~~~~~~~~~~~~~~~~~~~~~~~~~~~~		Y	5.87	67.02	16.12		150.0	
10555	JEEE 900 44ee Wiel (400MH- MOO4	Z	5.94	67.19	16.21	0.00	150.0	
10555- AAC	IEEE 802.11ac WiFi (160MHz, MCS1, 99pc duty cycle)	Х	6.12	67.69	16.53	0.00	150.0	± 9.6 %
		Y	6.01	67.35	16.26		150.0	
10556- AAC	IEEE 802.11ac WiFi (160MHz, MCS2, 99pc duty cycle)	Z	6.10 6.13	67.54 67.71	16.36 16.53	0.00	150.0 150.0	± 9.6 %
, , , , ,	oopo daty Gyolo/	Y	6.03	67.38	16.27		150.0	
		Z	6.11	67.54	16.35		150.0	
10557-				U .U+	10.00	1	1 100.0	L
	IEEE 802.11ac WiFi (160MHz, MCS3,	X	6.12	67.66	16.53	0.00	150.0	± 9.6 %
10557- AAC	IEEE 802.11ac WiFi (160MHz, MCS3, 99pc duty cycle)					0.00	150.0 150.0	± 9.6 %

10558- AAC	IEEE 802.11ac WiFi (160MHz, MCS4, 99pc duty cycle)	X	6.18	67.86	16.65	0.00	150.0	± 9.6 %
		Y	6.06	67.49	16.36		150.0	
		Ż	6.16	67.71	16.47		150.0	
10560- AAC	IEEE 802.11ac WiFi (160MHz, MCS6, 99pc duty cycle)	X	6.16	67.67	16.59	0.00	150.0	± 9.6 %
		Y	6.05	67.32	16.31		150.0	
		Z	6.15	67.54	16.42		150.0	
10561- AAC	IEEE 802.11ac WiFi (160MHz, MCS7, 99pc duty cycle)	Х	6.08	67.64	16.61	0.00	150.0	± 9.6 %
		Υ	5.97	67.29	16.33		150.0	
		Z	6.06	67.49	16.44		150.0	
10562- AAC	IEEE 802.11ac WiFi (160MHz, MCS8, 99pc duty cycle)	Х	6.25	68.16	16.88	0.00	150.0	± 9.6 %
		Y	6.13	67.77	16.57		150.0	
		Z	6.23	68.01	16.70		150.0	
10563- AAC	IEEE 802.11ac WiFi (160MHz, MCS9, 99pc duty cycle)	X	6.60	68.73	17.10	0.00	150.0	± 9.6 %
		Υ	6.50	68.45	16.86		150.0	
		Z	6.53	68.43	16.86		150.0	
10564- AAA	IEEE 802.11g WiFi 2.4 GHz (DSSS- OFDM, 9 Mbps, 99pc duty cycle)	Х	5.01	67.24	16.68	0.46	150.0	± 9.6 %
		Y	4.90	66.90	16.36		150.0	
		Z	5.01	67.05	16.49		150.0	
10565- AAA	IEEE 802.11g WiFi 2.4 GHz (DSSS- OFDM, 12 Mbps, 99pc duty cycle)	X	5.27	67.70	16.99	0.46	150.0	± 9.6 %
		Y	5.15	67.37	16.68		150.0	
		Z	5.27	67.52	16.80		150.0	
10566- AAA	IEEE 802.11g WiFi 2.4 GHz (DSSS- OFDM, 18 Mbps, 99pc duty cycle)	X	5.11	67.60	16.84	0.46	150.0	± 9.6 %
		Υ	4.98	67.23	16.50		150.0	
		Z	5.11	67.41	16.64		150.0	
10567- AAA	IEEE 802.11g WiFi 2.4 GHz (DSSS- OFDM, 24 Mbps, 99pc duty cycle)	X	5.13	67.96	17.16	0.46	150.0	± 9.6 %
*************************		Υ	5.01	67.61	16.84		150.0	
		Z	5.13	67.75	16.95		150.0	
10568- AAA	IEEE 802.11g WiFi 2.4 GHz (DSSS- OFDM, 36 Mbps, 99pc duty cycle)	X	5.02	67.36	16.62	0.46	150.0	± 9.6 %
~~~		Υ	4.90	67.01	16.28		150.0	
		Z	5.02	67.16	16.41		150.0	
10569- AAA	IEEE 802.11g WiFi 2.4 GHz (DSSS- OFDM, 48 Mbps, 99pc duty cycle)	Х	5.07	67.97	17.18	0.46	150.0	± 9.6 %
		Y	4.96	67.67	16.89		150.0	
V		Z	5.06	67.76	16.96		150.0	
10570- AAA	IEEE 802.11g WiFi 2.4 GHz (DSSS- OFDM, 54 Mbps, 99pc duty cycle)	X	5.11	67.83	17.12	0.46	150.0	± 9.6 %
	·	Υ	5.00	67.52	16.83		150.0	
		Z	5.11	67.61	16.91		150.0	
10571- AAA	IEEE 802.11b WiFi 2.4 GHz (DSSS, 1 Mbps, 90pc duty cycle)	Х	1.43	67.78	17.55	0.46	130.0	± 9.6 %
		Υ	1.29	65.83	16.01		130.0	
		Z	1.37	66.57	16.56		130.0	
10572- AAA	IEEE 802.11b WiFi 2.4 GHz (DSSS, 2 Mbps, 90pc duty cycle)	X	1.47	68.62	18.01	0.46	130.0	± 9.6 %
		Υ	1.32	66.50	16.39		130.0	
		Z	1.40	67.26	16.95		130.0	
10573- AAA	IEEE 802.11b WiFi 2.4 GHz (DSSS, 5.5 Mbps, 90pc duty cycle)	X	100.00	147.77	39.50	0.46	130.0	±9.6 %
		Υ	5.11	95.86	25,26		130.0	
		Z	11.46	108.94	29.46		130.0	
10574- AAA	IEEE 802.11b WiFi 2.4 GHz (DSSS, 11 Mbps, 90pc duty cycle)	X	2.11	79.07	22.64	0.46	130.0	±9.6 %
		Υ	1.59	73.49	19.59		130.0	
		Z	1.75	74.78	20.34	T	130.0	

10575-	IEEE 802.11g WiFi 2.4 GHz (DSSS-	Х	4.84	67.12	16.79	0.46	130,0	± 9.6 %
AAA	OFDM, 6 Mbps, 90pc duty cycle)							
		Y	4.72	66.80	16.47		130.0	
10576-	IEEE 802.11g WiFi 2.4 GHz (DSSS-	Z	4.83	66.93	16.59		130.0	
AAA	OFDM, 9 Mbps, 90pc duty cycle)	Х	4.86	67.28	16.85	0.46	130.0	±9.6%
		Y	4.75	66.95	16.53		130.0	
10577-	IEEE 000 44- Wift o 4 OU (DOOD	Z	4.86	67.08	16,65		130.0	
AAA	IEEE 802.11g WiFi 2.4 GHz (DSSS- OFDM, 12 Mbps, 90pc duty cycle)	X	5.09	67.60	17.02	0.46	130.0	±9,6%
		Y	4.97	67.26	16.71		130.0	
10578-	IEEE 802.11g WiFi 2.4 GHz (DSSS-	Z	5.10	67.41	16.83		130.0	
AAA	OFDM, 18 Mbps, 90pc duty cycle)	X	4.99	67.77	17.12	0.46	130.0	± 9.6 %
		Y	4.86	67.43	16,80		130.0	
10579-	IEEE 802.11g WiFi 2.4 GHz (DSSS-	Z	4.99	67.57	16.91		130.0	
AAA	OFDM, 24 Mbps, 90pc duty cycle)	X	4.77	67.19	16.53	0.46	130.0	± 9.6 %
· · · · · · · · · · · · · · · · · · ·		Y	4.64	66.77	16.15		130.0	
10580-	IEEE 802.11g WiFi 2.4 GHz (DSSS-	Z	4.78	67.01	16.33	6.45	130.0	
AAA	OFDM, 36 Mbps, 90pc duty cycle)	X	4.81	67.17	16.53	0.46	130.0	±9.6%
		Y	4.68	66.78	16.16		130.0	
10581-	IEEE 802.11g WiFi 2.4 GHz (DSSS-	Z	4.82	66.97	16.32		130.0	
AAA	OFDM, 48 Mbps, 90pc duty cycle)	X	4.90	67.87	17.09	0.46	130.0	± 9.6 %
		Y	4.77	67.49	16.75		130.0	
10582-	1555 000 44× W551 0 4 GU - (5000	Z	4.90	67.66	16,87		130.0	
AAA	IEEE 802.11g WiFi 2.4 GHz (DSSS- OFDM, 54 Mbps, 90pc duty cycle)	Х	4.73	66.96	16.34	0.46	130.0	± 9.6 %
		Y	4.59	66.53	15.94		130.0	
40500		Z	4.73	66.78	16.14		130.0	
10583- AAB	IEEE 802.11a/h WiFi 5 GHz (OFDM, 6 Mbps, 90pc duty cycle)	X	4.84	67.12	16.79	0.46	130.0	± 9.6 %
		Y	4.72	66.80	16.47		130.0	
40004		Z	4.83	66.93	16.59		130.0	
10584- AAB	IEEE 802.11a/n WiFi 5 GHz (OFDM, 9 Mbps, 90pc duty cycle)	Х	4.86	67.28	16.85	0.46	130.0	± 9.6 %
		Υ	4.75	66.95	16.53		130.0	
		Z	4.86	67.08	16.65		130.0	
10585- AAB	IEEE 802.11a/h WiFi 5 GHz (OFDM, 12 Mbps, 90pc duty cycle)	X	5.09	67.60	17.02	0.46	130.0	± 9.6 %
		Υ	4.97	67.26	16.71		130.0	
		Z	5.10	67.41	16.83		130.0	
10586- AAB	IEEE 802.11a/h WiFi 5 GHz (OFDM, 18 Mbps, 90pc duty cycle)	X	4.99	67.77	17.12	0.46	130.0	± 9.6 %
		Υ	4.86	67.43	16.80		130.0	
10505		Z	4.99	67.57	16.91		130.0	
10587- AAB	IEEE 802.11a/h WiFi 5 GHz (OFDM, 24 Mbps, 90pc duty cycle)	X	4.77	67.19	16.53	0.46	130.0	±9.6%
		Υ	4.64	66.77	16.15		130.0	
10		Z	4.78	67.01	16.33		130.0	
10588- AAB	IEEE 802.11a/h WiFi 5 GHz (OFDM, 36 Mbps, 90pc duty cycle)	Х	4.81	67.17	16.53	0.46	130.0	± 9.6 %
		Y	4.68	66.78	16.16		130.0	
40500	IEEE 000 44 # MIEEE COL (CERT)	Z	4.82	66.97	16.32		130.0	
10589- AAB	IEEE 802.11a/n WiFi 5 GHz (OFDM, 48 Mbps, 90pc duty cycle)	X	4.90	67.87	17.09	0.46	130.0	± 9.6 %
		Y	4.77	67.49	16.75		130.0	
40500	HEEF OOD 44 - IL MIELE ON LOTTE -	Z	4.90	67.66	16.87		130.0	
10590- AAB	IEEE 802.11a/h WiFi 5 GHz (OFDM, 54 Mbps, 90pc duty cycle)	Х	4.73	66.96	16.34	0.46	130.0	± 9.6 %
		Υ	4.59	66.53	15.94		130.0	
		Z	4.73	66.78	16.14		130.0	

10591- AAB	IEEE 802.11n (HT Mixed, 20MHz, MCS0, 90pc duty cycle)	X	4.98	67.15	16.87	0.46	130.0	± 9,6 %
***************************************		Y	4.87	66.85	16.57		130.0	
		Z	4.98	66.97	16.68		130.0	
10592- AAB	IEEE 802.11n (HT Mixed, 20MHz, MCS1, 90pc duty cycle)	Х	5.15	67.50	16.99	0.46	130.0	± 9.6 %
		Y	5.04	67.19	16.69		130.0	
		Z	5.16	67.32	16.80		130.0	
10593- AAB	IEEE 802.11n (HT Mixed, 20MHz, MCS2, 90pc duty cycle)	X	5.09	67.46	16.91	0.46	130.0	± 9.6 %
		Y	4.96	67.12	16.59		130.0	
		Z	5.09	67.29	16.72		130.0	
10594- AAB	IEEE 802.11n (HT Mixed, 20MHz, MCS3, 90pc duty cycle)	X	5.14	67.60	17.04	0.46	130.0	± 9.6 %
		Y	5.02	67.28	16.73		130.0	
		Z	5.14	67.42	16.84		130.0	
10595- AAB	IEEE 802.11n (HT Mixed, 20MHz, MCS4, 90pc duty cycle)	X	5.11	67.58	16.95	0.46	130.0	± 9.6 %
		Υ	4.99	67.24	16.64		130.0	
		Z	5.12	67.40	16.76		130.0	
10596- AAB	IEEE 802.11n (HT Mixed, 20MHz, MCS5, 90pc duty cycle)	Х	5.05	67.59	16.96	0.46	130.0	± 9.6 %
		Υ	4.93	67.24	16.64		130.0	
		Z	5.06	67.40	16.76		130.0	
10597- AAB	IEEE 802.11n (HT Mixed, 20MHz, MCS6, 90pc duty cycle)	Х	5.00	67.53	16.87	0.46	130.0	± 9.6 %
		Y	4.88	67.16	16.53		130.0	
		Z	5.01	67.35	16.68		130.0	
10598- AAB	IEEE 802.11n (HT Mixed, 20MHz, MCS7, 90pc duty cycle)	Х	4.98	67.77	17.12	0.46	130.0	± 9.6 %
		Y	4.86	67.40	16.79		130.0	
		Z	4.99	67.58	16.92		130.0	
10599- AAB	IEEE 802.11n (HT Mixed, 40MHz, MCS0, 90pc duty cycle)	Х	5.65	67.74	17.05	0.46	130.0	± 9.6 %
		Y	5.54	67.42	16.77		130.0	
· · · · · · · · · · · · · · · · · · ·		Z	5.65	67.58	16.87		130.0	
10600- AAB	IEEE 802.11n (HT Mixed, 40MHz, MCS1, 90pc duty cycle)	X	5.86	68.37	17.35	0.46	130.0	± 9.6 %
		Y	5.74	68.03	17.05		130.0	
	***************************************	Ż	5.87	68.25	17.19		130.0	
10601- AAB	IEEE 802.11n (HT Mixed, 40MHz, MCS2, 90pc duty cycle)	X	5.71	67.99	17.17	0.46	130.0	± 9.6 %
		Υ	5.59	67.67	16.88		130.0	
		Z	5.71	67.84	16.99		130.0	
10602- AAB	IEEE 802.11n (HT Mixed, 40MHz, MCS3, 90pc duty cycle)	X	5.80	67.99	17.09	0.46	130.0	± 9.6 %
		Y	5.68	67.66	16.80		130.0	
		Z	5.80	67.87	16.93		130.0	
10603- AAB	IEEE 802.11n (HT Mixed, 40MHz, MCS4, 90pc duty cycle)	X	5.88	68.27	17.35	0.46	130.0	± 9.6 %
		Υ	5.76	67.95	17.07		130.0	
***		Z	5.91	68.22	17.22		130.0	
10604- AAB	IEEE 802.11n (HT Mixed, 40MHz, MCS5, 90pc duty cycle)	Х	5.65	67.69	17.05	0.46	130.0	± 9.6 %
		Y	5.55	67.38	16.78		130.0	
		Z	5.65	67.55	16.88		130.0	
10605- AAB	IEEE 802.11n (HT Mixed, 40MHz, MCS6, 90pc duty cycle)	X	5.77	68.03	17.23	0.46	130.0	± 9.6 %
***************************************		Y	5.67	67.75	16.97		130.0	
		Z	5.76	67.86	17.04		130.0	
10606- AAB	IEEE 802.11n (HT Mixed, 40MHz, MCS7, 90pc duty cycle)	Х	5.54	67.48	16.82	0.46	130.0	± 9.6 %
AAB		1	 	07.44	40.50	 	400.0	1
		Y	5.42	67.14	16.52	1	130.0	

10607- AAB	IEEE 802.11ac WiFi (20MHz, MCS0,	Х	4.81	66.46	16.48	0.46	130.0	± 9.6 %
AAB	90pc duty cycle)							
		Y	4.70	66.13	16.17	******	130.0	
10608-	IEEE 802.11ac WiFi (20MHz, MCS1,	Z	4.81	66.25	16.27	0.40	130.0	
AAB	90pc duty cycle)		5.03	66.90	16.65	0.46	130.0	±9.6%
********		Y	4.90	66.55	16.34		130.0	
10609-	IEEE 900 44 co WIE: (00ML - NOO)	Z	5.02	66.68	16.44		130.0	
AAB	IEEE 802.11ac WiFi (20MHz, MCS2, 90pc duty cycle)	Х	4.92	66.79	16.52	0.46	130.0	± 9.6 %
		<u> </u>	4.79	66.41	16.18		130.0	
10610-	IEEE 802.11ac WiFi (20MHz, MCS3,	Z	4.92	66.57	16.31		130.0	
AAB	90pc duty cycle)		4.97	66.94	16.67	0.46	130.0	± 9.6 %
		<u> </u>	4.84	66.57	16.34		130.0	
10611-	IEEE 802.11ac WiFi (20MHz, MCS4,	Z	4.97	66.72	16.46	0.40	130.0	
AAB	90pc duty cycle)		4.89	66.78	16.54	0.46	130.0	± 9.6 %
		Y	4.76	66.39	16.20	****	130.0	
10612-	IEEE 802.11ac WiFI (20MHz, MCS5,	Z	4.89	66.57	16.33		130.0	
AAB	90pc duty cycle)	X	4.92	66.95	16.59	0.46	130.0	±9.6%
-m-		Y	4.78	66.55	16.24		130.0	
10613-	IEEE 802.11ac WiFi (20MHz, MCS6,	Z	4.91	66.73	16.37	6.1-	130.0	
AAB	90pc duty cycle)	X	4.93	66.87	16.50	0.46	130.0	±9.6%
		Y	4.79	66.46	16.14		130.0	
10614-	JEET 902 (4 ca MITI /20MILL MOO7	Z	4.93	66.66	16.28		130.0	
AAB	IEEE 802.11ac WiFi (20MHz, MCS7, 90pc duty cycle)	Х	4.85	67.03	16.71	0.46	130.0	± 9.6 %
	1	Y	4.72	66.63	16.36		130.0	
40045	IEEE COO da NAIEL (CONTINUE NA CONTINUE NA	Z	4.85	66.82	16.49		130.0	
10615- AAB	IEEE 802.11ac WiFi (20MHz, MCS8, 90pc duty cycle)	Х	4.90	66.61	16.33	0.46	130.0	± 9.6 %
		Y	4.76	66.22	15.98		130.0	
40040	IEEE COOK	Z	4.90	66.40	16.12		130.0	
10616- AAB	IEEE 802.11ac WiFi (40MHz, MCS0, 90pc duty cycle)	X	5.47	66.98	16.66	0.46	130.0	± 9.6 %
		Υ	5.36	66.66	16.38		130.0	
		Z	5.46	66.82	16.47		130.0	
10617- AAB	IEEE 802.11ac WiFi (40MHz, MCS1, 90pc duty cycle)	X	5.52	67.09	16.68	0.46	130.0	± 9.6 %
		Υ	5.42	66.80	16.41		130.0	
		Z	5.52	66.93	16.49		130.0	
10618- AAB	IEEE 802.11ac WiFi (40MHz, MCS2, 90pc duty cycle)	X	5.42	67.18	16,74	0.46	130.0	±9.6 %
		Y	5.31	66.84	16.45		130.0	
100:-		Z	5.41	67.00	16.54		130.0	
10619- AAB	IEEE 802.11ac WiFi (40MHz, MCS3, 90pc duty cycle)	X	5.45	67.00	16.59	0.46	130.0	± 9.6 %
		Υ	5.34	66.68	16.31		130.0	
		Z	5.44	66.82	16.40		130.0	
10620- AAB	IEEE 802.11ac WiFi (40MHz, MCS4, 90pc duty cycle)	Х	5.56	67.11	16.69	0.46	130.0	± 9.6 %
		Υ	5.44	66.75	16.39		130.0	
		Z	5.56	66.95	16.51		130.0	
10621- AAB	IEEE 802.11ac WiFi (40MHz, MCS5, 90pc duty cycle)	X	5.53	67.13	16.81	0.46	130.0	±9.6 %
		Υ	5.42	66.81	16.54		130.0	
	4	Z	5,53	66.98	16.63		130.0	
10622- AAB	IEEE 802.11ac WiFi (40MHz, MCS6, 90pc duty cycle)	Х	5.53	67.27	16.87	0.46	130.0	± 9.6 %
		Y	5,43	66.97	16.61		130.0	
		Z	5.52	67.09	16.67		130.0	

10623- AAB	IEEE 802.11ac WiFi (40MHz, MCS7, 90pc duty cycle)	X	5.42	66.86	16.56	0.46	130.0	± 9.6 %
, , , ,	Cope daily cyclo/	Y	5.30	66,51	16.26		130.0	
		Z	5.42	66.73	16.39		130.0	
10624- AAB	IEEE 802.11ac WiFi (40MHz, MCS8, 90pc duty cycle)	X	5.61	67.03	16.70	0.46	130.0	± 9.6 %
		Y	5.50	66.72	16.43		130.0	
		Z	5.60	66.86	16.51		130.0	
10625- AAB	IEEE 802.11ac WiFi (40MHz, MCS9, 90pc duty cycle)	Х	6.05	68.19	17.33	0,46	130.0	± 9.6 %
		Y	5.94	67.90	17.07		130.0	
		Z	6.01	67.90	17.08		130.0	
	IEEE 802.11ac WiFi (80MHz, MCS0, 90pc duty cycle)	Х	5.72	66.99	16.57	0.46	130.0	± 9.6 %
		Y	5.63	66.69	16.31		130.0	
		Z	5.71	66.84	16.40		130.0	
10627- AAB	IEEE 802.11ac WiFi (80MHz, MCS1, 90pc duty cycle)	X	5.99	67.59	16.82	0.46	130.0	± 9.6 %
		Y	5,90	67.32	16.58		130.0	
40000		Z	5.97	67.39	16.62	0.40	130.0	
	IEEE 802.11ac WiFi (80MHz, MCS2, 90pc duty cycle)	X	5.80	67.20	16.57	0.46	130.0	± 9.6 %
		Y	5.69	66.85	16.29		130.0	
	JEEE 000 11 JANE: (2011)	Z	5.79	67.05	16.40	0.40	130.0	1000
10629- AAB	IEEE 802.11ac WiFi (80MHz, MCS3, 90pc duty cycle)	Х	5.88	67.25	16.59	0.46	130.0	± 9.6 %
		Y	5.77	66,92	16.31		130.0	
40000	TEEL OOD 44 HEEL (OOM) - MOOA	Z	5.87	67.12 ′	16.43	0.40	130.0	1000
10630- AAB	IEEE 802.11ac WiFi (80MHz, MCS4, 90pc duty cycle)	Х	6.51	69.31	17.62	0.46	130.0	± 9.6 %
		Υ	6.37	68.86	17.28		130.0	
		Z	6.46	69.04	17.39		130.0	
10631- AAB	IEEE 802.11ac WiFi (80MHz, MCS5, 90pc duty cycle)	Х	6.31	68.81	17.54	0.46	130.0	± 9.6 %
		Υ	6.17	68.39	17,24		130.0	
		Z	6.30	68.62	17.35		130.0	
10632- AAB	IEEE 802.11ac WiFi (80MHz, MCS6, 90pc duty cycle)	Х	5.95	67.61	16.96	0.46	130.0	± 9.6 %
		Υ	5.85	67.34	16.73		130.0	
	,	Z	5.94	67.45	16.78		130.0	
10633- AAB	IEEE 802.11ac WiFi (80MHz, MCS7, 90pc duty cycle)	X	5.89	67.42	16.71	0.46	130.0	± 9.6 %
		Y	5.75	67.01	16.39		130.0	
		Z	5.89	67.32	16.56		130.0	
10634- AAB	IEEE 802.11ac WiFi (80MHz, MCS8, 90pc duty cycle)	Х	5.85	67.37	16.74	0.46	130.0	± 9.6 %
		Y	5.73	67.02	16.46		130.0	
/ac==		Z	5.86	67.27	16.59		130.0	1000
10635- AAB	IEEE 802.11ac WiFi (80MHz, MCS9, 90pc duty cycle)	X	5,75	66.78	16.20	0.46	130.0	± 9.6 %
		<u> Y</u>	5.62	66.39	15.89	1	130.0	
10000	\ <u></u>	Z	5.75	66.67	16.05	<u> </u>	130.0	1
10636- AAC	IEEE 802.11ac WiFi (160MHz, MCS0, 90pc duty cycle)	X	6.13	67.38	16.66	0.46	130.0	±9.6 %
		Y	6.05	67.09	16.42		130.0	ļ
10637-	IEEE 802.11ac WiFi (160MHz, MCS1,	Z X	6.12 6.31	67.24 67.79	16.50 16.85	0.46	130.0 130.0	± 9.6 %
AAC	90pc duty cycle)	Y	0.04	67.50	40.00		420.0	1
	+		6.21	67.50	16.60		130.0	1
10620	IEEE 902 14cc W/IE: /1608# I= 14000	Z	6.29	67.65	16.68	0.46	130.0	+060/
10638- AAC	IEEE 802.11ac WiFi (160MHz, MCS2, 90pc duty cycle)	X	6.31	67.76	16.81	0.46	130.0	± 9.6 %
		Y	6.21	67.47	16.56	1	130.0	-
		Z	6.29	67.60	16.64		130.0	1

10639- AAC	IEEE 802.11ac WiFi (160MHz, MCS3, 90pc duty cycle)	Х	6.30	67.76	16.86	0.46	130.0	± 9.6 %
		Y	6.20	67.43	16.59	·	130.0	
		Z	6.29	67.63	16.70	·	130.0	
10640- AAC	IEEE 802.11ac WiFi (160MHz, MCS4, 90pc duty cycle)	Х	6.34	67.87	16.86	0.46	130.0	± 9.6 %
		Υ	6.22	67.50	16.57		130.0	
40044		Z	6.33	67.75	16.70		130.0	
10641- AAC	IEEE 802.11ac WiFi (160MHz, MCS5, 90pc duty cycle)	X	6.33	67.58	16.73	0.46	130.0	± 9.6 %
		Y	6.23	67.29	16.48		130.0	
10642-	IEEE 802.11ac WiFi (160MHz, MCS6,	Z	6.31	67.45	16.57		130.0	
AAC	90pc duty cycle)	X	6.39	67.88	17.04	0.46	130.0	± 9.6 %
*****	4,4,4	Z	6.28	67.58	16.79		130.0	
10643-	IEEE 802.11ac WiFi (160MHz, MCS7,		6.38	67.76	16.88		130.0	
AAC	90pc duty cycle)	X	6.22	67.60	16.81	0.46	130.0	± 9.6 %
		Y	6.12	67.28	16.54		130.0	,
10644-	IEEE 802.11ac WiFi (160MHz, MCS8,	Z X	6.21	67.48	16.65		130.0	
AAC	90pc duty cycle)		6.47	68.34	17.21	0.46	130.0	±9.6 %
		Y	6.34	67.93	16.89		130.0	
10645-	IEEE 802.11ac WiFi (160MHz, MCS9,	Z	6.46	68.22	17.05		130.0	
AAC	90pc duty cycle)	X	6.86	69.01	17.48	0.46	130.0	± 9.6 %
		<u>Y</u>	6.84	68.95	17.35		130.0	
10646-	LTE-TDD (SC-FDMA, 1 RB, 5 MHz,	Z	6.77	68.66	17.21		130.0	
AAD	QPSK, UL Subframe=2,7)	Х	39.97	118.78	39.16	9.30	60.0	± 9.6 %
		<u> </u>	36.64	117.33	38.51		60.0	
10647-	LTE-TDD (SC-FDMA, 1 RB, 20 MHz,	Z	28.19	109.42	36.13		60.0	
AAC	QPSK, UL Subframe=2,7)	X	43.22	121.45	40.07	9.30	60.0	± 9.6 %
		Y	37.61	118.78	39.06		60.0	
10648-	CDMA2000 (4A.)	Z	29.77	111.44	36.87		60.0	
AAA	CDMA2000 (1x Advanced)	X	0.92	67.44	13.60	0.00	150.0	± 9.6 %
		Y	0.67	63.31	10.51		150.0	
10050	LTE TOD (OFDMA EAGL)	Z	0.80	64.88	12.09		150.0	
10652- AAB	LTE-TDD (OFDMA, 5 MHz, E-TM 3.1, Clipping 44%)	X	4.65	69.66	17.99	2.23	80.0	± 9.6 %
		Y	4.35	68.72	17.32		80.0	
40050	LTE TOP (OFPIA) (OLUM	<u> Z</u>	4.56	68.93	17.55		80.0	
10653- AAB	LTE-TDD (OFDMA, 10 MHz, E-TM 3.1, Clipping 44%)	×	5.05	68.61	17.89	2.23	80.0	± 9.6 %
		Υ	4.81	67.90	17.37		80.0	
10654-	LTE TOP (OFPIA) AS MALE THE	Z	5.01	68.17	17.57		80.0	
AAB	LTE-TDD (OFDMA, 15 MHz, E-TM 3.1, Clipping 44%)	X	4.97	68.24	17.87	2,23	80.0	± 9.6 %
		<u> </u>	4.75	67.55	17.37		80.0	
10655	LITE TOD (OFDIA COATT)	Z	4.94	67.85	17.56		0.08	
10655- AAB	LTE-TDD (OFDMA, 20 MHz, E-TM 3.1, Clipping 44%)	Х	5.03	68.27	17.91	2.23	80.0	± 9.6 %
		Y	4.81	67.56	17.41		0.08	
10658- AAA	Pulse Waveform (200Hz, 10%)	X	4.99 13.25	67.90 86.83	17.61 23.62	10.00	80.0 50.0	± 9.6 %
		Y	14.38	00.00	22.44		FC 0	
		Z	11.47	88.09	23.44		50.0	
10659-	Pulse Waveform (200Hz, 20%)	X		83.98	22.82	6.00	50.0	1000
AAA	. 3.55 11410101111 (2001 12, 2070)		55.89	109.63	28.77	6.99	60.0	± 9.6 %
		Y	73.21	111.71	28.47		60.0	
	<u> </u>	Z	23.49	96.54	25.38		60.0	

10660- AAA	Pulse Waveform (200Hz, 40%)	X	100.00	116.44	28.38	3.98	80.0	± 9.6 %
		Υ	100.00	113.18	26.58		80.0	
		Z	100.00	116.19	28.39		80.0	
10661- AAA	Pulse Waveform (200Hz, 60%)	Х	100.00	118,35	27.71	2.22	100.0	± 9.6 %
		Y	100.00	112.59	24.89		100.0	
		Z	100.00	116.83	27.13		100.0	
10662- AAA	Pulse Waveform (200Hz, 80%)	X	100.00	126.67	29.16	0.97	120.0	± 9.6 %
		Y	100.00	111.31	22.51		120.0	
		Z	100.00	120.40	26.63		120.0	

^E Uncertainty is determined using the max, deviation from linear response applying rectangular distribution and is expressed for the square of the field value.

Calibration Laboratory of Schmid & Partner Engineering AG Zeughausstrasse 43, 8004 Zurich, Switzerland





Schweizerischer Kalibrierdienst Service suisse d'étalonnage Servizio svizzero di taratura Swiss Calibration Service

Accreditation No.: SCS 0108

Accredited by the Swiss Accreditation Service (SAS)

The Swiss Accreditation Service is one of the signatories to the EA

Multilateral Agreement for the recognition of calibration certificates

Client

PC Test

Certificate No: ES3-3332_Aug18

Object	ES3DV3 - SN:3332
Calibration procedure(s)	QA CAL-01.v9, QA CAL-23.v5, QA CAL-25.v6 Calibration procedure for desimetric E-field probes
Calibration date:	August 22, 2018 09-06-20

All calibrations have been conducted in the closed laboratory facility: environment temperature (22 ± 3)°C and humidity < 70%.

Calibration Equipment used (M&TE critical for calibration)

Primary Standards	ID	Cal Date (Certificate No.)	Scheduled Calibration
Power meter NRP	SN: 104778	04-Apr-18 (No. 217-02672/02673)	Apr-19
Power sensor NRP-Z91	SN: 103244	04-Apr-18 (No. 217-02672)	Apr-19
Power sensor NRP-Z91	SN: 103245	04-Apr-18 (No. 217-02673)	Apr-19
Reference 20 dB Attenuator	SN: S5277 (20x)	04-Apr-18 (No. 217-02682)	Apr-19
Reference Probe ES3DV2	SN: 3013	30-Dec-17 (No. ES3-3013_Dec17)	Dec-18
DAE4	SN: 660	21-Dec-17 (No. DAE4-660_Dec17)	Dec-18
Secondary Standards	ID	Check Date (in house)	Scheduled Check
Power meter E4419B	SN: GB41293874	06-Apr-16 (in house check Jun-18)	In house check: Jun-20
Power sensor E4412A	SN: MY41498087	06-Apr-16 (in house check Jun-18)	In house check: Jun-20
Power sensor E4412A	SN: 000110210	06-Apr-16 (in house check Jun-18)	In house check: Jun-20
RF generator HP 8648C	SN: US3642U01700	04-Aug-99 (in house check Jun-18)	In house check: Jun-20
Network Analyzer E8358A	SN: US41080477	31-Mar-14 (in house check Oct-17)	In house check: Oct-18
			111 110036 CHECK, OCC-10

	Name	Function	Signature
Calibrated by:	Michael Weber	Laboratory.Technician	Mille 5
Approved by:	Katja Pokovic	Technical Manager	MUG
			Issued: August 24, 2018

This calibration certificate shall not be reproduced except in full without written approval of the laboratory.

Certificate No: ES3-3332_Aug18

Calibration Laboratory of

Schmid & Partner Engineering AG Zeughausstrasse 43, 8004 Zurich, Switzerland





Schweizerischer Kalibrierdienst S

Service suisse d'étalonnage C

Servizio svizzero di taratura S Swiss Calibration Service

Accreditation No.: SCS 0108

Accredited by the Swiss Accreditation Service (SAS)

The Swiss Accreditation Service is one of the signatories to the EA Multilateral Agreement for the recognition of calibration certificates

Glossary:

TSL NORMx,y,z

tissue simulating liquid sensitivity in free space

ConvF DCP

sensitivity in TSL / NORMx,v,z diode compression point

CF A, B, C, D

crest factor (1/duty_cycle) of the RF signal modulation dependent linearization parameters

Polarization ω

φ rotation around probe axis

Polarization 8

9 rotation around an axis that is in the plane normal to probe axis (at measurement center),

i.e., $\vartheta = 0$ is normal to probe axis

Connector Angle

information used in DASY system to align probe sensor X to the robot coordinate system

Calibration is Performed According to the Following Standards:

- a) IEEE Std 1528-2013, "IEEE Recommended Practice for Determining the Peak Spatial-Averaged Specific Absorption Rate (SAR) in the Human Head from Wireless Communications Devices: Measurement Techniques", June 2013
- b) IEC 62209-1, ", "Measurement procedure for the assessment of Specific Absorption Rate (SAR) from handheld and body-mounted devices used next to the ear (frequency range of 300 MHz to 6 GHz)", July 2016
- c) IEC 62209-2, "Procedure to determine the Specific Absorption Rate (SAR) for wireless communication devices used in close proximity to the human body (frequency range of 30 MHz to 6 GHz)", March 2010
- d) KDB 865664, "SAR Measurement Requirements for 100 MHz to 6 GHz"

Methods Applied and Interpretation of Parameters:

- NORMx,y,z: Assessed for E-field polarization 9 = 0 (f ≤ 900 MHz in TEM-cell; f > 1800 MHz: R22 waveguide). NORMx,y,z are only intermediate values, i.e., the uncertainties of NORMx,y,z does not affect the E2-field uncertainty inside TSL (see below ConvF).
- $NORM(f)x,y,z = NORMx,y,z * frequency_response$ (see Frequency Response Chart). This linearization is implemented in DASY4 software versions later than 4.2. The uncertainty of the frequency response is included in the stated uncertainty of ConvF.
- DCPx,y,z: DCP are numerical linearization parameters assessed based on the data of power sweep with CW signal (no uncertainty required). DCP does not depend on frequency nor media.
- PAR: PAR is the Peak to Average Ratio that is not calibrated but determined based on the signal characteristics
- Ax,y,z; Bx,y,z; Cx,y,z; Dx,y,z; VRx,y,z: A, B, C, D are numerical linearization parameters assessed based on the data of power sweep for specific modulation signal. The parameters do not depend on frequency nor media. VR is the maximum calibration range expressed in RMS voltage across the diode.
- ConvF and Boundary Effect Parameters: Assessed in flat phantom using E-field (or Temperature Transfer Standard for f ≤ 800 MHz) and inside waveguide using analytical field distributions based on power measurements for f > 800 MHz. The same setups are used for assessment of the parameters applied for boundary compensation (alpha, depth) of which typical uncertainty values are given. These parameters are used in DASY4 software to improve probe accuracy close to the boundary. The sensitivity in TSL corresponds to NORMx,y,z * ConvF whereby the uncertainty corresponds to that given for ConvF. A frequency dependent ConvF is used in DASY version 4.4 and higher which allows extending the validity from \pm 50 MHz to \pm 100
- Spherical isotropy (3D deviation from isotropy): in a field of low gradients realized using a flat phantom exposed by a patch antenna.
- Sensor Offset: The sensor offset corresponds to the offset of virtual measurement center from the probe tip (on probe axis). No tolerance required.
- Connector Angle: The angle is assessed using the information gained by determining the NORMx (no uncertainty required).

Certificate No: ES3-3332_Aug18

Probe ES3DV3

SN:3332

Manufactured: Calibrated:

January 24, 2012 August 22, 2018

Calibrated for DASY/EASY Systems

(Note: non-compatible with DASY2 system!)

DASY/EASY - Parameters of Probe: ES3DV3 - SN:3332

Basic Calibration Parameters

	Sensor X	Sensor Y		
Norm $(\mu V/(V/m)^2)^A$			Sensor Z	Unc (k=2)
DCP (mV) ^B	1.00	0.93	0.88	± 10.1 %
LDCF (IIIV)	108.0	100.7	105.6	+

Modulation Calibration Parameters

OID -	Communication System Name		A dB	B dB√μV	С	D dB	VR mV	Unc ^E (k=2)
 -	CW	X	0.0	0.0	1.0	0.00	197.1	±3.0 %
		Y	0.0	0.0	1.0	<u> </u>	178.9	
Voto: Fo	r dotaile on LUD	Z	0.0	0.0	1.0		180.8	

Note: For details on UID parameters see Appendix.

Sensor Model Parameters

	C1 fF	C2 fF	α V ⁻¹	T1 ms.V ⁻²	T2 ms.V ⁻¹	T3 ms	T4 V-2	T5	Т6
X	78.09	549.0	34.29	47.67	3.865	5.10	1.015	0.631	1.010
<u>Y</u>	48.63	359.6	37.37	27.76	1.869	5.10	0.000	0.517	1.012 1.012
<u>Z</u>	44.72	319.5	35.44	25.26	1.758	5.10	1.534	0.198	1.012

The reported uncertainty of measurement is stated as the standard uncertainty of measurement multiplied by the coverage factor k=2, which for a normal distribution corresponds to a coverage probability of approximately 95%.

Numerical linearization parameter: uncertainty not required.

A The uncertainties of Norm X,Y,Z do not affect the E2-field uncertainty inside TSL (see Pages 5 and 6).

E Uncertainty is determined using the max, deviation from linear response applying rectangular distribution and is expressed for the square of the field value.

DASY/EASY - Parameters of Probe: ES3DV3 - SN:3332

Calibration Parameter Determined in Head Tissue Simulating Media

f (MHz) ^C	Relative Permittivity ^F	Conductivity (S/m) F	ConvF X	ConvF Y	ConvF Z	Alpha ^G	Depth ^G (mm)	Unc (k=2)		
750_	41.9	0.89	6.74	6.74	6.74	0.56	1.39	± 12.0 %		
835	41.5	0.90	6.49	6.49	6.49	0.38	1.72	± 12.0 %		
1750	40.1	1.37	5.37	5.37	5.37	0.64	1.38	± 12.0 %		
1900	40.0	1.40	5.15	5.15	5.15	0.80	1.24	± 12.0 %		
2300	39.5	1.67	4.82	4.82	4.82	0.79	1.30	± 12.0 %		
2450	39.2	1.80	4.61	4.61	4.61	0.80	1.26	± 12.0 %		
2600	39.0	1.96	4.50	4.50	4.50	0.80	1.38	± 12.0 %		

^c Frequency validity above 300 MHz of ± 100 MHz only applies for DASY v4.4 and higher (see Page 2), else it is restricted to ± 50 MHz. The uncertainty is the RSS of the ConvF uncertainty at calibration frequency and the uncertainty for the indicated frequency band. Frequency validity below 300 MHz is ± 10, 25, 40, 50 and 70 MHz for ConvF assessments at 30, 64, 128, 150 and 220 MHz respectively. Above 5 GHz frequency

validity can be extended to ± 110 MHz.

At frequencies below 3 GHz, the validity of tissue parameters (ε and σ) can be relaxed to ± 10% if liquid compensation formula is applied to measured SAR values. At frequencies above 3 GHz, the validity of tissue parameters (ϵ and σ) is restricted to \pm 5%. The uncertainty is the RSS of the ConvF uncertainty for indicated target tissue parameters.

G Alpha/Depth are determined during calibration. SPEAG warrants that the remaining deviation due to the boundary effect after compensation is

always less than ± 1% for frequencies below 3 GHz and below ± 2% for frequencies between 3-6 GHz at any distance larger than half the probe tip diameter from the boundary.

DASY/EASY - Parameters of Probe: ES3DV3 - SN:3332

Calibration Parameter Determined in Body Tissue Simulating Media

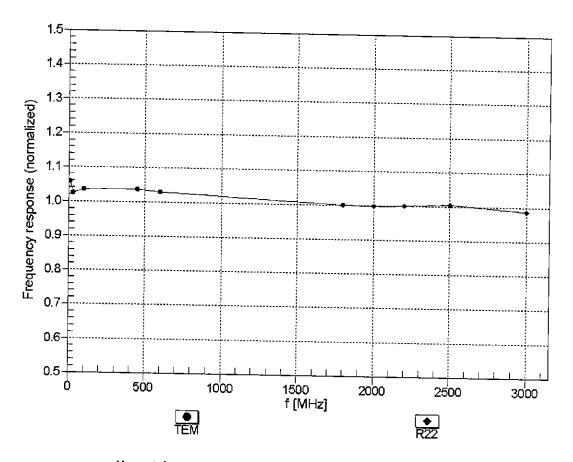
f (MHz) ^C	Relative Permittivity ^F	Conductivity (S/m) ^F	ConvF X	ConvF Y	ConvF Z	Alpha ^G	Depth ^G (mm)	Unc (k=2)
750	<u>5</u> 5.5	0.96	6.46	6.46	6.46	0.50	1.47	± 12.0 %
835	55.2	0.97	6.29	6.29	6.29	0.49	1.52	± 12.0 %
1750	53.4	1.49	4.99	4.99	4.99	0.66	1.39	± 12.0 %
1900	53.3	1.52	4.77	4.77	4.77	0.49	1.69	± 12.0 %
2300	52.9	1.81	4.58	4.58	4.58	0.80	1,27	± 12.0 %
2450	52.7	1.95	4.42	4.42	4.42	0.80	1.23	± 12.0 %
2600	52.5	2.16	4.36	4.36	4.36	0.80	1.30	± 12.0 %

^c Frequency validity above 300 MHz of \pm 100 MHz only applies for DASY v4.4 and higher (see Page 2), else it is restricted to \pm 50 MHz. The uncertainty is the RSS of the ConvF uncertainty at calibration frequency and the uncertainty for the indicated frequency band. Frequency validity validity can be extended to \pm 110 MHz.

At frequencies below 3 GHz, the validity of tissue parameters (ϵ and σ) can be relaxed to \pm 10% if liquid compensation formula is applied to measured SAR values. At frequencies above 3 GHz, the validity of tissue parameters (ϵ and σ) is restricted to \pm 5%. The uncertainty is the RSS of ϵ Alpha (Porth are determined to the contraction) and the parameters.

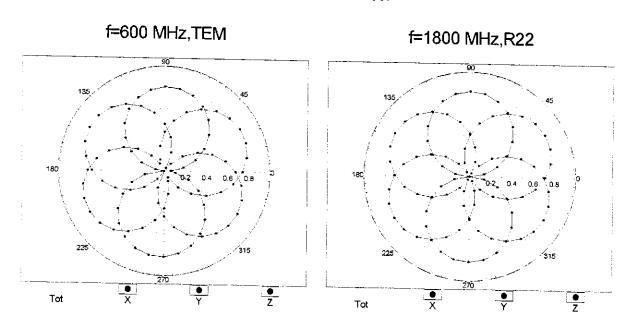
G Alpha/Depth are determined during calibration. SPEAG warrants that the remaining deviation due to the boundary effect after compensation is always less than ± 1% for frequencies below 3 GHz and below ± 2% for frequencies between 3-6 GHz at any distance larger than half the probe tip diameter from the boundary.

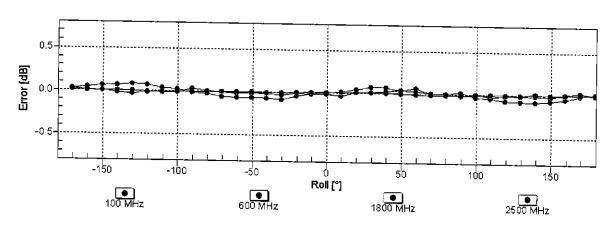
Frequency Response of E-Field (TEM-Cell:ifi110 EXX, Waveguide: R22)



Uncertainty of Frequency Response of E-field: \pm 6.3% (k=2)

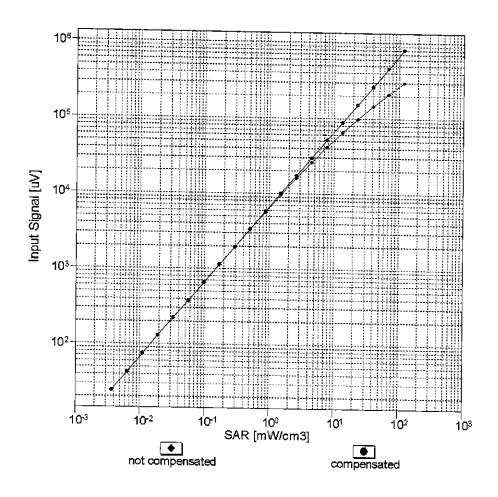
Receiving Pattern (ϕ), $\vartheta = 0^{\circ}$

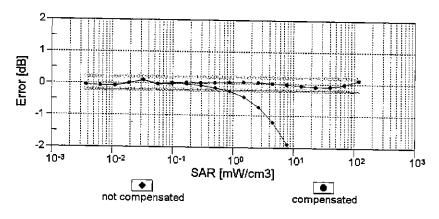




Uncertainty of Axial Isotropy Assessment: ± 0.5% (k=2)

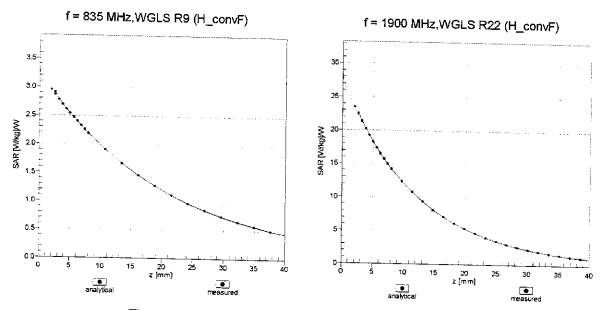
Dynamic Range f(SAR_{head}) (TEM cell , f_{eval}= 1900 MHz)



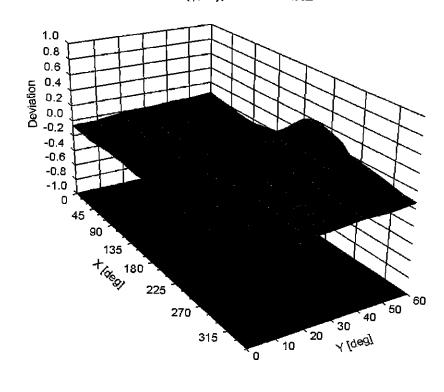


Uncertainty of Linearity Assessment: ± 0.6% (k=2)

Conversion Factor Assessment



Deviation from Isotropy in Liquid Error (φ, θ), f = 900 MHz



DASY/EASY - Parameters of Probe: ES3DV3 - SN:3332

Other Probe Parameters

Sensor Arrangement	Triongular
Connector Angle (°)	Triangular
Mechanical Surface Detection Mode	49.3
	enabled
Optical Surface Detection Mode	disabled
Probe Overall Length	337 mm
Probe Body Diameter	
Tip Length	10 mm
Tip Diameter	10 mm
	4 mm
Probe Tip to Sensor X Calibration Point	2 mm
Probe Tip to Sensor Y Calibration Point	2 mm
Probe Tip to Sensor Z Calibration Point	
Recommended Measurement Distance from Surface	2 mm
	3 mm

Appendix: Modulation Calibration Parameters

UID	ix: Modulation Calibration Para Communication System Name		A dB	B dBõV	C	D dB	VR mV	Max Unc ^E
0	CW	X	0.00	0.00	1.00	0.00	197.1	(k=2)
		Y	0.00	0.00	1.00	0.00	178.9	± 3.0 %
		Z	0.00	0.00	1.00	 	180.8	
10010- CAA	SAR Validation (Square, 100ms, 10ms)	X	9.42	78.82	19.48	10.00	25.0	± 9.6 %
		Y	6.63	76.23	16.58	 	25.0	
		Z	9.95	82.20	18.88		25.0	
10011- CAB	UMTS-FDD (WCDMA)	X	1.26	70.77	17.22	0.00	150.0	± 9.6 %
		Y	1.02	68.32	15.46		150.0	-
10010	 	Z	1.96	80.99	21.92		150.0	
10012- CAB	IEEE 802.11b WiFi 2.4 GHz (DSSS, 1 Mbps)	X	1.45	66.89	16.90	0.41	150.0	± 9.6 %
		Y	1.23	65.24	15.98		150.0	
10013-	VEEE 000 44-14/21 0 4 011	Z	1.37	68.12	18.18		150.0	
CAB	IEEE 802.11g WiFi 2.4 GHz (DSSS- OFDM, 6 Mbps)	X	5.34	67.48	17.57	1.46	150.0	± 9.6 %
		Y	4.99	67.25	17.50		150.0	
10021-	COM EDD (TDMA CHOIC)	Z	5.00	67.78	17.86		150.0	
10021- DAC	GSM-FDD (TDMA, GMSK)	X	12.77	84.95	23.28	9.39	50.0	± 9.6 %
		Y	100.00	119.15	31.42		50.0	
10023-	CDDC EDD (TDM)	Z	100.00	120.12	31.83		50.0	
DAC	GPRS-FDD (TDMA, GMSK, TN 0)	×	12.48	84.43	23.15	9.57	50.0	±9.6 %
	<u> </u>	Υ	86.81	116.95	30.93		50.0	
10024-	ODDO EDD (TDAM	Z	100.00	120.03	31.84		50.0	
DAC	GPRS-FDD (TDMA, GMSK, TN 0-1)	X	19.50	92.72	24.37	6.56	60.0	± 9.6 %
	· 	Y	100.00	115.50	28.55		60.0	
10005	EDOE EDD /TDIAL ADDIA	Ž	100.00	117.36	29.38		60.0	
10025- DAC	EDGE-FDD (TDMA, 8PSK, TN 0)	X	20.38	102.14	37.71	12.57	50.0	± 9.6 %
		Υ	13.39	98.42	37.69		50.0	
10026-	EDOE EDD (TOMA OPON THE	Z	21.48	114.30	44.00		50.0	
DAC_	EDGE-FDD (TDMA, 8PSK, TN 0-1)	X	19.45	98.14	32.99	9.56	60.0	± 9.6 %
		Y	21.29	107.30	37.11		60.0	
10027-	CPPS EDD (TDMA CMSK TNO 4 0)	Z	29.82	117.28	40.71		60.0	
DAC	GPRS-FDD (TDMA, GMSK, TN 0-1-2)	X	78.41	113.09	28.82	4.80	80.0	± 9.6 %
	 	Υ	100.00	113.99	27.00		80.0	
10028- DAC	GPRS-FDD (TDMA, GMSK, TN 0-1-2-3)	X	100.00 100.00	117.09 115.97	28.40 28.54	3.55	80.0 100.0	± 9.6 %
		Y	100.00	113.45	25.99		400.0	
		Ż	100.00	118.36			100.0	
10029-	EDGE-FDD (TDMA, 8PSK, TN 0-1-2)	X	15.82	94.16	28.18 30.58	7 00	100.0	
DAC		Y	12.96	95.82	32.14	7.80	80.0	± 9.6 %
		Z	15.83	101.85	34.64		80.0	
10030- CAA	IEEE 802.15.1 Bluetooth (GFSK, DH1)	X	30.02	99.14	25.52	5.30	80.0 70.0	± 9.6 %
		Υ	100.00	113.53	27.10		70.0	
		Ż	100.00	115.93	28.18		70.0	
10031- CAA	IEEE 802.15.1 Bluetooth (GFSK, DH3)	×	100.00	117.08	27.44	1.88	100.0	± 9.6 %
		Υ	100.00	110.43	23.19		100.0	-
						i l		

10032- CAA	IEEE 802.15.1 Bluetooth (GFSK, DH5)	Х	100.00	121.10	28.01	1.17	100.0	± 9.6 %
		Υ	100.00	109.05	21.56	_	100.0	
		Z	100.00	131.65	30.85		100.0	
10033- CAA	IEEE 802.15.1 Bluetooth (PI/4-DQPSK, DH1)	Х	15.47	91.95	25.45	5.30	70.0	± 9.6 %
		Υ	36.27	107.53	28.96		70.0	
		Z	100.00	124.57	33.43		70.0	
10034- CAA	IEEE 802.15.1 Bluetooth (PI/4-DQPSK, DH3)	Х	11.82	92.83	24.46	1.88	100.0	± 9.6 %
_		Υ	11.15	91.90	22.61		100.0	
		Z	100.00	123.85	31.14		100.0	
10035- CAA	IEEE 802.15.1 Bluetooth (PI/4-DQPSK, DH5)	Х	7.24	87.64	22.66	1.17	100.0	± 9.6 %
		Υ	4.86	82.23	19.22		100.0	_
		Z	100.00	124.65	30.94		100.0	
10036- CAA	IEEE 802.15.1 Bluetooth (8-DPSK, DH1)	×	17.25	93.92	26.14	5.30	70.0	± 9.6 %
		Υ	57.69	115.00	30.95		70.0	
		Z	100.00	124.83	33.56	_	70.0	
10037- CAA	IEEE 802.15.1 Bluetooth (8-DPSK, DH3)	Х	11.64	92.58	24.33	1.88	100.0	± 9.6 %
		Y	9.91	90.34	22.11		100.0	_
		Z	100.00	123.84	31.10		100.0	
10038- CAA	IEEE 802.15.1 Bluetooth (8-DPSK, DH5)	X	7.73	88.84	23.12	1.17	100.0	± 9.6 %
		Υ	5.20	83.43	19.73		100.0	
		Z	100.00	125.47	31.30		100.0	
10039- CAB	CDMA2000 (1xRTT, RC1)	Х	2.46	75.15	18.41	0.00	150.0	± 9.6 %
		Y	1.75	71.72	15.00		150.0	
		Ż	52.61	118.51	29.24		150.0	
10042- CAB	IS-54 / IS-136 FDD (TDMA/FDM, PI/4- DQPSK, Halfrate)	×	15.38	87.96	22.90	7.78	50.0	± 9.6 %
		Υ	100.00	114.07	28.11		50.0	
		Z	100.00	115.43	28.70		50.0	
10044- CAA	IS-91/EIA/TIA-553 FDD (FDMA, FM)	X	0.00	109.43	1.47	0.00	150.0	± 9.6 %
		Y	0.07	124.46	3.53		150.0	
		Z	0.02	127.99	9.72		150.0	
10048- CAA	DECT (TDD, TDMA/FDM, GFSK, Full Slot, 24)	Х	11.14	80.20	23.45	13.80	25.0	± 9.6 %
		Υ	18.30	92.38	25.95		25.0	
		Z	24.06	97.54	27.61		25.0	
10049- CAA	DECT (TDD, TDMA/FDM, GFSK, Double Slot, 12)	Х	11.59	82.45	22.87	10.79	40.0	± 9.6 %
		Y	24.33	97.29	26.07		40.0	
		Z	43.63	107.25	29.02		40.0	_
10056- CAA	UMTS-TDD (TD-SCDMA, 1.28 Mcps)	X	12.19	83.90	23.66	9.03	50.0	± 9.6 %
		Υ	17.95	93.68	25.97		50.0	
		Z	27.06	101.31	28.42		50.0	
10058- DAC	EDGE-FDD (TDMA, 8PSK, TN 0-1-2-3)	Х	13.09	91.03	28.81	6.55	100.0	± 9.6 %
		Υ	9.14	88.74	28.90		100.0	
		Z	10.48	93.03	30.88		100.0	
10059- CAB	IEEE 802.11b WiFi 2.4 GHz (DSSS, 2 Mbps)	Х	1.79	70.10	18.30	0.61	110.0	± 9.6 %
			4.40	67.60	17.15	 	110.0	-
<u> </u>		Υ	1.40	67.63	17.10			
		Z	1.40	71.61				
10060- CAB	IEEE 802.11b WiFi 2.4 GHz (DSSS, 5.5 Mbps)				19.81 32.46	1.30	110.0 110.0	± 9.6 %
10060-		Z	1.63	71.61	<u>1</u> 9.81	1.30	110.0	± 9.6 %

10061- CAB	IEEE 802.11b WiFi 2.4 GHz (DSSS, 11 Mbps)	X	21.19	104.59	28.93	2.04	110.0	± 9.6 %
		Y	21.01	109.32	00.57	 		
		- <u>T</u>	100.00	139.60	30.57	 -	110.0	
10062-	IEEE 802.11a/h WiFi 5 GHz (OFDM, 6	X	5.03		38.91	0.40	110.0	
CAC	Mbps)			67.18	16.84	0.49	100.0	± 9.6 %
		Y	4.72	66.99	16.78		100.0	
10063-	IEEE 200 44-7- WEE E OU COTTO	Z	4.74	67.59	17.18		100.0	
CAC	IEEE 802.11a/h WiFi 5 GHz (OFDM, 9 Mbps)	X	5.09	67.39	17.01	0.72	100.0	± 9.6 %
		Y	<u>4</u> .76	67.15	16.92		100.0	
10001		Z	4.78	67.75	17.32		100.0	
10064- CAC	IEEE 802.11a/h WiFi 5 GHz (OFDM, 12 Mbps)	X	5.47	67.77	17.28	0.86	100.0	± 9.6 %
		Y_	5.05	67.45	17.17		100.0	
		Z	5.06	67.99	17.53		100.0	
10065- _CAC	IEEE 802.11a/h WiFi 5 GHz (OFDM, 18 Mbps)	X	5.38	67.86	17.47	1.21	100.0	± 9.6 %
		Υ	4.96	67.47	17.34	 	100.0	
		Z	4.96	68.01	17.71		100.0	
10066- CAC	IEEE 802.11a/h WiFi 5 GHz (OFDM, 24 Mbps)	X	5.46	68.05	17.72	1.46	100.0	± 9.6 %
		Ŷ	5.01	67.60	17.57	 	100.0	
1-0-5		Z	5.01	68.13	17.93		100.0	-
10067- CAC	IEEE 802.11a/h WiFi 5 GHz (OFDM, 36 Mbps)	Х	5.80	68.19	18.18	2.04	100.0	± 9.6 %
		Y	5.33	67.84	18.06		100.0	<u> </u>
		Z	5.33	68.37	18.40		100.0	
10068- CAC	IEEE 802.11a/h WiFi 5 GHz (OFDM, 48 Mbps)	Х	6.00	68.72	18.61	2.55	100.0	± 9.6 %
		TY	5.43	68.06	18.37		100.0	_
		Z	5.42	68.51	18.68	 	100.0	
10069- CAC	IEEE 802.11a/h WiFi 5 GHz (OFDM, 54 Mbps)	X	6.05	68.52	18.74	2.67	100.0	± 9.6 %
		Y	5.52	68.08	18.58		100.0	
		Ż	5.50	68.55	18.89		100.0	
10071- CAB	IEEE 802.11g WiFi 2.4 GHz (DSSS/OFDM, 9 Mbps)	X	5.51	67.79	17.99	1.99	100.0	± 9.6 %
		TY	5.13	67.47	17.88		100.0	
		Z	5.14	67.98	18.23		100.0	
10072- CAB	IEEE 802.11g WiFi 2.4 GHz (DSSS/OFDM, 12 Mbps)	X	5.64	68.50	18.36	2.30	100.0	± 9.6 %
		Y	5.17	67.98	18.20		100.0	
		Z	5.18	68.52	18.56		100.0	
10073- CAB	IEEE 802.11g WiFi 2.4 GHz (DSSS/OFDM, 18 Mbps)	X	5.82	68.97	18.83	2.83	100.0	± 9.6 %
		Y	5.30	68.34	18.62		100.0	
		Z	5.31	68.89	18.99		100.0	
10074- CAB	IEEE 802.11g WiFi 2.4 GHz (DSSS/OFDM, 24 Mbps)	X	5.90	69.21	19.18	3.30	100.0	± 9.6 %
		Y	5.33	68.38	18.85		100.0	<u> </u>
		Z	5.35	68.94	19.21		100.0	
10075- CAB	IEEE 802.11g WiFi 2.4 GHz (DSSS/OFDM, 36 Mbps)	X	6.17	70.00	19.82	3.82	90.0	± 9.6 %
		Y	5.45	68.75	19.29		90.0	
		Z	5.46	69.27	19.63		90.0	
10076- CAB	IEEE 802.11g WiFi 2.4 GHz (DSSS/OFDM, 48 Mbps)	Х	6.17	69.81	19.93	4.15	90.0	± 9.6 %
		Y	5.48	68.60	19.44		90.0	
		Z	5.49	69.13	19.79		90.0	
10077- CAB	IEEE 802.11g WiFi 2.4 GHz (DSSS/OFDM, 54 Mbps)	X	6.22	69.93	20.05	4.30	90.0	± 9.6 %
							L	
	<u> </u>	Y	5.52	68.70	19.55		90.0	

10081-	CDMA2000 (1xRTT, RC3)	X	1.22	70.18	15.99	0.00	150.0	± 9.6 %
CAB			1	10.10	10.00	0.00	100.0	2 5.0 %
		Υ	0.75	65.38	11.51		150.0	
40000	10 -1110 -100 -100	Z	4.57	89.94	21.35		150.0	
10082- CAB	IS-54 / IS-136 FDD (TDMA/FDM, PI/4- DQPSK, Fullrate)	X	3.24	65.99	10.64	4.77	80.0	± 9.6 %
		Y	1.56	61.71	6.84		80.0	_
10090-	CDDC EDD (TDMA CMOK TN C 4)	Z	1.58	62.24	7.20		80.0	
DAC	GPRS-FDD (TDMA, GMSK, TN 0-4)	X	19.21	92.51	24.34	6.56	60.0	± 9.6 %
-		Y	100.00	115.60	28.62	 	60.0	
10097-	UMTS-FDD (HSDPA)	Z	100.00 1.97	117.45 68.64	29.44 16.58	0.00	60.0	1.0.6.0/
CAB			1.80			0.00	150.0	± 9.6 %
		Y Z	2.29	68.08	15.77		150.0	
10098-	UMTS-FDD (HSUPA, Subtest 2)	X	1.93	73.12 68.63	18.59 16.56	0.00	150.0 150.0	1060
CAB	- Control DD (1001 A, oublest 2)	^ Y				0.00		± 9.6 %
ļ -		Z	1.77 2.25	68.05 73.20	15.74		150.0	
10099-	EDGE-FDD (TDMA, 8PSK, TN 0-4)	X	19.33	97.96	18.63 32.93	9.56	150.0	+0.00/
DAC		^ ^	21.25			9.50	60.0	± 9.6 %
		Z	29.69	107.21 117.12	37.08	<u> </u>	60.0	
10100-	LTE-FDD (SC-FDMA, 100% RB, 20	X	3.63	72.34	40.65 17.50	0.00	60.0	. 0.00
CAE	MHz, QPSK)	^ Y	3.12			0.00	150.0	± 9.6 %
		Z	3.66	70.54	16.77	 	150.0	
10101-	LTE-FDD (SC-FDMA, 100% RB, 20	X	3.54	74.09	18.73	0.00	150.0	1000
CAE	MHz, 16-QAM)			68.64	16.46	0.00	150.0	± 9.6 %
		Y	3.22	67.66	16.03		150.0	
10102-	LTE-FDD (SC-FDMA, 100% RB, 20	Z	3.38	69.19	17.04	<u></u>	150.0	
CAE	MHz, 64-QAM)	X	3.63	68.48	16.50	0.00	150.0	± 9.6 %
		Y	3.32	67.62	16.12	<u> </u>	150.0	
10103-	LTE TOD (SC EDMA 1000/ DD 00	Z	3.47	69.03	17.07		<u>15</u> 0.0	
CAF	LTE-TDD (SC-FDMA, 100% RB, 20 MHz, QPSK)	Х	9.60	77.98	20.88	3.98	65.0	± 9.6 %
		Y	8.57	79.27	21.80		65.0	
10104-	LTE TDD (OO EDMA 4000) DD 00	Z	9.60	82.02	23.04		65.0	
CAF	LTE-TDD (SC-FDMA, 100% RB, 20 MHz, 16-QAM)	X	9.69	77.23	21.47	3.98	65.0	± 9.6 %
	 	Ÿ	8.23	77.25	21.84		65.0	
10105-	LITE TOD (CC FDMA 4000) DD co	Z	8.54	78.60	22.55		65.0	
CAF	LTE-TDD (SC-FDMA, 100% RB, 20 MHz, 64-QAM)	Х	9.05	75.93	21.18	3.98	65.0	± 9.6 %
	 	Y	7.61	75.69	21.48		65.0	
10108-	LTE-FDD (SC-FDMA, 100% RB, 10	Z	7.84	76.85	22.11		65.0	
CAF	MHz, QPSK)	Х	3.21	71.41	17.30	0.00	150.0	± 9.6 %
	 	Y	2.73	69.90	16.65		150.0	
10109-	LTE EDD (SC EDMA 4000) DD 40	Z.	3.19	73.55	18.73	<u> </u>	150.0	
CAF	LTE-FDD (SC-FDMA, 100% RB, 10 MHz, 16-QAM)	X	3.22	68.43	16.43	0.00	150.0	± 9.6 %
		Y	2.87	67.56	15.94		150.0	
10110-	TE EDD /SC EDMA 4000/ DD 7100	Z	3.05	69.41	17.13	<u> </u>	_150.0	
CAF	LTE-FDD (SC-FDMA, 100% RB, 5 MHz, QPSK)	Х	2.65	70.36	17.02	0.00	150.0	± 9.6 %
		Y	2.21	69.13	16.28		150.0	
10444	LTE EDD (OO ED) (A COST ED ES	Z	2.67	73.44	18.72		150.0	
10111- CAF	LTE-FDD (SC-FDMA, 100% RB, 5 MHz, 16-QAM)	Х	2.92	68.88	16.78	0.00	150.0	± 9.6 %
	ļ	Υ	2.58	68.46	16.21	ļ <u></u>	150.0	
		Z	2.91	71.43	17.92		150.0	

10112- CAF	LTE-FDD (SC-FDMA, 100% RB, 10	X	3.34	68.25	16.42	0.00	150.0	± 9.6 %
L CAF	MHz, 64-QAM)			1			100.0	2 3.0 /6
		Y	2.99	67.54	15.99		150.0	
10113-	LTE EDD (SC EDMA 4000) DD 5111	Z	3.16	69.26	17.10		150.0	-
CAF	LTE-FDD (SC-FDMA, 100% RB, 5 MHz, 64-QAM)	X	3.07	68.84	16.83	0.00	150.0	± 9.6 %
		Y	2.74	68.60	16.35		150.0	
10114-	JEEE 202 44 - (UE 2	Z	3.05	71.37	17.94		150.0	
CAC	IEEE 802.11n (HT Greenfield, 13.5 Mbps, BPSK)	X	5.35	67.57	16.58	0.00	150.0	± 9.6 %
		Y	5.15	67.41	16.63		150.0	
10115-	IEEE 903 44+ (UE 0 5 11 04-11	Z	5.16	67.92	16.99		150.0	
CAC	IEEE 802.11n (HT Greenfield, 81 Mbps, 16-QAM)	X	5.82	68.09	16.83	0.00	150.0	± 9.6 %
		Y	5.43	67.52	16.70		150.0	
10116-	JEEE 200 44- /UT 0	Z	5.42	67.96	17.01		150.0	
CAC	IEEE 802.11n (HT Greenfield, 135 Mbps, 64-QAM)	X	5.49	67.82	16.62	0.00	150.0	± 9.6 %
		Υ	5.24	67.61	16.66		150.0	
10117-	IEEE 902 44m (UT)	Z	5.25	68.10	17.00		150.0	
CAC	IEEE 802.11n (HT Mixed, 13.5 Mbps, BPSK)	×	5.35	67.57	16.60	0.00	150.0	± 9.6 %
		Y	5.09	67.20	16.54		150.0	
10118-	IEEE 900 44- //IEE	Z	5.11	67.72	16.91		150.0	
CAC	IEEE 802.11n (HT Mixed, 81 Mbps, 16-QAM)	X	5.80	67.95	16.77	0.00	150.0	± 9.6 %
		Υ	5.56	67.88	16.89		150.0	
10119-	IEEE OOD 44 OFFICE	Z	5.51	68.19	17.13		150.0	
CAC	IEEE 802.11n (HT Mixed, 135 Mbps, 64-QAM)	Х	5.44	67.73	16.59	0.00	150.0	± 9.6 %
		Y	5.23	67.59	16.66		150.0	-
40440		Z	5.23	68.07	17.00	-	150.0	
10140- CAE	LTE-FDD (SC-FDMA, 100% RB, 15 MHz, 16-QAM)	X	3.69	68.48	16.43	0.00	150.0	± 9.6 %
		Υ	3.35	67.62	16.03		150.0	
40.44		Ζ	3.50	69.04	16.98		150.0	
10141- CAE	LTE-FDD (SC-FDMA, 100% RB, 15 MHz, 64-QAM)	X	3.80	68.44	16.53	0.00	150.0	± 9.6 %
		Υ	3.48	67.71	16.21		150.0	
1071		Z	3.62	69.07	17.11		150.0	
10142- CAE	LTE-FDD (SC-FDMA, 100% RB, 3 MHz, QPSK)	X	2.42	70.28	16.96	0.00	150.0	± 9.6 %
		Υ	1.98	69.13	15.87		150.0	
40440		_ Z	2.62	74.97	18.94		150.0	
10143- CAE	LTE-FDD (SC-FDMA, 100% RB, 3 MHz, 16-QAM)	Х	2.82	69.59	16.86	0.00	150.0	± 9.6 %
		Y	2.44	69.14	15.79		150.0	
10144-	LTE EDD (OC ED)	Z	3.05	73.81	18.17		150.0	
CAE	LTE-FDD (SC-FDMA, 100% RB, 3 MHz, 64-QAM)	_X	2.65	67.79	15.58	0.00	150.0	± 9.6 %
	 	Υ	2.19	66.66	14.06		150.0	
10145-	LTE EDD (OC ED)	Z	2.49	69.62	15.71		150.0	
CAF	LTE-FDD (SC-FDMA, 100% RB, 1.4 MHz, QPSK)	Х	1.88	69.84	15.95	0.00	150.0	± 9.6 %
		Ÿ	1.09	64.21	10.81		150.0	
10146-	LTE EDD (OC EDMA 4000)	Z	1.55	69.54	13.53		150.0	
CAF_	LTE-FDD (SC-FDMA, 100% RB, 1.4 MHz, 16-QAM)	Х	5.08	78.70	19.31	0.00	150.0	± 9.6 %
		Υ	2.13	67.99	12.61		150.0	
10147	LTE EDD (OO EDL)	Z	4.85	77.68	16.04		150.0	
10147- CAF	LTE-FDD (SC-FDMA, 100% RB, 1.4 MHz, 64-QAM)	X	6.63	82.89	21.06	0.00	150.0	± 9.6 %
		Ŷ	2.80	71.43	14.29		150.0	
		Z	32.33	99.74				

10149- CAE	LTE-FDD (SC-FDMA, 50% RB, 20 MHz, 16-QAM)	X	3.23	68.49	16.47	0.00	150.0	± 9.6 %
		Υ	2.88	67.63	15.99		150.0	
		Z	3.06	69.48	17.18		150.0	
10150- CAE	LTE-FDD (SC-FDMA, 50% RB, 20 MHz, 64-QAM)	×	3.34	68.30	16.46	0.00	150.0	± 9.6 %
		Υ	3.00	67.60	16.04		150.0	
		Z	3.17	69.33	17.15		150.0	
10151- CAF	LTE-TDD (SC-FDMA, 50% RB, 20 MHz, QPSK)	X	9.84	79.35	21.54	3.98	65.0	± 9.6 %
		Y	9.60	82.68	23.15		65.0	
40450	LIFE TOP (OO EDIA) SOO(DD COLUL	Z	11.17	86.29	24.69	0.00	65.0	
10152- CAF	LTE-TDD (SC-FDMA, 50% RB, 20 MHz, 16-QAM)	X	9.38	77.46	21.41	3.98	65.0	± 9.6 %
	 	Y	7.87	77.55	21.64		65.0	
40450	LTE TOD (CO EDIAM EQQ DD CO MILE	Z	8.30	79.24	22.48	0.00	65.0	
10153- CAF	LTE-TDD (SC-FDMA, 50% RB, 20 MHz, 64-QAM)	X	9.69	78.02	21.96	3.98	65.0	± 9.6 %
	<u> </u>	Y	8.35	78.61	22.44		65.0	
40454	LITE EDD (OO EDLA FOX DE 40 LE)	Z	8.80	80.29	23.26		65.0	
10154- CAF	LTE-FDD (SC-FDMA, 50% RB, 10 MHz, QPSK)	Х	2.73	70.94	17.37	0.00	150.0	± 9.6 %
	 	Y	2.26	69.58	16.56		150.0	
40455	LTE EDD (OO ED) (A FOO ED)	Z	2.76	74.09	19.07		150.0	
10155- CAF	LTE-FDD (SC-FDMA, 50% RB, 10 MHz, 16-QAM)	Х	2.91	68.86	16.78	0.00	150.0	± 9.6 %
	· · · · · · · · · · · · · · · · · · ·	Y	2.59	68.48	16.23		150.0	
40450	LTE EDD (CO ED) A 500 DD 5 MI	Z	2.91	71.46	17.95		150.0	<u> </u>
10156- CAF	LTE-FDD (SC-FDMA, 50% RB, 5 MHz, QPSK)	Х	2.32	70.75	17.13	0.00	150.0	± 9.6 %
		Y	1.82	69.20	_15.59		150.0	
		Z	2.67_	76.62	19.28		150.0	
10157- CAF	LTE-FDD (SC-FDMA, 50% RB, 5 MHz, 16-QAM)	Х	2.51	68.55	15.88	0.00	150.0	±9.6 %
		Υ	2.02	67.19	14.01		150.0	,
		Z	2.51	71.43	16.23		150.0	_
10158- CAF	LTE-FDD (SC-FDMA, 50% RB, 10 MHz, 64-QAM)	X	3.07	68.88	16.86	0.00	150.0	± 9.6 %
		Y	2.74	68.67	16.40		150.0	
		Z	3.06	71.46	18.00		150.0	
10159- CAF	LTE-FDD (SC-FDMA, 50% RB, 5 MHz, 64-QAM)	Х	2.63	68.95	16.16	0.00	150.0	± 9.6 %
		Υ	2.12	67.60	14.28		150.0	
		Z	2.66	72.05	16.56		150.0	
10160- CAE	LTE-FDD (SC-FDMA, 50% RB, 15 MHz, QPSK)	×	3.07	69.70	16.85	0.00	150.0	± 9.6 %
	-	Y	2.79	69.30	16.59		150.0	
40404	LTE EDD (OO EDW) 500 DD (5100	Z	3.11	72.09	18.25	<u> </u>	150.0	_
10161- CAE	LTE-FDD (SC-FDMA, 50% RB, 15 MHz, 16-QAM)	Х	3.23	68.15	16.42	0.00	150.0	± 9.6 %
	- 	Y	2.89	67.55	15.96	ļ	150.0	ļ
10160	LTE EDD (OO EDWA 500) DD 45 1111	Z	3.08	69.40	17.13		150.0	<u> </u>
10162- CAE	LTE-FDD (SC-FDMA, 50% RB, 15 MHz, 64-QAM)	X	3.32	68.09	16.43	0.00	150.0	± 9.6 %
		Y	3.01	67.70	16.07		150.0	
10166- CAF	LTE-FDD (SC-FDMA, 50% RB, 1.4 MHz, QPSK)	Z X	3.19 4.36	69.52 71.31	17.22 20.07	3.01	150.0 150.0	± 9.6 %
<u> </u>	GI SIN	Y	2.00	70.07	40.00	 	450.0	
			3.63	70.37	19.86	ļ	150.0	 -
10167-	LTE-FDD (SC-FDMA, 50% RB, 1.4 MHz,	Z	3.95	73.18	21.42	2.24	150.0	1000
CAF	16-QAM)	X	5.89	75.08	20.88	3.01	150.0	± 9.6 %
	 	Υ	4.45	73.33	20.30		150.0	
		L Z	5.63	79.06	22.89	<u></u>	150.0	

10168- CAF	LTE-FDD (SC-FDMA, 50% RB, 1.4 MHz, 64-QAM)	X	6.40	76.88	21.92	3.01	150.0	± 9.6 %
_ <u></u>		Y	5.01	75.97	21.82		150.0	
		Z	6.77	83.15	24.88	† -	150.0	
10169- CAE	LTE-FDD (SC-FDMA, 1 RB, 20 MHz, QPSK)	X	4.60	75.35	21.65	3.01	150.0	± 9.6 %
		Υ	2.97	69.56	19.58		150.0	
		Z	3.41	73.71	21.83		150.0	
10170- CAE	LTE-FDD (SC-FDMA, 1 RB, 20 MHz, 16-QAM)	X	7.83	83.93	24.50	3.01	150.0	± 9.6 %
	 	Y	4.08	75.84	22.10		150.0	
40474	LTC CDD (OC TOL)	Z	6.92	87.94	27.06		150.0	
10171- AAE	LTE-FDD (SC-FDMA, 1 RB, 20 MHz, 64-QAM)	X	6.05	78.35	21.51	3.01	150.0	± 9.6 %
		Y	3.33	71.38	19.14		150.0	
10172-	LTE TOD (CO FDM), 4 DD, co hill	Z	4.75	79.49	22.76		150.0	
CAF	LTE-TDD (SC-FDMA, 1 RB, 20 MHz, QPSK)	X	32.12	106.34	32.04	6.02	65.0	± 9.6 %
		Υ	25.48	111.02	34.77		65.0	
10173-	LTE TOD (OO EDM)	Z	100.00	141.62	43.22		65.0	
10173- CAF	LTE-TDD (SC-FDMA, 1 RB, 20 MHz, 16-QAM)	X	26.36	98.72	28.41	6.02	65.0	± 9.6 %
<u></u>		Y	57.87	120.75	35.39		65.0	
10174-	LTE TOP (60 Spile)		100.00	131.52	37.94		65.0	
CAF	LTE-TDD (SC-FDMA, 1 RB, 20 MHz, 64-QAM)	X	22.32	94.77	26.80	6.02	65.0	± 9.6 %
		Y	36.69	110.68	32.10		65.0	
40475		Z	100.00	129.19	36.70		65.0	
10175- CAF	LTE-FDD (SC-FDMA, 1 RB, 10 MHz, QPSK)	X	4.51	74.86	21.35	3.01	150.0	± 9.6 %
 _		Υ	2.93	69.23	19.32		150.0	-
		Ž	3.36	73.27	21.52		150.0	
10176- CAF	LTE-FDD (SC-FDMA, 1 RB, 10 MHz, 16-QAM)	X	7.84	83.95	24.51	3.01	150.0	± 9.6 %
<u>_</u>		Υ	4.09	75.86	22.12		150.0	
		Z	6.94	87.99	27.08		150.0	
10177- CAH	LTE-FDD (SC-FDMA, 1 RB, 5 MHz, QPSK)	X	4.57	75.10	21.48	3.01	150.0	± 9.6 %
		Υ	2.95	69.39	19.42		150.0	
		Z	3.39	73.47	21.63		150.0	
10178- CAF	LTE-FDD (SC-FDMA, 1 RB, 5 MHz, 16-QAM)	X	7.66	83.48	24.31	3.01	150.0	± 9.6 %
		Υ	4.04	75.62	21.99		150.0	
40470	LITE FOR (SO	Z	6.81	87.55	26.90		150.0	
10179- CAF	LTE-FDD (SC-FDMA, 1 RB, 10 MHz, 64-QAM)	X	6.80	80.80	22.79	3.01	150.0	± 9.6 %
		Y	3.67	73.50	20.50		150.0	
10100	LTE EDD (OO ED)	Z	5.74	83.57	24.78		150.0	
10180- CAF	LTE-FDD (SC-FDMA, 1 RB, 5 MHz, 64- QAM)	X	6.00	78.18	21.42	3.01	150.0	± 9.6 %
		Y	3.32	71.31	19.09		150.0	
10104	LITE EDD (OO ED)	_ Z	4.73	79.37	22.69		150.0	
10181- CAE	LTE-FDD (SC-FDMA, 1 RB, 15 MHz, QPSK)	X	4.56	75.08	21.47	3.01	150.0	± 9.6 %
		7	2.95	69.37	19.41		150.0	
10182- CAE	LTE-FDD (SC-FDMA, 1 RB, 15 MHz, 16-QAM)	Z X	3.38 7.65	73.45 83.46	21.62 24.30	3.01	150.0 150.0	± 9.6 %
	TW may MAI/	Y	4.04	75.50	04.0=		4===	
	 		4.04	75.59	21.97		150.0	
10183-	LTE-FDD (SC-FDMA, 1 RB, 15 MHz,	Z X	6.79	87.50	26.88		150.0	
AAD	64-QAM)		5.99	78.15	21.41	3.01	150.0	± 9.6 %
		Y	3.31	71.28	19.08	_	150.0	
	<u> </u>	Z	4.72	79.33	22.67		150.0	

10184- CAE	LTE-FDD (SC-FDMA, 1 RB, 3 MHz, QPSK)	Х	4.58	75.13	21.50	3.01	150.0	± 9.6 %
		Υ	2.96	69.42	19.43		150.0	
	•	ż	3.40	73.51	21.65		150.0	
10185- CAE	LTE-FDD (SC-FDMA, 1 RB, 3 MHz, 16-QAM)	X	7.69	83.54	24.34	3.01	150.0	± 9.6 %
		Y	4.06	75.67	22.01		150.0	
		Z	6.84	87.64	26.93		150.0	
10186- AAE	LTE-FDD (SC-FDMA, 1 RB, 3 MHz, 64-QAM)	Х	6.02	78.23	21.44	3.01	150.0	± 9.6 %
		Υ	3.33	71.36	19.12	_	150.0	
		Z	4.75	79.45	22.72		150.0	
10187- CAF	LTE-FDD (SC-FDMA, 1 RB, 1.4 MHz, QPSK)	X	4.58	75.15	21.53	3.01	150.0	± 9.6 %
		Υ	2.97	69.47	19.50		150.0	
		z	3.41	73.59	21.73		150.0	
10188- CAF	LTE-FDD (SC-FDMA, 1 RB, 1.4 MHz, 16-QAM)	X	8.08	84.57	24.81	3.01	150.0	± 9.6 %
		Υ	4.19	76.40	22.42		150.0	
		ż	7.29	89.05	27.55		150.0	
10189- AAF	LTE-FDD (SC-FDMA, 1 RB, 1.4 MHz, 64-QAM)	X	6.22	78.86	21.77	3.01	150.0	± 9.6 %
		Υ	3.41	71.81	19.41		150.0	
		Z	4.95	80.26	23.14		150.0	
10193- CAC	IEEE 802.11n (HT Greenfield, 6.5 Mbps, BPSK)	х	4.78	66.90	16.38	0.00	150.0	± 9.6 %
		Υ	4.50	66.72	16.26		150.0	
		Z	4.53	67.38	16.70		150.0	
10194- CAC	IEEE 802.11n (HT Greenfield, 39 Mbps, 16-QAM)	X	5.00	67.31	16.48	0.00	150.0	± 9.6 %
		Y	4.67	67.04	16.39		150.0	
		Z	4.70	67.68	16.83	-	150.0	
10195- CAC	IEEE 802.11n (HT Greenfield, 65 Mbps, 64-QAM)	X	5.04	67.29	16.47	0.00	150.0	±9.6 %
		Y	4.71	67.07	16.41		150.0	
		Z	4.74	67.71	16.84		150.0	
10196- CAC	IEEE 802.11n (HT Mixed, 6.5 Mbps, BPSK)	X	4.82	67.02	16.42	0.00	150.0	± 9.6 %
		Y	4.50	66.78	16.28	i	150.0	_
		Z	4.53	67.44	16.72		150.0	
10197- CAC	IEEE 802.11n (HT Mixed, 39 Mbps, 16-QAM)	Х	5.02	67.32	16.48	0.00	150.0	± 9.6 %
		Υ	4.69	67.06	16.41	i —	150.0	
		Ζ	4.71	67.70	16.84	<u> </u>	150.0	-
10198- CAC	IEEE 802.11n (HT Mixed, 65 Mbps, 64-QAM)	Х	5.05	67.30	16.47	0.00	150.0	±9.6 %
		Y	4.71	67.09	16.42		150.0	
		Z	4.74	67.73	16.86	- -	150.0	_
10219- CAC	IEEE 802.11n (HT Mixed, 7.2 Mbps, BPSK)	X	4.77	67.05	16.40	0.00	150.0	± 9.6 %
		Υ	4.45	66.80	16.24	·	150.0	<u> </u>
		Z	4.48	67.48	16.70		150.0	
10220- CAC	IEEE 802.11n (HT Mixed, 43.3 Mbps, 16-QAM)	X	5.03	67.33	16.49	0.00	150.0	± 9.6 %
		7	4.68	67.03	16.40		150.0	
		Z	4.70	67.66	16.83		150.0	
10221- CAC	IEEE 802.11n (HT Mixed, 72.2 Mbps, 64-QAM)	X	5.05	67.25	16.47	0.00	150.0	± 9.6 %
		Υ	4.72	67.02	16.41		150.0	
		Z	4.74	67.64	16.83		150.0	_
10222- CAC	IEEE 802.11n (HT Mixed, 15 Mbps, BPSK)	Х	5.34	67.61	16.61	0.00	150.0	± 9.6 %
		177		07.04	40.54	 	+	
		Y	5.07	67.21	16.54	1	150.0	

CAC QAM) Y 5.00 67.9 16.7 0.00 150.0 ±9.6 % V 5.40 67.9 17.05 150.0 ±9.6 % LEEE 802.11n (HT Mixed, 150 Mbps, 64- X 5.41 67.78 16.61 0.00 150.0 ±9.6 % V 5.41 67.78 16.61 0.00 150.0 ±9.6 % V 5.41 67.78 16.61 0.00 150.0 ±9.6 % V 2 5.43 67.85 16.89 15.96 0.00 150.0 ±9.5 % LTE-TDD (HSPA+) X 3.05 66.58 15.96 0.00 150.0 ±9.5 % V 2 7.6 66.58 15.96 0.00 150.0 ±9.5 % V 2 7.6 66.58 15.96 0.00 150.0 ±9.5 % V 2 7.6 66.58 15.96 0.00 150.0 ±9.5 % V 2 7.6 66.58 15.96 0.00 150.0 ±9.5 % LTE-TDD (SC-FDMA, 1 RB, 1.4 MHz, X 27.23 99.40 28.99 6.02 65.0 ±9.6 % LTE-TDD (SC-FDMA, 1 RB, 1.4 MHz, X 22.47 95.04 28.98 6.02 65.0 ±9.6 % LTE-TDD (SC-FDMA, 1 RB, 1.4 MHz, X 21.85 94.77 32.30 6.02 65.0 ±9.6 % LTE-TDD (SC-FDMA, 1 RB, 3.4 MHz, X 21.85 94.77 32.30 6.02 65.0 ±9.6 % LTE-TDD (SC-FDMA, 1 RB, 3 MHz, 16- X 26.35 98.70 28.41 6.02 65.0 ±9.6 % LTE-TDD (SC-FDMA, 1 RB, 3 MHz, 64- X 21.85 94.77 28.30 6.02 65.0 ±9.6 % LTE-TDD (SC-FDMA, 1 RB, 3 MHz, 64- X 21.85 94.77 28.30 6.02 65.0 ±9.6 % LTE-TDD (SC-FDMA, 1 RB, 3 MHz, 64- X 21.85 94.77 28.30 6.02 65.0 ±9.6 % LTE-TDD (SC-FDMA, 1 RB, 3 MHz, 64- X 21.85 94.77 28.30 6.02 65.0 ±9.6 % LTE-TDD (SC-FDMA, 1 RB, 3 MHz, 64- X 21.85 94.77 28.30 6.02 65.0 ±9.6 % LTE-TDD (SC-FDMA, 1 RB, 3 MHz, 64- X 21.85 94.77 28.30 6.02 65.0 ±9.6 % LTE-TDD (SC-FDMA, 1 RB, 5 MHz, 64- X 21.87 94.97 28.41 6.02 65.0 ±9.6 % LTE-TDD (SC-FDMA, 1 RB, 5 MHz, 64- X 21.87 94.90 28.41 6.02 65.0 ±9.6 % LTE-TDD (SC-FDMA, 1 RB, 5 MHz, 64- X 21.87 94.90 28.41 6.02 65.0 ±9.6 % LTE-TDD (SC-FDMA, 1 RB, 10 MHz, X 29.56 105.04 31.84 6.02 65.0 ±9.6 % LTE-TDD (SC-FDMA, 1 RB, 10 MHz, X 29.85 105.04 31.84 6.02 65.0 ±9.6 % LTE-TDD (SC-FDMA, 1 RB, 10 MHz, X 29.85 105.04 31.84 6.02 65.0 ±9.6 % LTE-TDD (SC-FDMA, 1 RB, 10 MHz, X 29.85 105.04 31.84 6.02 65.0 ±9.6 % LTE-TDD (SC-FDMA, 1 RB, 10 MHz, X 29.85 105.04 31.84 6.02 65.0 ±9.6 % LTE-TDD (SC-FDMA, 1 RB, 10 MHz, X 29.85 105.04 31.84 6.02 65.0 ±9.6 % LTE-TDD (SC-FDMA, 1 RB, 10 MHz, X 29.85 105.04 31.84 6.02 65.0 ±9.6 % LTE-TDD (SC-FDMA, 1 RB, 10 MHz, X 29.85 105.04 31	10223-	1555 000 44 (1)50				_			
10224- IEEE 802.11n (HT Mixed, 150 Mbps, 64		IEEE 802.11n (HT Mixed, 90 Mbps, 16-QAM)		5.70	67.79	16.71	0.00	150.0	± 9.6 %
10224-						16.73		150.0	
10226- CAC CAM	10224	IEEE 000 44 - 0 IEEE			67.99	17.05		150.0	
10225- LTE-TDD (SC-FDMA, 1 RB, 3 MHz, 16- LTE-TDD (SC-FDMA, 1 RB, 3 MHz, 2 days LTE-TDD (SC-FDMA, 1 RB, 3 MHz, 3 days LTE-TDD (SC-FDMA, 1 RB, 3 MHz, 3 days LTE-TDD (SC-FDMA, 1 RB, 3 MHz, 3 days LTE-TDD (SC-FDMA, 1 RB, 3 MHz, 3 days LTE-TDD (SC-FDMA, 1 RB, 3 MHz, 3 days LTE-TDD (SC-FDMA, 1 RB, 3 MHz, 3 days LTE-TDD (SC-FDMA, 1 RB, 3 MHz, 3 days LTE-TDD (SC-FDMA, 1 RB, 3 MHz, 3 days LTE-TDD (SC-FDMA, 1 RB, 3 MHz, 3 days LTE-TDD (SC-FDMA, 1 RB, 3 MHz, 2 days LTE-TDD (SC-FDMA, 1 RB, 3 MHz, 2 days LTE-TDD (SC-FDMA, 1 RB, 3 MHz, 2 days LTE-TDD (SC-FDMA, 1 RB, 3 MHz, 2 days LTE-TDD (SC-FDMA, 1 RB, 3 MHz, 2 days LTE-TDD (SC-FDMA, 1 RB, 3 MHz, 4 days LTE-TDD (SC-FDMA, 1 RB, 5 MHz, 4 days LTE-TDD (SC-FDMA, 1 RB, 5 MHz, 4 days LTE-TDD (SC-FDMA, 1 RB, 5 MHz, 4 days LTE-TDD (SC-FDMA, 1 RB, 5 MHz, 4 days LTE-TDD (SC-FDMA, 1 RB, 5 MHz, 4 days LTE-TDD (SC-FDMA, 1 RB, 5 MHz, 4 days LTE-TDD (SC-FDMA, 1 RB, 5 MHz, 4 days LTE-TDD (SC-FDMA, 1 RB, 5 MHz, 4 days LTE-TDD (SC-FDMA, 1 RB, 5 MHz, 2 days LTE-TDD (SC-FDMA, 1 RB, 5 MHz, 2 days LTE-TDD (SC-FDMA, 1 RB, 5 MHz, 2 days LTE-TDD (SC-FDMA, 1 RB, 5 MHz, 2 days lte-TDD (SC-FDMA, 1 RB, 5 MHz, 2 days lte-TDD (SC-FDMA, 1 RB, 5 MHz, 2 days lte-TDD (SC-FDMA, 1 RB, 5 MHz, 2 days lte-TDD (SC-FDMA, 1 RB, 5 MHz, 2 days lte-TDD (SC-FDMA, 1 RB, 5 MHz, 2 days lte-TDD (SC-FDMA, 1 RB, 5 MHz, 2 days lte-TDD (SC-FDMA, 1 RB, 5 MHz, 2 days		QAM) (HT Mixed, 150 Mbps, 64-				16.61	0.00		± 9.6 %
10226- UMTS-FDD (HSPA+) X 3.05 66.58 15.96 0.00 150.0 ± 9.6 %								150.0	
10226- CAB SMIS-FLD (RSPAF) X 3.05 66.58 15.96 0.00 150.0 ±9.6 %	10225	LIMITO EDD (LICE)				16.89		150.0	
TO To To To To To To To		UMTS-FDD (HSPA+)					0.00		± 9.6 %
10226- CAA								150.0	
CAA 16-GAM) A 27-33 99-40 28-89 6.02 65.0 ±9.6 % 10227-CAA LTE-TDD (SC-FDMA, 1 RB, 1.4 MHz, CAA) Y 65.75 123.32 36.14 65.0 10227-CAA LTE-TDD (SC-FDMA, 1 RB, 1.4 MHz, CAA) X 22.47 95.04 26.98 6.02 65.0 ±9.6 % 10228-CAA LTE-TDD (SC-FDMA, 1 RB, 1.4 MHz, CAA) X 31.92 106.77 32.30 6.02 65.0 ±9.6 % 10229-CAA LTE-TDD (SC-FDMA, 1 RB, 3 MHz, 16- X 21.00.00 141.33 43.09 65.0 ±9.6 % 10229-LTE-TDD (SC-FDMA, 1 RB, 3 MHz, 16- X 26.35 98.70 28.41 6.02 65.0 ±9.6 % 10230-LTE-TDD (SC-FDMA, 1 RB, 3 MHz, 64- X 21.00.00 131.51 37.95 65.0 ±9.6 % 10231-CAC QRSK) Y 46.94 115.04 33.28 65.0 ±9.6 % 10232-CAC LTE-TDD (SC-FDMA, 1 RB, 5 MHz, 64- X 21.00.00 131.51 37.95 65.0	10006	LTE TOD (OO FOLK) 4 DD 4 1 DD				16.33		150.0	
10227- CAA						L	6.02	65.0	± 9.6 %
10227- CAA 64-QAM) Y 52,29 117,11 33.90 65.0 ±9.6 % I0228- CAA QRM) Y 52,29 117,11 33.90 65.0 65.0 Z 100.00 129.21 36.75 65.0 ETE-TDD (SC-FDMA, 1 RB, 1.4 MHz, X 31.92 106.77 32.30 6.02 65.0 ±9.6 % Y 44.47 122.64 38.05 65.0 I0229- CAC QRM) ITE-TDD (SC-FDMA, 1 RB, 3 MHz, 16- X 26.35 98.70 28.41 6.02 65.0 ±9.6 % I0230- CAC QAM) ITE-TDD (SC-FDMA, 1 RB, 3 MHz, 64- X 21.85 94.47 26.74 6.02 65.0 ±9.6 % Y 46.94 115.04 33.28 65.0 ITE-TDD (SC-FDMA, 1 RB, 3 MHz, 64- X 21.85 94.47 26.74 6.02 65.0 ±9.6 % ITE-TDD (SC-FDMA, 1 RB, 3 MHz, 64- X 21.85 94.47 26.74 6.02 65.0 ±9.6 % ITE-TDD (SC-FDMA, 1 RB, 3 MHz, 64- X 21.85 94.47 26.74 6.02 65.0 ±9.6 % ITE-TDD (SC-FDMA, 1 RB, 3 MHz, 64- X 21.85 94.47 26.74 6.02 65.0 ±9.6 % ITE-TDD (SC-FDMA, 1 RB, 3 MHz, 64- X 21.85 94.47 26.74 6.02 65.0 ±9.6 % ITE-TDD (SC-FDMA, 1 RB, 5 MHz, 64- X 26.35 98.70 28.41 6.02 65.0 ±9.6 % ITE-TDD (SC-FDMA, 1 RB, 5 MHz, 64- X 26.35 98.70 28.41 6.02 65.0 ±9.6 % ITE-TDD (SC-FDMA, 1 RB, 5 MHz, 64- X 21.87 94.50 33.29 66.0 65.0 ±9.6 % ITE-TDD (SC-FDMA, 1 RB, 5 MHz, 64- X 21.87 94.50 33.29 66.0 65.0 ±9.6 % ITE-TDD (SC-FDMA, 1 RB, 5 MHz, 64- X 21.87 94.50 33.29 66.0 65.0 ±9.6 % ITE-TDD (SC-FDMA, 1 RB, 5 MHz, 64- X 21.87 94.50 33.29 66.0 65.0 ±9.6 % IDE TTE-TDD (SC-FDMA, 1 RB, 5 MHz, 64- X 21.87 94.50 33.29 66.0 65.0 ±9.6 % IDE TTE-TDD (SC-FDMA, 1 RB, 5 MHz, 64- X 21.87 94.50 33.29 66.0 65.0 ±9.6 % IDE TTE-TDD (SC-FDMA, 1 RB, 10 MHz, X 29.56 105.04 31.64 6.02 65.0 ±9.6 % IDE TTE-TDD (SC-FDMA, 1 RB, 10 MHz, X 29.89 98.75 28.42 6.02 65.0 ±9.6 % IDE TTE-TDD (SC-FDMA, 1 RB, 10 MHz, X 21.99 94.57 26.77 6.02 65.0 ±9.6 % IDE TTE-TDD (SC-FDMA, 1 RB, 10 MHz, X 21.99 94.57 26.77 6.02 65.0 ±9.6 % IDE TTE-TDD (SC-FDMA, 1 RB, 10 MHz, X 21.99 94.57 26.77 6.02 65.0 ±9.6 % IDE TTE-TDD (SC-FDMA, 1 RB, 10 MHz, X 21.99 94.57 26.77 6.02 65.0 ±9.6 % IDE TTE-TDD (SC-FDMA, 1 RB, 10 MHz, X 21.99 94.57 26.77 6.02 65.0 ±9.6 % IDE TTE-TDD (SC-FDMA, 1 RB, 10 MHz, X 21.99 94.57 26.77 6.02 65.0 ±9.6 % IDE TTE-TDD (SC-FDMA, 1 RB, 10 MHz, X 21.99 94.57 26.77 6.0						36.14		65.0	
CAA 64-QAM) A 22-H SOUR 20-98 6.02 65.0 ± 9.6 % 10228-CAA LTE-TDD (SC-FDMA, 1 RB, 1.4 MHz, QPSK) Z 100.00 129.24 38.75 65.0 ± 9.6 % CAA CPSK) Y 44.47 122.64 38.05 65.0 ± 9.6 % 10229-CAC LTE-TDD (SC-FDMA, 1 RB, 3 MHz, 16- X 26.35 98.70 28.41 6.02 65.0 ± 9.6 % 10230-CAC LTE-TDD (SC-FDMA, 1 RB, 3 MHz, 64- X 21.00.00 131.51 37.95 65.0 ± 9.6 % 10231-CAC LTE-TDD (SC-FDMA, 1 RB, 3 MHz, 64- X 21.00.00 129.06 38.65 65.0 ± 9.6 % 10231-CAC LTE-TDD (SC-FDMA, 1 RB, 3 MHz, 64- X 21.00.00 129.06 38.65 65.0 ± 9.6 % 10231-CAC OPSK) X 30.80 105.98 32.00 60.0 ± 9.6 % 10232-CAE LTE-TDD (SC-FDMA, 1 RB, 5 MHz, 16- X 22.53 98.70 28.41 6.02 65.0<	10007	LTE TOP (SO FOLK)			<u>131</u> .74	38.09		65.0	
10228- LTE-TDD (SC-FDMA, 1 RB, 1.4 MHz, X 31.92 106.77 32.30 6.02 65.0 ± 9.6 % Y 44.47 122.64 38.05 65.0 ± 9.6 % CAC DAM) CAC DAM) CAC DAM CAC			<u>L.</u> .			26.98	6.02	65.0	± 9.6 %
10228- CAA OPSK CAB						33.90		65.0	
The fibro (sc-fdma, 1 RB, 1.4 MHz, CA)	40000	LTE TOP (OO EDIV				36.75			
10229- LTE-TDD (SC-FDMA, 1 RB, 3 MHz, 16- X 26.35 98.70 28.41 6.02 65.0 ±9.6 %		QPSK)			106.77	32.30	6.02		± 9.6 %
10229- LTE-TDD (SC-FDMA, 1 RB, 3 MHz, 16- X 26.35 98.70 28.41 6.02 65.0 ± 9.6 %					122.64	38.05		65.0	
CAC CAC CAM	4000			100.00	141.33	43.09			
10230- LTE-TDD (SC-FDMA, 1 RB, 3 MHz, 64- X 21.85 94.47 26.74 6.02 65.0 ± 9.6 %		LTE-TDD (SC-FDMA, 1 RB, 3 MHz, 16- QAM)		26.35	98.70	28.41	6.02		± 9.6 %
TOZ30- CAC	·		Y	58.00	120.78	35.41		65.0	
10230- CAC QAM) CSC-FDMA, 1 RB, 3 MHz, 64- X 21.85 94.47 26.74 6.02 65.0 ±9.6 % Y 46.94 115.04 33.28 65.0 10231- CAC QPSK) Y 40.00 129.06 36.65 65.0 105.98 32.00 6.02 65.0 ±9.6 % Y 40.17 120.41 37.37 65.0 10232- CAE QAM) Y 40.17 120.41 37.37 65.0 10232- CAE QAM) Y 40.17 120.41 37.37 65.0 10233- CAE QAM) Y 46.92 115.05 33.29 65.0 10233- CAE QPSK) Y 46.92 115.05 33.29 65.0 10233- CAE QAM) Y 46.92 115.05 33.29 65.0 10233- CAE QPSK) Y 36.79 118.36 36.70 65.0 10233- CAE QPSK) Y 36.79 118.36 36.70 65.0 10233- CAE LTE-TDD (SC-FDMA, 1 RB, 5 MHz, X 29.56 105.04 31.64 6.02 65.0 ±9.6 % 10233- CAE QPSK) Y 36.79 118.36 36.70 65.0 10233- CAE QPSK) Y 36.79 118.36 36.70 65.0 10233- CAE LTE-TDD (SC-FDMA, 1 RB, 10 MHz, X 26.39 98.75 28.42 6.02 65.0 ±9.6 % 10233- CAE 16-QAM) Y 58.45 120.95 35.45 65.0 10233- CAE 16-QAM) Y 58.45 120.95 35.45 65.0 10233- CAE 16-QAM) Y 47.66 115.29 33.34 65.0 10233- CAE 16-QAM) Y 47.66 115.29 33.34 65.0 10233- CAE LTE-TDD (SC-FDMA, 1 RB, 10 MHz, X 21.98 34.57 28.77 6.02 65.0 ±9.6 % 10233- CAE LTE-TDD (SC-FDMA, 1 RB, 10 MHz, X 21.98 34.57 28.77 6.02 65.0 ±9.6 % 10233- CAE LTE-TDD (SC-FDMA, 1 RB, 10 MHz, X 21.98 34.57 28.77 6.02 65.0 ±9.6 % 10233- CAE LTE-TDD (SC-FDMA, 1 RB, 10 MHz, X 21.98 34.57 28.77 6.02 65.0 ±9.6 % 10233- CAE LTE-TDD (SC-FDMA, 1 RB, 10 MHz, X 21.98 34.57 28.77 6.02 65.0 ±9.6 % 10233- CAE LTE-TDD (SC-FDMA, 1 RB, 10 MHz, X 21.98 34.57 28.77 6.02 65.0 ±9.6 % 10233- CAE LTE-TDD (SC-FDMA, 1 RB, 10 MHz, X 21.98 34.57 28.77 6.02 65.0 ±9.6 % 10233- CAE LTE-TDD (SC-FDMA, 1 RB, 10 MHz, X 21.98 34.57 28.77 6.02 65.0 ±9.6 % 10233- CAE LTE-TDD (SC-FDMA, 1 RB, 10 MHz, X 21.98 34.57 28.77 6.02 65.0 ±9.6 % 10233- CAE LTE-TDD (SC-FDMA, 1 RB, 10 MHz, X 21.98 34.57 28.77 6.02 65.0 ±9.6 % 10233- CAE LTE-TDD (SC-FDMA, 1 RB, 10 MHz, X 21.98 34.57 28.77 6.02 65.0 ±9.6 % 10233- CAE LTE-TDD (SC-FDMA, 1 RB, 10 MHz, X 21.98 34.57 28.77 6.02 65.0 ±9.6 % 10233- CAE LTE-TDD (SC-FDMA, 1 RB, 10 MHz, X 21.98 34.57 28.41 6.02 65.0 ±9.6 % 10233- CAE LTE-TDD (SC-FDMA, 1 RB, 10 MHz, X 21.98 34.57 28.41 6.02 65.0 ±9.6			Z	100.00			 		
10231- LTE-TDD (SC-FDMA, 1 RB, 3 MHz, CAE LTE-TDD (SC-FDMA, 1 RB, 5 MHz, 16- Z 100.00 141.17 42.97 65.0 ± 9.6 %							6.02		± 9.6 %
10231- LTE-TDD (SC-FDMA, 1 RB, 3 MHz, CAE LTE-TDD (SC-FDMA, 1 RB, 5 MHz, 16- Z 100.00 141.17 42.97 65.0 ± 9.6 %			Y	46.94	115.04	33 28	_	65.0	_
10231- CAC QPSK) Te-TDD (SC-FDMA, 1 RB, 3 MHz, QPSK) Y 40.17 120.41 37.37 65.0 10.00 141.17 42.97 65.0 10.00 141.17 42.97 65.0 10.00 141.17 42.97 65.0 10.00 141.17 42.97 65.0 10.00 141.17 42.97 65.0 10.00 141.17 42.97 65.0 10.00 141.17 42.97 65.0 10.00 141.17 42.97 65.0 10.00 141.17 42.97 65.0 10.00 141.17 42.97 65.0 10.00 141.17 42.97 65.0 10.00 141.17 42.97 65.0 10.00 141.15 37.95 65.0 10.00 141.15 37.95 65.0 10.00 141.15 37.95 65.0 10.00 141.15 37.95 65.0 10.00 140.00 1			Z						
10232- LTE-TDD (SC-FDMA, 1 RB, 5 MHz, 16- X 26.35 98.70 28.41 6.02 65.0 ± 9.6 %		LTE-TDD (SC-FDMA, 1 RB, 3 MHz, QPSK)					6.02		± 9.6 %
10232- LTE-TDD (SC-FDMA, 1 RB, 5 MHz, 16- X 26.35 98.70 28.41 6.02 65.0 ± 9.6 %			Ÿ	40.17	120 41	37.37		65.0	
10232- LTE-TDD (SC-FDMA, 1 RB, 5 MHz, 16- X 26.35 98.70 28.41 6.02 65.0 ± 9.6 %			Z						
Total							6.02		± 9.6 %
Total			Υ	58.02	120.80	35.41		65.0	
10233- CAE QAM CAE CAE CAE QAM CAE C									
Terror T		LTE-TDD (SC-FDMA, 1 RB, 5 MHz, 64-QAM)					6.02		± 9.6 %
Terror T			Υ	46.92	115.05	33 29		65.0	
Tight Tigh			Z						
Te-ton T							6.02		± 9.6 %
Te-ton T			Υ	36.79	118.36	36.70		65.0	
10235- CAE 16-QAM 1 RB, 10 MHz, X 26.39 98.75 28.42 6.02 65.0 ± 9.6 %			Z						
10236- LTE-TDD (SC-FDMA, 1 RB, 10 MHz, 64-QAM)							6.02		± 9.6 %
10236- LTE-TDD (SC-FDMA, 1 RB, 10 MHz, CAE CAE			Υ	58.45	120.95	35,45		65.0	
10236- CAE LTE-TDD (SC-FDMA, 1 RB, 10 MHz, 64-QAM) Y 47.66 I 15.29 33.34 65.0 Z 100.00 129.02 36.63 65.0 LTE-TDD (SC-FDMA, 1 RB, 10 MHz, QPSK) Y 40.73 I 20.72 I 100.00 Y 40.73 I 20.72 I 100.00 I 20.72 I 100.00 I 100.0	<u>-</u>		Z						
10237- LTE-TDD (SC-FDMA, 1 RB, 10 MHz, QPSK) Y 40.73 120.72 37.45 65.0 ± 9.6 %							6.02		± 9.6 %
Te-ton (SC-FDMA, 1 RB, 10 MHz, CAE LTE-ton (SC-FDMA, 1 RB, 10 MHz, QPSK) X 31.07 106.17 32.05 6.02 65.0 ± 9.6 %				47.66	115.29	33.34		65.0	
10237- CAE QPSK)	4000=			100.00					
Te-today Te-today				31.07			6.02		± 9.6 %
Te-today Te-today			Y	40.73	120.72	37.45		65 O	
10238- LTE-TDD (SC-FDMA, 1 RB, 15 MHz, X 26.36 98.72 28.41 6.02 65.0 ± 9.6 % Y 58.07 120.83 35.42 65.0									
							6.02		± 9.6 %
			Y	58.07	120.83	35.42		65.0	
			ż	100.00	131.54	37.95		65.0	

10239- CAE	LTE-TDD (SC-FDMA, 1 RB, 15 MHz, 64-QAM)	Х	21.89	94.52	26.76	6.02	65.0	± 9.6 %
•	<u> </u>	Υ	46.90	115.06	33.29		65.0	
		Z	100.00	129.10	36.67		65.0	
10240- CAE	LTE-TDD (SC-FDMA, 1 RB, 15 MHz, QPSK)	X	31.00	106.13	32.04	6.02	65.0	±9.6 %
		Υ	40.53	120.63	37.43		65.0	
_		Z	100.00	141.21	42.99		65.0	
10241- CAA	LTE-TDD (SC-FDMA, 50% RB, 1.4 MHz, 16-QAM)	Х	15.20	88.40	27.99	6.98	65.0	± 9.6 %
		Υ	11.69	87.73	28.05		65.0	
_		Z	16.07	96.04	31.20		65.0	
10242- CAA	LTE-TDD (SC-FDMA, 50% RB, 1.4 MHz, 64-QAM)	Х	14.49	87.29	27.50	6.98	65.0	± 9.6 %
		Υ	10.22	84.78	26.83		65.0	
		Z	15.79	95.59	30.95		65.0	
10243- CAA	LTE-TDD (SC-FDMA, 50% RB, 1.4 MHz, QPSK)	Х	12.40	86.09	27.90	6.98	65.0	± 9.6 %
		Ÿ	8.19	81.47	26.43		65.0	
		Z	9.24	85.48	28.29		65.0	
10244- CAC	LTE-TDD (SC-FDMA, 50% RB, 3 MHz, 16-QAM)	×	11.54	82.02	22.22	3.98	65.0	± 9.6 %
		Υ	9.48	81.46	20.89		65.0	
		Z	12.71	86.40	22.44		65.0	
10245- CAC	LTE-TDD (SC-FDMA, 50% RB, 3 MHz, 64-QAM)	X	11.44	81.67	22.06	3.98	65.0	± 9.6 %
		Y	9.07	80.51	20.47		65.0	
		Z	11.70	84.81	21.83		65.0	
10246- CAÇ	LTE-TDD (SC-FDMA, 50% RB, 3 MHz, QPSK)	X	10.31	82.48	22.10	3.98	65.0	±9.6 %
		Υ	9.63	84.19	21.69		65.0	
		Z	14.42	91.22	24.11		65.0	
10247- CAE	LTE-TDD (SC-FDMA, 50% RB, 5 MHz, 16-QAM)	Х	9.10	78.58	21.15	3.98	65.0	± 9.6 %
		Υ	7.30	77.79	20.02		65.0	
		Z	8.19	80.29	21.02		65.0	
10248- _CAE	LTE-TDD (SC-FDMA, 50% RB, 5 MHz, 64-QAM)	Х	9.13	78.20	21.01	3.98	65.0	± 9.6 %
		Υ	7.16	77.02	19.70		65.0	
		Z	7.86	79.17	20.57		65.0	
10249- CAE	LTE-TDD (SC-FDMA, 50% RB, 5 MHz, QPSK)	X	10.61	82.90	22.61	3.98	65.0	± 9.6 %
		Y	11.92	88.38	24.07		65.0	-
		Z	18.47	96.60	26.87	_	65.0	
10250- CAE	LTE-TDD (SC-FDMA, 50% RB, 10 MHz, 16-QAM)	Х	9.67	79.53	22.36	3.98	65.0	± 9.6 %
		Y	8.55	80.92	22.90	L	65.0	
		Z	9.43	83.45	23.99	<u> </u>	65.0	
10251- CAE	LTE-TDD (SC-FDMA, 50% RB, 10 MHz, 64-QAM)	X	9.25	77.73	21.44	3.98	65.0	± 9.6 %
		Y	7.81	78.08	21.44		65.0	
		Z	8.39	80.07	22.34		65.0	
10252- CAE	LTE-TDD (SC-FDMA, 50% RB, 10 MHz, QPSK)	Х	10.35	81.73	22.54	3.98	65.0	± 9.6 %
		Υ	11.25	87.35	24.73		65.0	
	<u> </u>	Z	14.90	93.35	26.99		65.0	
10253- CAE	LTE-TDD (SC-FDMA, 50% RB, 15 MHz, 16-QAM)	Х	9.18	77.01	21.32	3.98	65.0	± 9.6 %
		Y	7.67	76.96	21.38		65.0	
		Z	8.07	78.58	22.18		65.0	
10254- CAE	LTE-TDD (SC-FDMA, 50% RB, 15 MHz, 64-QAM)	X	9.51	77.59	21.83	3.98	65.0	± 9.6 %
		Y	8.12	77.94	22.10	 	65.0	
		Ž	8.53	79.55	22.87			1

10256- CAA 10257- CAA 10258- CAA 10259- CAC 10260- CAC 10261- CAC 10262- CAE 10263- CAE 10264- CAE	LTE-TDD (SC-FDMA, 50% RB, 15 MHz, QPSK) LTE-TDD (SC-FDMA, 100% RB, 1.4 MHz, 16-QAM) LTE-TDD (SC-FDMA, 100% RB, 1.4 MHz, 64-QAM) LTE-TDD (SC-FDMA, 100% RB, 1.4 MHz, QPSK) LTE-TDD (SC-FDMA, 100% RB, 3 MHz, 16-QAM) LTE-TDD (SC-FDMA, 100% RB, 3 MHz, QPSK) LTE-TDD (SC-FDMA, 100% RB, 3 MHz, QPSK)	X Y Z X Y Z X Y Z X Y Z X Y Z X Y Z X Y Z X Y Z X	9.66 9.21 10.61 11.12 7.30 8.86 11.03 6.90 8.00 10.01 6.80 8.78 9.31 7.80 8.71 9.35 7.74 8.53 10.28 10.92 15.27 9.66	79.25 82.22 85.65 81.22 76.74 79.77 80.77 75.55 77.93 81.84 78.08 82.35 78.82 78.97 81.52 78.65 78.54 80.86 82.11 86.93 93.62	21.74 23.19 24.67 21.37 18.05 18.95 21.15 17.47 18.14 21.51 18.61 20.16 21.54 21.06 22.11 21.50 20.90 21.86 22.51 24.01	3.98 3.98 3.98 3.98 3.98	65.0 65.0 65.0 65.0 65.0 65.0 65.0 65.0	± 9.6 % ± 9.6 % ± 9.6 % ± 9.6 % ± 9.6 %
10257- CAA 10258- CAA 10259- CAC 10260- CAC 10261- CAC 10262- CAE 10263- CAE 10264- CAE	MHz, 16-QAM) LTE-TDD (SC-FDMA, 100% RB, 1.4 MHz, 64-QAM) LTE-TDD (SC-FDMA, 100% RB, 1.4 MHz, QPSK) LTE-TDD (SC-FDMA, 100% RB, 3 MHz, 16-QAM) LTE-TDD (SC-FDMA, 100% RB, 3 MHz, 64-QAM) LTE-TDD (SC-FDMA, 100% RB, 3 MHz, QPSK) LTE-TDD (SC-FDMA, 100% RB, 3 MHz, QPSK)	Z	10.61 11.12 7.30 8.86 11.03 6.90 8.00 10.01 6.80 8.78 9.31 7.80 8.71 9.35 7.74 8.53 10.28	85.65 81.22 76.74 79.77 80.77 75.55 77.93 81.84 78.08 82.35 78.82 78.97 81.52 78.65 78.54 80.86 82.11	24.67 21.37 18.05 18.95 21.15 17.47 18.14 21.51 18.61 20.16 21.54 21.06 22.11 21.50 20.90 21.86 22.51	3.98	65.0 65.0 65.0 65.0 65.0 65.0 65.0 65.0	± 9.6 % ± 9.6 % ± 9.6 %
10257- CAA 10258- CAA 10259- CAC 10260- CAC 10261- CAC 10262- CAE 10263- CAE 10264- CAE	MHz, 16-QAM) LTE-TDD (SC-FDMA, 100% RB, 1.4 MHz, 64-QAM) LTE-TDD (SC-FDMA, 100% RB, 1.4 MHz, QPSK) LTE-TDD (SC-FDMA, 100% RB, 3 MHz, 16-QAM) LTE-TDD (SC-FDMA, 100% RB, 3 MHz, 64-QAM) LTE-TDD (SC-FDMA, 100% RB, 3 MHz, QPSK) LTE-TDD (SC-FDMA, 100% RB, 3 MHz, QPSK)	X	7.30 8.86 11.03 6.90 8.00 10.01 6.80 8.78 9.31 7.80 8.71 9.35 7.74 8.53 10.28	81.22 76.74 79.77 80.77 75.55 77.93 81.84 78.08 82.35 78.82 78.97 81.52 78.65 78.54 80.86 82.11 86.93 93.62	21.37 18.05 18.95 21.15 17.47 18.14 21.51 18.61 20.16 21.54 21.06 22.11 21.50 20.90 21.86 22.51 24.01	3.98	65.0 65.0 65.0 65.0 65.0 65.0 65.0 65.0	± 9.6 % ± 9.6 % ± 9.6 %
10257- CAA 10258- CAA 10259- CAC 10260- CAC 10261- CAC 10262- CAE 10263- CAE 10264- CAE	MHz, 16-QAM) LTE-TDD (SC-FDMA, 100% RB, 1.4 MHz, 64-QAM) LTE-TDD (SC-FDMA, 100% RB, 1.4 MHz, QPSK) LTE-TDD (SC-FDMA, 100% RB, 3 MHz, 16-QAM) LTE-TDD (SC-FDMA, 100% RB, 3 MHz, 64-QAM) LTE-TDD (SC-FDMA, 100% RB, 3 MHz, QPSK) LTE-TDD (SC-FDMA, 100% RB, 3 MHz, QPSK)	Y Z X Y Z X Y Z X Y Z X X Y Z X X X Y Z X X X Y Z X X X Y Z X X X Y Z X X X X	7.30 8.86 11.03 6.90 8.00 10.01 6.80 8.78 9.31 7.80 8.71 9.35 7.74 8.53 10.28	76.74 79.77 80.77 75.55 77.93 81.84 78.08 82.35 78.82 78.97 81.52 78.65 78.54 80.86 82.11 86.93 93.62	18.05 18.95 21.15 17.47 18.14 21.51 18.61 20.16 21.54 21.06 22.11 21.50 20.90 21.86 22.51	3.98	65.0 65.0 65.0 65.0 65.0 65.0 65.0 65.0	± 9.6 % ± 9.6 % ± 9.6 %
10258- CAA 1 10259- CAC 1 10260- CAC 6 10261- CAC 1 10262- CAE 1 10263- CAE 6	MHz, 64-QAM) LTE-TDD (SC-FDMA, 100% RB, 1.4 MHz, QPSK) LTE-TDD (SC-FDMA, 100% RB, 3 MHz, 16-QAM) LTE-TDD (SC-FDMA, 100% RB, 3 MHz, 64-QAM) LTE-TDD (SC-FDMA, 100% RB, 3 MHz, QPSK) LTE-TDD (SC-FDMA, 100% RB, 3 MHz, QPSK)	Z X Y Z X Y Z X Y Z X Y Z X Y Z X X Y Z X X X X X X X X X	8.86 11.03 6.90 8.00 10.01 6.80 8.78 9.31 7.80 8.71 9.35 7.74 8.53 10.28	79.77 80.77 75.55 77.93 81.84 78.08 82.35 78.82 78.97 81.52 78.65 78.54 80.86 82.11 86.93 93.62	18.95 21.15 17.47 18.14 21.51 18.61 20.16 21.54 21.06 22.11 21.50 20.90 21.86 22.51	3.98	65.0 65.0 65.0 65.0 65.0 65.0 65.0 65.0	± 9.6 % ± 9.6 %
10258- CAA 1 10259- CAC 1 10260- CAC 6 10261- CAC 1 10262- CAE 1 10263- CAE 6	MHz, 64-QAM) LTE-TDD (SC-FDMA, 100% RB, 1.4 MHz, QPSK) LTE-TDD (SC-FDMA, 100% RB, 3 MHz, 16-QAM) LTE-TDD (SC-FDMA, 100% RB, 3 MHz, 64-QAM) LTE-TDD (SC-FDMA, 100% RB, 3 MHz, QPSK) LTE-TDD (SC-FDMA, 100% RB, 3 MHz, QPSK)	X	11.03 6.90 8.00 10.01 6.80 8.78 9.31 7.80 8.71 9.35 7.74 8.53 10.28 10.92 15.27	80.77 75.55 77.93 81.84 78.08 82.35 78.82 78.97 81.52 78.65 78.54 80.86 82.11 86.93 93.62	21.15 17.47 18.14 21.51 18.61 20.16 21.54 21.06 22.11 21.50 20.90 21.86 22.51 24.01	3.98	65.0 65.0 65.0 65.0 65.0 65.0 65.0 65.0	± 9.6 % ± 9.6 %
10258- CAA 1 10259- CAC 1 10260- CAC 6 10261- CAC 1 10262- CAE 1 10263- CAE 6	MHz, 64-QAM) LTE-TDD (SC-FDMA, 100% RB, 1.4 MHz, QPSK) LTE-TDD (SC-FDMA, 100% RB, 3 MHz, 16-QAM) LTE-TDD (SC-FDMA, 100% RB, 3 MHz, 64-QAM) LTE-TDD (SC-FDMA, 100% RB, 3 MHz, QPSK) LTE-TDD (SC-FDMA, 100% RB, 3 MHz, QPSK)	Y Z X Y Z X Y Z X X X X X X X X X X X X	6.90 8.00 10.01 6.80 8.78 9.31 7.80 8.71 9.35 7.74 8.53 10.28	75.55 77.93 81.84 78.08 82.35 78.82 78.97 81.52 78.65 78.54 80.86 82.11 86.93 93.62	17.47 18.14 21.51 18.61 20.16 21.54 21.06 22.11 21.50 20.90 21.86 22.51 24.01	3.98	65.0 65.0 65.0 65.0 65.0 65.0 65.0 65.0	± 9.6 % ± 9.6 %
10259- CAC 10260- CAC 6 10261- CAC 6 10262- CAE 1	MHz, QPSK) LTE-TDD (SC-FDMA, 100% RB, 3 MHz, 16-QAM) LTE-TDD (SC-FDMA, 100% RB, 3 MHz, 64-QAM) LTE-TDD (SC-FDMA, 100% RB, 3 MHz, QPSK) LTE-TDD (SC-FDMA, 100% RB, 5 MHz, 16-QAM)	Z X Y Z X Y Z X Y Z X Y Z X X Y Z X X X X X X X X X	8.00 10.01 6.80 8.78 9.31 7.80 8.71 9.35 7.74 8.53 10.28	77.93 81.84 78.08 82.35 78.82 78.97 81.52 78.65 78.54 80.86 82.11 86.93 93.62	18.14 21.51 18.61 20.16 21.54 21.06 22.11 21.50 20.90 21.86 22.51	3.98	65.0 65.0 65.0 65.0 65.0 65.0 65.0 65.0	± 9.6 %
10259- CAC 10260- CAC 6 10261- CAC 6 10262- CAE 1	MHz, QPSK) LTE-TDD (SC-FDMA, 100% RB, 3 MHz, 16-QAM) LTE-TDD (SC-FDMA, 100% RB, 3 MHz, 64-QAM) LTE-TDD (SC-FDMA, 100% RB, 3 MHz, QPSK) LTE-TDD (SC-FDMA, 100% RB, 5 MHz, 16-QAM)	X Y Z X Y Z X Y Z X	10.01 6.80 8.78 9.31 7.80 8.71 9.35 7.74 8.53 10.28 10.92 15.27	78.08 82.35 78.82 78.97 81.52 78.65 78.54 80.86 82.11 86.93 93.62	21.51 18.61 20.16 21.54 21.06 22.11 21.50 20.90 21.86 22.51 24.01	3.98	65.0 65.0 65.0 65.0 65.0 65.0 65.0 65.0	± 9.6 %
10259- CAC 10260- CAC 6 10261- CAC 6 10262- CAE 1	MHz, QPSK) LTE-TDD (SC-FDMA, 100% RB, 3 MHz, 16-QAM) LTE-TDD (SC-FDMA, 100% RB, 3 MHz, 64-QAM) LTE-TDD (SC-FDMA, 100% RB, 3 MHz, QPSK) LTE-TDD (SC-FDMA, 100% RB, 5 MHz, 16-QAM)	Y Z X Y Z X Y Z X X	6.80 8.78 9.31 7.80 8.71 9.35 7.74 8.53 10.28	78.08 82.35 78.82 78.97 81.52 78.65 78.54 80.86 82.11 86.93 93.62	18.61 20.16 21.54 21.06 22.11 21.50 20.90 21.86 22.51 24.01	3.98	65.0 65.0 65.0 65.0 65.0 65.0 65.0 65.0	± 9.6 %
10260- CAC 6 10261- CAC 6 10262- CAE 1 10263- CAE 6	16-QAM) LTE-TDD (SC-FDMA, 100% RB, 3 MHz, 64-QAM) LTE-TDD (SC-FDMA, 100% RB, 3 MHz, QPSK) LTE-TDD (SC-FDMA, 100% RB, 5 MHz, 16-QAM)	X Y Z X Y Z X	8.78 9.31 7.80 8.71 9.35 7.74 8.53 10.28 10.92 15.27	82.35 78.82 78.97 81.52 78.65 78.54 80.86 82.11 86.93 93.62	20.16 21.54 21.06 22.11 21.50 20.90 21.86 22.51 24.01	3.98	65.0 65.0 65.0 65.0 65.0 65.0	± 9.6 %
10260- CAC 6 10261- CAC 6 10262- CAE 1 10263- CAE 6	16-QAM) LTE-TDD (SC-FDMA, 100% RB, 3 MHz, 64-QAM) LTE-TDD (SC-FDMA, 100% RB, 3 MHz, QPSK) LTE-TDD (SC-FDMA, 100% RB, 5 MHz, 16-QAM)	X Y Z X Y Z X	9.31 7.80 8.71 9.35 7.74 8.53 10.28 10.92 15.27	78.82 78.97 81.52 78.65 78.54 80.86 82.11 86.93 93.62	21.54 21.06 22.11 21.50 20.90 21.86 22.51 24.01	3.98	65.0 65.0 65.0 65.0 65.0 65.0	± 9.6 %
10260- CAC 6 10261- CAC 6 10262- CAE 1 10263- CAE 6	16-QAM) LTE-TDD (SC-FDMA, 100% RB, 3 MHz, 64-QAM) LTE-TDD (SC-FDMA, 100% RB, 3 MHz, QPSK) LTE-TDD (SC-FDMA, 100% RB, 5 MHz, 16-QAM)	Y Z X Y Z X	7.80 8.71 9.35 7.74 8.53 10.28 10.92 15.27	78.97 81.52 78.65 78.54 80.86 82.11 86.93 93.62	21.06 22.11 21.50 20.90 21.86 22.51 24.01	3.98	65.0 65.0 65.0 65.0 65.0	± 9.6 %
10261- CAC (10262- CAE (10263- CAE (10264- CAE (10264-	64-QAM) LTE-TDD (SC-FDMA, 100% RB, 3 MHz, QPSK) LTE-TDD (SC-FDMA, 100% RB, 5 MHz, 16-QAM)	X Y Z X Y Z	8.71 9.35 7.74 8.53 10.28 10.92 15.27	81.52 78.65 78.54 80.86 82.11 86.93 93.62	22.11 21.50 20.90 21.86 22.51 24.01		65.0 65.0 65.0 65.0	<u> </u>
10261- L CAC (0 10262- L CAE 1 10263- L CAE 6	64-QAM) LTE-TDD (SC-FDMA, 100% RB, 3 MHz, QPSK) LTE-TDD (SC-FDMA, 100% RB, 5 MHz, 16-QAM)	X Y Z X Y Z	9.35 7.74 8.53 10.28 10.92 15.27	78.65 78.54 80.86 82.11 86.93 93.62	21.50 20.90 21.86 22.51 24.01		65.0 65.0 65.0 65.0	<u> </u>
10261- L CAC (0 10262- L CAE 1 10263- L CAE 6	64-QAM) LTE-TDD (SC-FDMA, 100% RB, 3 MHz, QPSK) LTE-TDD (SC-FDMA, 100% RB, 5 MHz, 16-QAM)	Y X Y Z X	7.74 8.53 10.28 10.92 15.27	78.65 78.54 80.86 82.11 86.93 93.62	21.50 20.90 21.86 22.51 24.01		65.0 65.0 65.0	<u> </u>
10262- L CAE 1 10263- L CAE 6	QPSK) LTE-TDD (SC-FDMA, 100% RB, 5 MHz, 16-QAM)	X Y Z X	8.53 10.28 10.92 15.27	80.86 82.11 86.93 93.62	21.86 22.51 24.01	3.98	65.0	± 9.6 %
10262- L CAE 1 10263- L CAE 6	QPSK) LTE-TDD (SC-FDMA, 100% RB, 5 MHz, 16-QAM)	X Y Z X	10.28 10.92 15.27	82.11 86.93 93.62	22.51 24.01	3.98	65.0	± 9.6 %
10262- L CAE 1 10263- L CAE 6	QPSK) LTE-TDD (SC-FDMA, 100% RB, 5 MHz, 16-QAM)	Y Z X	10.92 15.27	86.93 93.62	22.51 24.01	3.98		± 9.6 %
10263- L CAE 6	16-QAM)	X	15.27	93.62				1
10263- L CAE 6	16-QAM)	X		93.62		í	65.0	
10263- L CAE 6	16-QAM)		9.66		26.42		65.0	
10264- L CAE C	TE TDD/CC EDMA 4000/ DD = 1	Ÿ		79.50	22.33	3.98	65.0	± 9.6 %
10264- L CAE 0	TE TOD (SC EDMA 4000) DD TO		8.53	80.85	22.85		GE O	
10264- L CAE C	TE TOD (SC EDMA 4000) SS E	Z	9.40	83.37	23.94		65.0	- -
CAE C	LTE-TDD (SC-FDMA, 100% RB, 5 MHz, 64-QAM)	X	9.25	77.74	21.45	3.98	65.0 65.0	± 9.6 %
CAE C		Y	7.80	78.07	21.44		GE O	
CAE C		Ž	8.37	80.04	22.33		65.0	
10265- L	LTE-TDD (SC-FDMA, 100% RB, 5 MHz, QPSK)	X	10.31	81.65	22.49	3.98	65.0 65.0	± 9.6 %
10265- L		Υ	11.12	87.10	24.62		05.0	
10265- L		ż	14.67	93.03	26.86		65.0	
CAE N	_TE-TDD (SC-FDMA, 100% RB, 10 MHz, 16-QAM)	X	9.37	77.47	21.42	3.98	65.0 65.0	±9.6 %
		Y	7.87	77.56	21.65		05.0	ļ <u> </u>
		Z	8.30	79.25	22.48		65.0	<u> </u>
10266- L CAE M	-TE-TDD (SC-FDMA, 100% RB, 10 MHz, 64-QAM)	X	9.69	78.02	21.95	3.98	65.0 65.0	± 9.6 %
		Υ	8.35	78.60	22.43		GE O	
		Z	8.79	80.28	23.25		65.0 65.0	-
	TE-TDD (SC-FDMA, 100% RB, 10 MHz, QPSK)	X	9.83	79.33	21.53	3.98	65.0	± 9.6 %
		Y	9.57	82.63	23.13	- -	65.0	 -
		z	11.14	86.22	24.67		65.0	
10268- L CAE M	TE-TDD (SC-FDMA, 100% RB, 15 MHz, 16-QAM)	X	9.75	76.94	21.50	3.98	65.0	± 9.6 %
		Ŷ	8.31	76.97	21.85		65.0	
10000		Z	8.58	78.21	22.50		65.0	
10269- L CAE M	TE-TDD (SC-FDMA, 100% RB, 15 //Hz, 64-QAM)	X	9.68	76.63	21.46	3.98	65.0	± 9.6 %
		Y	8.23	76.50	21.72	 -	65.0	
10070		Z	8.46	77.65	22.33		65.0	
		Х	9.55	77.46	20.93	3.98	65.0	± 9.6 %
	TE-TDD (SC-FDMA, 100% RB, 15 MHz, QPSK)	Y	8.64	78.97	21.93	+	65.0	
			9.32	81.05	22.93		65.0	

	1							
10274- CAB	UMTS-FDD (HSUPA, Subtest 5, 3GPP Rel8.10)	X	2.73	66.78	15.78	0.00	150.0	± 9.6 %
		Υ	2.55	66.65	15.27		150.0	
		Z	2.75	68.72	16.54		150.0	
10275- CAB	UMTS-FDD (HSUPA, Subtest 5, 3GPP Rei8.4)	X	1.87	69.90	16.79	0.00	150.0	± 9.6 %
		Υ	1.59	68.43	15.65		150.0	
		Z	2.20	75.02	19.24		150.0	
10277- CAA	PHS (QPSK)	Х	7.66	72.68	16.62	9.03	50.0	± 9.6 %
		Υ	4.18	66.19	11.16		50.0	
		Z	4.13	66.37	11.19		50.0	
10278- CAA	PHS (QPSK, BW 884MHz, Rolloff 0.5)	Х	10.94	81.02	21.98	9.03	50.0	± 9.6 %
		Y	7.49	76.58	18.26		50.0	
		Z	7.86	77.61	18.61		50.0	
10279- CAA	PHS (QPSK, BW 884MHz, Rolloff 0.38)	Х	11.14	81.24	22.06	9.03	50.0	± 9.6 %
		Υ	7.62	76.77	18.37		50.0	
		Z	7.98	77.79	18.71		50.0	
10290- AAB	CDMA2000, RC1, SO55, Full Rate	X	2.02	72.05	16.87	0.00	150.0	± 9.6 %
		Υ	1.33	68.08	13.10		150.0	
		Ζ	5.38	87.48	20.69		150.0	
10291- AAB	CDMA2000, RC3, SO55, Full Rate	Х	1.18	69.79	15.81	0.00	150.0	± 9.6 %
		Υ	0.73	65.15	11.37		150.0	
		Ζ	3.84	87.72	20.65		150.0	-
10292- AAB	CDMA2000, RC3, SO32, Full Rate	Х	1.55	75.05	18.57	0.00	150.0	± 9.6 %
		Υ	1.00	69.92	14.02		150.0	
	<u>-</u>	Z	100.00	134.47	33.06		150.0	
10293- AAB	CDMA2000, RC3, SO3, Full Rate	Х	2.21	80.93	21.38	0.00	150.0	± 9.6 %
		Υ	2.08	79.76	18.45		150.0	
		Z	100.00	139.87	35.55		150.0	
10295- AAB	CDMA2000, RC1, SO3, 1/8th Rate 25 fr.	Х	11.13	82.58	24.08	9.03	50.0	± 9.6 %
	· -	Υ	14.34	89.67	25.47	-	50.0	
		Z	17.18	93.30	26.68		50.0	<u> </u>
10297- AAD	LTE-FDD (SC-FDMA, 50% RB, 20 MHz, QPSK)	X	3.22	71.51	17.36	0.00	150.0	± 9.6 %
,		Υ	2.74	70.01	16.73		150.0	
		Z	3.22	73.71	18.81		150.0	
10298- AAD	LTE-FDD (SC-FDMA, 50% RB, 3 MHz, QPSK)	X	2.12	70.61	16.68	0.00	150.0	± 9.6 %
		Υ	1.48	67.44	13.59		150.0	
		Z	2.54	76.34	17.79		150.0	
10299- AAD	LTE-FDD (SC-FDMA, 50% RB, 3 MHz, 16-QAM)	X	4.96	77.74	19.43	0.00	150.0	± 9.6 %
		Υ	3.19	73.05	15.98		150.0	
		Z	13.80	92.66	22.38		150.0	
10300- AAD	LTE-FDD (SC-FDMA, 50% RB, 3 MHz, 64-QAM)	X	3.67	72.02	16.38	0.00	150.0	± 9.6 %
	<u> </u>	Y	2.03	66.12	12.02		150.0	
	<u> </u>	Z	2.70	70.04	13.54		150.0	
10301- AAA	IEEE 802.16e WIMAX (29:18, 5ms, 10MHz, QPSK, PUSC)	X	6.27	69.26	19.45	4.17	80,0	± 9.6 %
		Υ	5.47	68.28	18.78		80.0	
		Z	5.65	69.45	19.41		80.0	T -
10302- AAA	IEEE 802.16e WIMAX (29:18, 5ms, 10MHz, QPSK, PUSC, 3 CTRL symbols)	×	6.79	69.98	20.24	4.96	80.0	± 9.6 %
		Y	5.81	68.13	19.08	1	80.0	-
		Z	5.96	69.31	19.75	 	80.0	

10303-	IEEE 000 48 June 1991							
AAA	IEEE 802.16e WiMAX (31:15, 5ms, 10MHz, 64QAM, PUSC)	X	6.75	70.41	20.49	4.96	80.0	± 9.6 %
		Y	5.62	68.04	19.04		80.0	 -
40004	JEEP 000 to live to li	Z	5.78	69.30	19.73		80.0	
10304- AAA	IEEE 802.16e WIMAX (29:18, 5ms, 10MHz, 64QAM, PUSC)	X	6.25	69.31	19.47	4.17	80.0	± 9.6 %
		Y	5.32	67.54	18.34		80.0	
L		Z	5.48	68.78	19.03	 	80.0	
10305- _AAA	IEEE 802.16e WIMAX (31:15, 10ms, 10MHz, 64QAM, PUSC, 15 symbols)	X	9.38	80.55	25.65	6.02	50.0	± 9.6 %
	_	Y	7.34	78.11	24.16		50.0	
		Z	8.77	82.65	26.09		50.0	
10306- AAA	IEEE 802.16e WIMAX (29:18, 10ms, 10MHz, 64QAM, PUSC, 18 symbols)	X	7.69	74.65	23.27	6.02	50.0	± 9.6 %
<u> </u>	<u> </u>	Y	6.25	72.73	22.09		50.0	
<u> </u>		Z	6.15	72.04	21.51		50.0	
10307- AAA	IEEE 802.16e WiMAX (29:18, 10ms, 10MHz, QPSK, PUSC, 18 symbols)	X	8.00	75.81	23.56	6.02	50.0	± 9.6 %
		Y	6.39	73.69	22.36		50.0	
40000	1555 000 10	Z	6.94	76.20	23.58	 	50.0	
10308- AAA	IEEE 802.16e WIMAX (29:18, 10ms, 10MHz, 16QAM, PUSC)	X	8.15	76.48	23.87	6.02	50.0	± 9.6 %
		Y	6.50	74.34	22.68		50.0	
		Z	7.15	77.13	24.02		50.0	
10309- AAA	IEEE 802.16e WiMAX (29:18, 10ms, 10MHz, 16QAM, AMC 2x3, 18 symbols)	X	7.81	74.87	23.37	6.02	50.0	± 9.6 %
		Υ	6.35	73.04	22.27		50.0	
		Z	6.23	72.31	21.68	 -	50.0	 - · · · - ·
10310- AAA	IEEE 802.16e WIMAX (29:18, 10ms, 10MHz, QPSK, AMC 2x3, 18 symbols)	Х	7.77	75.02	23.32	6.02	50.0	± 9.6 %
	<u> </u>	Y	6.30	73.14	22.20		50.0	
		Z	6.80	75.54	23.39		50.0	
10311- AAD	LTE-FDD (SC-FDMA, 100% RB, 15 MHz, QPSK)	X	3.59	70.81	17.00	0.00	150.0	± 9.6 %
<u> </u>		Ý	3.09	69.16	16.34		150.0	
		Z	3.58	72.40	18.16		150.0	
10313- AAA	iDEN 1:3	X	8.18	76.78	18.18	6.99	70.0	± 9.6 %
		Υ	7.34	78.70	18.34		70.0	
		Z	11.68	86.01	21.10		70.0	
10314- AAA	iDEN 1:6	Х	10.72	82.29	22.34	10.00	30.0	± 9.6 %
		Υ	12.91	90.12	24.76		30.0	
- ·		Z	26.29	102.62	28.75		30.0	
10315- AAB	IEEE 802.11b WiFi 2.4 GHz (DSSS, 1 Mbps, 96pc duty cycle)	X	1.26	66.14	16.58	0.17	150.0	± 9.6 %
		Υ	1.09	64.73	15.70		150.0	
		Z	1.22	67.80	18.09		150.0	-
10316- AAB	IEEE 802.11g WiFi 2.4 GHz (ERP- OFDM, 6 Mbps, 96pc duty cycle)	Х	4.91	67.12	16.58	0.17	150.0	± 9.6 %
		Υ	4.60	66.92	16.50		150.0	
1001-		Z	4.62	67.56	16.93		150.0	-
10317- AAC	IEEE 802.11a WiFi 5 GHz (OFDM, 6 Mbps, 96pc duty cycle)	Х	4.91	67.12	16.58	0.17	150.0	± 9.6 %
		Ϋ́	4.60	66.92	16.50		150.0	_
_	LEEE OOD 44	Z	4.62	67.56	16.93		150.0	
40400	LIEEE 802 11ac WEE /20MU- CA OAM	X	5.03	67.36	16.46	0.00	150.0	± 9.6 %
10400- AAD	IEEE 802.11ac WiFi (20MHz, 64-QAM, 99pc duty cycle)						!	
	99pc duty cycle)	Y	4.67	67.11	16.40		150.0	
AAD	99pc duty cycle)	Y	4.67 4.69	67.11 67.76			150.0 150.0	
	99pc duty cycle) IEEE 802.11ac WiFi (40MHz, 64-QAM, 99pc duty cycle)	Y Z X			16.40 16.84 16.50	0.00	150.0 150.0 150.0	± 9.6 %
10401-	99pc duty cycle) IEEE 802.11ac WiFi (40MHz, 64-QAM,	Y	4.69	67.76	16.84	0.00	150.0	± 9.6 %

ES3DV3- SN:3332 August 22, 2018

10402-	IEEE 802.11ac WiFi (80MHz, 64-QAM,	Х	5.92	68.01	16.64	0.00	150.0	± 9.6 %
AAD	99pc duty cycle)							
		Υ	5.63	67.57	16.57		150.0	
		Z	5.64	68.02	16.88		150.0	
10403- AAB	CDMA2000 (1xEV-DO, Rev. 0)	Х	2.02	72.05	16.87	0.00	115.0	± 9.6 %
		Υ	1.33	68.08	13.10		115.0	
		Ζ	5.38	87.48	20.69		_ 115.0	
10404- AAB	CDMA2000 (1xEV-DO, Rev. A)	Х	2.02	72.05	16.87	0.00	115.0	± 9.6 %
		Υ	1.33	68.08	13.10		115.0	
		Z	5.38	87.48	20.69		115.0	
10406- AAB	CDMA2000, RC3, SO32, SCH0, Full Rate	X	100.00	123.59	32.30	0.00	100.0	± 9.6 %
		Y	100.00	127.86	33.09		100.0	
		Z	100.00	123.04	30.66		100.0	
10410- AAE	LTE-TDD (SC-FDMA, 1 RB, 10 MHz, QPSK, UL Subframe=2,3,4,7,8,9, Subframe Conf=4)	×	100.00	117.66	30.25	3.23	80.0	± 9.6 %
		Υ	100.00	123.71	31.68		80.0	
10		Z	100.00	125.06	32.10		80.0	
10415- AAA	IEEE 802.11b WiFi 2.4 GHz (DSSS, 1 Mbps, 99pc duty cycle)	Х	1.03	63.82	15.39	0.00	150.0	± 9.6 %
		Υ	0.95	63.14	14.76		150.0	
		Z	1.05	65.76	16.99		150.0	
10416- AAA	IEEE 802.11g WiFi 2.4 GHz (ERP- OFDM, 6 Mbps, 99pc duty cycle)	Х	4.78	66.90	16.39	0.00	150.0	± 9.6 %
_		Υ	4.50	66.77	16.34		150.0	
		Z	4.53	67.42	16.78		_150.0	
10417- AAB	IEEE 802.11a/h WiFi 5 GHz (OFDM, 6 Mbps, 99pc duty cycle)	X	4.78	66.90	16.39	0.00	150.0	± 9.6 %
_		_Y	4.50	66.77	16.34		150.0	
		Z	4.53	67.42	16.78		150.0	
10418- AAA	IEEE 802.11g WiFi 2.4 GHz (DSSS- OFDM, 6 Mbps, 99pc duty cycle, Long preambule)	Х	4.76	67.04	16.38	0.00	150.0	± 9.6 %
		Υ	4.49_	66.93	16.36		150.0	
		Z	4.53	67.63	16.83		150.0	
10419- AAA	IEEE 802.11g WiFi 2.4 GHz (DSSS- OFDM, 6 Mbps, 99pc duty cycle, Short preambule)	X	4.79	67.00	16.40	0.00	150.0	± 9.6 %
_		Υ	4.51	66.88	16.36		150.0	
		Z	4.55	67.55	16.82		150.0	
10422- AAB	IEEE 802.11n (HT Greenfield, 7.2 Mbps, BPSK)	Х	4.92	67.01	16.41	0.00	150.0	± 9.6 %
<u> </u>	<u> </u>	Υ	4.63	66.87	16.38		150.0	
40.400	1555.000.44 (1) 55	Z	4.66	67.51	16.81		150.0	
10423- AAB	IEEE 802.11n (HT Greenfield, 43.3 Mbps, 16-QAM)	X	5.17	67.45	16.57	0.00	150.0	± 9.6 %
		Y	4.80	67.19	16.49		150.0	
40404	1555 000 44 (155 0	Z	4.81	67.82	_ 16.91	<u> </u>	150.0	
10424- AAB	IEEE 802.11n (HT Greenfield, 72.2 Mbps, 64-QAM)	X	5.06	67.37	16.53	0.00	150.0	± 9.6 %
	 	Y	4.72	67.14	16.46		150.0	<u></u>
10425- AAB	IEEE 802.11n (HT Greenfield, 15 Mbps, BPSK)	Z X	4.74 5.61	67.79 67.73	16.90 16.66	0.00	150.0 150.0	± 9.6 %
<u>, , , , , , , , , , , , , , , , , , , </u>		Y	5.37	67 F0	10.70	 	450.0	
		Z		67.58	16.73	 -	150.0	<u> </u>
10426-	IEEE 802.11n (HT Greenfield, 90 Mbps,	<u>Z</u>	5.35	67.97	17.02	0.00	150.0	1000
_AAB	16-QAM)		5.63	67.77	16.67	0.00	150.0	± 9.6 %
	 	Y	5.40	67.71	16.79		150.0	
	<u> </u>	Z	5.39	68.12	17.09	_	150.0	

10427- AAB	IEEE 802.11n (HT Greenfield, 150 Mbps, 64-QAM)	X	5.66	67.84	16.70	0.00	150.0	± 9.6 %
		Y	5.39	67.50	16.70		 _	
		 'z -	5.38	67.59 68.01	16.72	 	150.0	
10430- AAC	LTE-FDD (OFDMA, 5 MHz, E-TM 3.1)	X	4.51	70.10	17.03 18.24	0.00	150.0 150.0	± 9.6 %
<u> </u>		Y	4.24	71.22	18.35		150.0	
40404		Z	4.53	73.23	19.40		150.0	
10431- _AAC	LTE-FDD (OFDMA, 10 MHz, E-TM 3.1)	X	4.58	67.49	16.53	0.00	150.0	± 9.6 %
		Y	4.18	67.35	16.31		150.0	
10432-	LTE-FDD (OFDMA, 15 MHz, E-TM 3.1)	Z	4.23	68.26	16.89		150.0	
AAC		X	4.85	67.42	16.52	0.00	150.0	± 9.6 %
		<u>Y</u>	4.48	67.20	16.40	<u> </u>	150.0	
10433-	LTE-FDD (OFDMA, 20 MHz, E-TM 3.1)	Z	4.52	67.94	16.89		150.0	
AAC	CTE-FOD (OFDIMA, 20 MHZ, E-TM 3.1)	X	5.09	67.45	16.57	0.00	150.0	± 9.6 %
		Y	4.73	67.17	16.48		150.0	
10434-	W-CDMA (BS Test Model 1, 64 DPCH)	Z	4.75	67.82	16.92		150.0	
10434- AAA	W-ODMA (BS Test Model 1, 64 DPCH)	X	4.59	70.69	18.26	0.00	150.0	± 9.6 %
		Y	4.35	72.09	18.28		150.0	
10435-	LTE-TDD (SC-FDMA, 1 RB, 20 MHz,	Z	4.80	74.69	19.54		150.0	
AAE	QPSK, UL Subframe=2,3,4,7,8,9)	X	100.00	117.55	30.20	3.23	80.0	± 9.6 %
		Y	100.00	123.49	31.58		80.0	
10447- AAC	LTE-FDD (OFDMA, 5 MHz, E-TM 3.1, Clipping 44%)	X	100.00 3.92	124.81 67.59	31.99 16.23	0.00	80.0 150.0	± 9.6 %
	1,1-3,	Ŷ	3.45	67.33	45.50			
		ż	3.58		15.52	<u> </u>	150.0	
10448- AAC	LTE-FDD (OFDMA, 10 MHz, E-TM 3.1, Clippin 44%)	X	4.37	68.73 67.26	16.33 16.39	0.00	150.0 150.0	± 9.6 %
		Y	4.02	67.12	16.17	 	150.0	
		Ż	4.08	68.05	16.77		150.0	
10449- AAC	LTE-FDD (OFDMA, 15 MHz, E-TM 3.1, Cliping 44%)	X	4.61	67.24	16.43	0.00	150.0 150.0	± 9.6 %
		Y	4.29	67.02	16.30		150.0	
		Z	4.34	67.79	16.81		150.0	
10450- AAC	LTE-FDD (OFDMA, 20 MHz, E-TM 3.1, Clipping 44%)	X	4.77	67.19	16.43	0.00	150.0	± 9.6 %
		Υ	4.49	66.93	16.33		150.0	
40454		Z	4.53	67.61	16.79		150.0	
10451- AAA	W-CDMA (BS Test Model 1, 64 DPCH, Clipping 44%)	X	3.88	67.92	16.10	0.00	150.0	± 9.6 %
		Υ	3.33	67.43	15.05		150.0	
104EG	IEEE 000 44 NAVEL CONTROL	_Z _	3.49	69.03	15.93		150.0	
10456- AAB	IEEE 802.11ac WiFi (160MHz, 64-QAM, 99pc duty cycle)	×	6.46	68.41	16.85	0.00	150.0	± 9.6 %
		Υ	6.26	68.12	16.87		150.0	
10457-	LIMTO FDD (DO HOTEL)	Z	6.25	68.49	17.13		150.0	
AAA	UMTS-FDD (DC-HSDPA)	X	3.90	65.59	16.17	0.00	150.0	± 9.6 %
	-	Y	3.76	65.38	16.04		150.0	
10458-	CDMA2000 (4×EV DO D	Z	3.79	66.03	16.51		150.0	
AAA	CDMA2000 (1xEV-DO, Rev. B, 2 carriers)	X	4.07	69.24	17.56	0.00	150.0	± 9.6 %
	 	Y	3.96	71.20	17.54		150.0	
10459-	CDMA2000 (1xEV-DO, Rev. B, 3	Z	4.42	73.99	18.87		150.0	
AAA	carriers)	X	5.22	66.85	17.78	0.00	150.0	± 9.6 %
<u>-</u>	 	Y	5.09	68.80	18.35		150.0	
	<u> </u>	Z	5.15	69.70	18.77	T	150.0	

10460-	UMTS-FDD (WCDMA, AMR)	Х	1.09	71.95	18.33	0.00	150.0	± 9.6 %
AAA			0.00	00.00	40.50		450.0	
		Y	0.90	69.62	16.52		150.0 150.0	
10461-	LTE-TDD (SC-FDMA, 1 RB, 1.4 MHz,	Z X	2.47 100.00	89.66_ 119.29	25.89 31.07	3.29	80.0	± 9.6 %
10461- AAA	QPSK, UL Subframe=2,3,4,7,8,9)					3.29		± 9.0 %
		Y	100.00	129.27	34.27		80.0	
		Z	100.00	135.07	36.63		80.0	
10462- AAA	LTE-TDD (SC-FDMA, 1 RB, 1.4 MHz, 16-QAM, UL Subframe=2,3,4,7,8,9)	Х	100.00	109.03	26.12	3.23	80.0	± 9.6 %
		Υ	100.00	110.72	25.52		80.0	
		Z	100.00	111.86	25.68		80.0	
10463- AAA	LTE-TDD (SC-FDMA, 1 RB, 1.4 MHz, 64-QAM, UL Subframe=2,3,4,7,8,9)	Х	100.00	107.11	25.19	3.23	80.0	± 9.6 %
		Υ	100.00	106.80	23.66		80.0	
		Z	100.00	106.90	23.37		80.0	
10464- AAB	LTE-TDD (SC-FDMA, 1 RB, 3 MHz, QPSK, UL Subframe=2,3,4,7,8,9)	Х	100.00	117.90	30.29	3.23	80.0	±9.6 %
		Υ	100.00	127.01	33.06		80.0	
		Z	100.00	132.87	35.42		80.0	
10465- AAB	LTE-TDD (SC-FDMA, 1 RB, 3 MHz, 16- QAM, UL Subframe=2,3,4,7,8,9)	×	100.00	108.70	25.94	3.23	80.0	± 9.6 %
		Υ	100.00	110.09	25.21		80.0	
		Z	100.00	111.09	25.32		80.0	
10466- AAB	LTE-TDD (SC-FDMA, 1 RB, 3 MHz, 64- QAM, UL Subframe=2,3,4,7,8,9)	Х	100.00	106.79	25.02	3.23	80.0	± 9.6 %
		Υ	100.00	106.23	23.39		80.0	
		Z	100.00	106.21	23.05		80.0	
10467- AAD	LTE-TDD (SC-FDMA, 1 RB, 5 MHz, QPSK, UL Subframe=2,3,4,7,8,9)	X	100.00	118.04	30.36	3.23	80.0	± 9.6 %
		Y	100.00	127.30	33.19		80.0	
		Z	100.00	133.22	35.58		80.0	
10468- AAD	LTE-TDD (SC-FDMA, 1 RB, 5 MHz, 16- QAM, UL Subframe=2,3,4,7,8,9)	Х	100.00	108.80	25.99	3.23	80.0	± 9.6 %
		Υ	100.00	110.30	25.31		80.0	
	· ·	Z	100.00	111.37	25.44		80.0	
10469- AAD	LTE-TDD (SC-FDMA, 1 RB, 5 MHz, 64- QAM, UL Subframe=2,3,4,7,8,9)	Х	100.00	106.79	25.02	3.23	80.0	± 9.6 %
		Υ	100.00	106.25	23.40	***	80.0	
		Z	100.00	106.24	23.06		80.0	
10470- AAD	LTE-TDD (SC-FDMA, 1 RB, 10 MHz, QPSK, UL Subframe=2,3,4,7,8,9)	Х	100.00	118.06	30.36	3.23	80.0	± 9.6 %
		Υ	100.00	127.34	33.19		80.0	
		Z	100.00	133.28	35.59		80.0	
10471- AAD	LTE-TDD (SC-FDMA, 1 RB, 10 MHz, 16- QAM, UL Subframe=2,3,4,7,8,9)	X	100.00	108.76	25.97	3.23	80.0	± 9.6 %
		Υ	100.00	110.24	25.28		80.0	
		Z	100.00	111.29	25.40		80.0	
10472- AAD	LTE-TDD (SC-FDMA, 1 RB, 10 MHz, 64- QAM, UL Subframe=2,3,4,7,8,9)	Х	100.00	106.76	25.00	3.23	80.0	± 9.6 %
		Υ	100.00	106.18	23.36		80.0	
		Z	100.00	106.15	23.01		80.0	1
10473- AAD	LTE-TDD (SC-FDMA, 1 RB, 15 MHz, QPSK, UL Subframe=2,3,4,7,8,9)	X	100.00	118.04	30.35	3.23	80.0	± 9.6 %
		Y	100.00	127.30	33.18	<u> </u>	80.0	1
		Z	100.00	133.25	35.58		80.0	
10474- AAD	LTE-TDD (SC-FDMA, 1 RB, 15 MHz, 16- QAM, UL Subframe=2,3,4,7,8,9)	X	100.00	108.77	25.98	3.23	80.0	± 9.6 %
		Υ	100.00	110.25	25.28		80.0	
		Z	100.00	111.30	25.41		80.0	
10475- AAD	LTE-TDD (SC-FDMA, 1 RB, 15 MHz, 64-QAM, UL Subframe=2,3,4,7,8,9)	X	100.00	106.77	25.00	3.23	80.0	± 9.6 %
	> =/=1 -11 -11 -12 -1	Y	100.00	106.20	23.36	1	80.0	-
		Ż	100.00	106.17	23.02	T	80.0	
							, 55.0	

10477-	LTC TDD (0.0 Week)							, .
AAE	LTE-TDD (SC-FDMA, 1 RB, 20 MHz, 16- QAM, UL Subframe=2,3,4,7,8,9)	X	100.00	108.66	25.92	3.23	80.0	± 9.6 %
		Y	100.00	110.04	25.18		80.0	
10470	LTC TOD 400 TO TO	Z	100.00	111.05	25.29		80.0	+
10478- AAE	LTE-TDD (SC-FDMA, 1 RB, 20 MHz, 64- QAM, UL Subframe=2,3,4,7,8,9)	X	100.00	106.74	24.99	3.23	80.0	± 9.6 %
<u> </u>		Y	100.00	106.13	23.33		80.0	
40470		Z	100.00	106.08	22.98		80.0	
10479- AAA	LTE-TDD (SC-FDMA, 50% RB, 1.4 MHz, QPSK, UL Subframe=2,3,4,7,8,9)	X	17.17	94.88	26.67	3.23	80.0	± 9.6 %
		Y_	100.00	126.13	34.20		80.0	
40400		Z	100.00	128.86	35.27		80.0	 -
10480- AAA	LTE-TDD (SC-FDMA, 50% RB, 1.4 MHz, 16-QAM, UL Subframe=2,3,4,7,8,9)	X	18.02	90.95	24.20	3.23	80.0	± 9.6 %
<u> </u>		Y	100.00	116.06	29.45		80.0	 -
10404		Z	100.00	117.09	29.64		80.0	
10481- AAA	LTE-TDD (SC-FDMA, 50% RB, 1.4 MHz, 64-QAM, UL Subframe=2,3,4,7,8,9)	X	16.69	89.16	23.39	3.23	80.0	± 9.6 %
		Υ	78.52	110.97	27.74	 	80.0	
10400	LTC TDD (00	Z	100.00	114.83	28.52		80.0	
10482- AAB	LTE-TDD (SC-FDMA, 50% RB, 3 MHz, QPSK, UL Subframe=2,3,4,7,8,9)	X	8.60	82.86	21.58	2.23	80.0	± 9.6 %
		Y	6.37	80.68	19.69		80.0	
10483-		Ž	52.06	110.60	28.35		80.0	
AAB	LTE-TDD (SC-FDMA, 50% RB, 3 MHz, 16-QAM, UL Subframe=2,3,4,7,8,9)	X	12.06	85.41	22.66	2.23	80.0	± 9.6 %
		Υ	17.37	91.48	23.08		80.0	
10484-		Z	100.00	115.48	29.12		80.0	
10484- AAB	LTE-TDD (SC-FDMA, 50% RB, 3 MHz, 64-QAM, UL Subframe=2,3,4,7,8,9)	Х	11.38	84.32	22.32	2.23	80.0	± 9.6 %
		Υ	13.11	87.46	21.88		80.0	
40405		Ž	100.00	115.15	29.01		80.0	
10485- AAD	LTE-TDD (SC-FDMA, 50% RB, 5 MHz, QPSK, UL Subframe=2,3,4,7,8,9)	X	8.70	83.12	22.08	2.23	80.0	± 9.6 %
		Υ	6.99	82.94	21.58		80.0	
40400		Z	26.69	104.60	28.39		80.0	
10486- AAD	LTE-TDD (SC-FDMA, 50% RB, 5 MHz, 16-QAM, UL Subframe=2,3,4,7,8,9)	X	6.25	75.65	19.36	2.23	80.0	± 9.6 %
		Y	4.71	73.88	17.80		80.0	
1010		Z	7.77	82.03	20.93		80.0	
10487- AAD	LTE-TDD (SC-FDMA, 50% RB, 5 MHz, 64-QAM, UL Subframe=2,3,4,7,8,9)	X	6.19	75.17	19.19	2.23	80.0	± 9.6 %
		Υ	4.58	73.14	17.50		80.0	
40400		<u>z</u>	7.10	80.36	20.33		80.0	
10488- AAD	LTE-TDD (SC-FDMA, 50% RB, 10 MHz, QPSK, UL Subframe=2,3,4,7,8,9)	X	8.05	80.66	21.48	2.23	80.0	± 9.6 %
		Y	5.99	79.49	21.25		80.0	
10400	LTC TDD (OO STOWN	Z	10.08	89.23	24.99		80.0	
10489- AAD	LTE-TDD (SC-FDMA, 50% RB, 10 MHz, 16-QAM, UL Subframe=2,3,4,7,8,9)	Х	6.08	74.33	19.47	2.23	80.0	± 9.6 %
		Υ	4.70	73.00	18.85	-	80.0	
10490-	LTE TOD (OC SPILL SOCIETY	Z	5.75	77.22	20.77		80.0	
AAD	LTE-TDD (SC-FDMA, 50% RB, 10 MHz, 64-QAM, UL Subframe=2,3,4,7,8,9)	Х	6.07	73.79	19.30	2.23	80.0	± 9.6 %
		Y	4.74	72.60	18.71		80.0	
10491- AAD	LTE-TDD (SC-FDMA, 50% RB, 15 MHz,	X	5.67 7.20	76.43 77.33	20.47 20.36	2.23	80.0 80.0	± 9.6 %
	QPSK, UL Subframe=2,3,4,7,8,9)	ـــــــــــــــــــــــــــــــــــــ						
		Y	5.44	75.84	20.10		80.0	
10492-	LTE-TDD (SC-FDMA, 50% RB, 15 MHz,	Z	7.08	81.24	22.47		80.0	
AAD	16-QAM, UL Subframe=2,3,4,7,8,9)	X	6.12	72.85	19.06	2.23	80.0	± 9.6 %
		Y	4.82	71.42	18.57		80.0	
	_ 	Z	5.37	74.04	19.89		80.0	

10493-	LTE-TDD (SC-FDMA, 50% RB, 15 MHz,	X	6.14	72.54	18.97	2.23	80.0	± 9.6 %
AAD	64-QAM, UL Subframe=2,3,4,7,8,9)			74.40	40.40	"	20.0	
		Y	4.86	71.18	18.48		80.0	
10494-	LTE-TDD (SC-FDMA, 50% RB, 20 MHz,	Z X	5.36 8.31	73.62 79.62	19.72 20.98	2.23	80.0 80.0	± 9.6 %
AAE	QPSK, UL Subframe=2,3,4,7,8,9)	_^_	0.51	79.02	20.90	. 2.23	00.0	± 9.0 /6
		Υ	6.15	77.89	20.70		80.0	
		Z	8.68	84.61	23.48		80.0	
10495- AAE	LTE-TDD (SC-FDMA, 50% RB, 20 MHz, 16-QAM, UL Subframe=2,3,4,7,8,9)	Х	6.32	73.62	19.32	2.23	80.0	± 9.6 %
		Υ	4.90	71.93	18.81		80.0	
		Z	5.49	74.66	20.19		80.0	
10496- AAE	LTE-TDD (SC-FDMA, 50% RB, 20 MHz, 64-QAM, UL Subframe=2,3,4,7,8,9)	X	6.28	73.03	19.14	2.23	80.0	± 9.6 %
		Υ	4.92	71.46	18.66		80.0	
		Z	5.43	73.91	19.92		80.0	
10497- AAA	LTE-TDD (SC-FDMA, 100% RB, 1.4 MHz, QPSK, UL Subframe=2,3,4,7,8,9)	Х	7.65	81.23	20.62	2.23	80.0	± 9.6 %
	<u> </u>	Y	3.65	72.58	15.66		80.0	
		Z	21.09	94.73	22.69		80.0	
10498- AAA	LTE-TDD (SC-FDMA, 100% RB, 1.4 MHz, 16-QAM, UL Subframe=2,3,4,7,8,9)	×	5.65	74.32	17.51	2.23	80.0	± 9.6 %
		Y	2.09	63.47	10.71		80.0	
		Z	2.52	66.12	11.86		80.0	
10499- AAA	LTE-TDD (SC-FDMA, 100% RB, 1.4 MHz, 64-QAM, UL Subframe=2,3,4,7,8,9)	Х	5.60	73.85	17.24	2.23	80.0	± 9.6 %
	<u> </u>	Y	2.00	62.76	10.22		80.0	
		Z	2.24	64.62	11.02		80.0	
10500- AAB	LTE-TDD (SC-FDMA, 100% RB, 3 MHz, QPSK, UL Subframe=2,3,4,7,8,9)	Х	7.98	81.23	21.57	2.23	80.0	± 9.6 %
•		Υ	6.26	80.85	21.25		80.0	
		Z	14.66	95.46	26.32		80.0	
10501- AAB_	LTE-TDD (SC-FDMA, 100% RB, 3 MHz, 16-QAM, UL Subframe=2,3,4,7,8,9)	Х	6.12	74.87	19.30	2.23	80.0	± 9.6 %
		Y	4.73	73.59	18.23		80.0	
		Z	6.73	79.86	20.79		80.0	
10502- AAB	LTE-TDD (SC-FDMA, 100% RB, 3 MHz, 64-QAM, UL Subframe=2,3,4,7,8,9)	Х	6.10	74.47	19.13	2.23	80.0	± 9.6 %
		Υ	4.73	73.21	18.02		80.0	
		Z	6.58	79.10	20.44		80.0	
10503- AAD	LTE-TDD (SC-FDMA, 100% RB, 5 MHz, QPSK, UL Subframe=2,3,4,7,8,9)	Х	7.94	80.44	21.39	2.23	80.0	± 9.6 %
		Y	5.89	79.20	21.13		80.0	
		Z	9.82	88.78	24.83		80.0	
10504- AAD	LTE-TDD (SC-FDMA, 100% RB, 5 MHz, 16-QAM, UL Subframe=2,3,4,7,8,9)	X	6.06	74.25	19.42	2.23	80.0	± 9.6 %
		Y	4.67	72.88	18.78		80.0	
10		Z	5.71	77.06	20.69		80.0	
10505- AAD	LTE-TDD (SC-FDMA, 100% RB, 5 MHz, 64-QAM, UL Subframe=2,3,4,7,8,9)	X	6.04	73.70	19.25	2.23	80.0	± 9.6 %
		Y	4.70	72.48	18.64		80.0	
40500		Z	5.62	76.28	20.40		80.0	
10506- AAD	LTE-TDD (SC-FDMA, 100% RB, 10 MHz, QPSK, UL Subframe=2,3,4,7,8,9)	×	8.23	79.46	20.92	2.23	80.0	± 9.6 %
		Υ	6.08	77.69	20.61		80.0	
		Z	8.55	84.33	23.37		80.0	
10507- AAD	LTE-TDD (SC-FDMA, 100% RB, 10	X	6.29	73.56	19.28	2.23	80.0	± 9.6 %
AAD	MHz, 16-QAM, UL Subframe=2,3,4,7,8,9)							
AAD	MHz, 16-QAM, UL Subframe=2,3,4,7,8,9)	Y	4.88	71.86	18.77		80.0	

10508-	LTE-TDD (SC-FDMA, 100% RB, 10	Τx	6.26	72.96	10.40	T 0.00	T	
AAD	MHz, 64-QAM, UL Subframe=2,3,4,7,8,9)		0.20	12.90	19.10	2.23	80.0	± 9.6 %
		† _Y	4.90	71.38	19.60	 		
		Ż	5.41	73.81	18.62	 -	80.0	
10509-	LTE-TDD (SC-FDMA, 100% RB, 15	X	7.61	76.55	19.87 19.89	2.23	80.0	1000
AAD	MHz, QPSK, UL Subframe=2,3,4,7,8,9)				10.00	2.20	80.0	± 9.6 %
		Y	5.85	74.80	19.56		80.0	
10510-	LTE-TDD (SC-FDMA, 100% RB, 15	Z	7.10	78.86	21.43		80.0	
AAD	MHz, 16-QAM, UL Subframe=2,3,4,7,8,9)	X	6.61	72.71	18.99	2.23	80.0	± 9.6 %
		Υ	5.25	70.97	18.53	 	80.0	
10511	LTE TOD (OO TOUR	Z	5.63	72.87	19.56	 	80.0	+
10511- AAD	LTE-TDD (SC-FDMA, 100% RB, 15 MHz, 64-QAM, UL Subframe=2,3,4,7,8,9)	X	6.56	72.25	18.87	2.23	80.0	± 9.6 %
		Y	5.26	70.60	18.43	 	80.0	 -
10515		Z	5.60	72.35	19.38	 	80.0	
10512- LTE-TDD (SC-FDMA, 100% RB, 2 AAE MHz, QPSK, UL Subframe=2,3,4,	LTE-TDD (SC-FDMA, 100% RB, 20 MHz, QPSK, UL Subframe=2,3,4,7,8,9)	Х	8.64	79.13	20.66	2.23	80.0	± 9.6 %
	 	Y	6.45	77.03	20.24		80.0	
10513-	LTE-TDD (SC EDMA 4000) DD 00	Z	8.55	82.55	22.59		80.0	 -
AAE	LTE-TDD (SC-FDMA, 100% RB, 20 MHz, 16-QAM, UL Subframe=2,3,4,7,8,9)	X	6.66	73.45	19.25	2.23	80.0	± 9.6 %
		Υ	5.19	71.42	18.71		80.0	
10514-	LTE TOD (CC EDMA 4000) PD 00	Z	5.63	73.53	19.83		80.0	
AAE	LTE-TDD (SC-FDMA, 100% RB, 20 MHz, 64-QAM, UL Subframe=2,3,4,7,8,9)	X	6.51	72.73	19.04	2.23	80.0	± 9.6 %
		LΫ́	5.14	70.84	18.53		80.0	
10515-	IEEE 000 441 AVIII III	Z	5.51	72.71	19.55		80.0	
AAA	IEEE 802.11b WiFi 2.4 GHz (DSSS, 2 Mbps, 99pc duty cycle)	X	0.99	64.09	15.51	0.00	150.0	±9.6 %
		Y	0.91	63.36	14.83		150.0	
10516-	IEEE 802.11b WiFi 2.4 GHz (DSSS, 5.5	Z	1.02	66.28	17.27	 _	150.0	
AAA	Mbps, 99pc duty cycle)	Ŷ	0.99	80.49 75.52	22.15	0.00	150.0	± 9.6 %
		ż	100.00	176.41	18.82		150.0	
10517-	IEEE 802.11b WiFi 2.4 GHz (DSSS, 11	X	0.89	67.15	49.28 16.75	-0.00	150.0	
AAA	Mbps, 99pc duty cycle)	Y	0.78	65.73	15.58	0.00	150.0	± 9.6 %
		Z	1.04	72.66	20.23		150.0	
10518- AAB	IEEE 802.11a/h WiFi 5 GHz (OFDM, 9 Mbps, 99pc duty cycle)	X	4.78	67.01	16.39	0.00	150.0 150.0	± 9.6 %
		Y	4.49	66.85	16.32		150.0	
10519-	IEEE 900 440% NATE & DOLLARS	Z	4.53	67.52	16.77		150.0	
AAB	IEEE 802.11a/h WiFi 5 GHz (OFDM, 12 Mbps, 99pc duty cycle)	Х	5.04	67.34	16.53	0.00	150.0	± 9.6 %
	 	Y	4.68	67.08	16.44		150.0	
10520-	IEEE 802.11a/h WiFi 5 GHz (OFDM, 18	Z	4.70	67.72	16.87		150.0	
AAB	Mbps, 99pc duty cycle)	X	4.88	67.34	16.47	0.00	150.0	± 9.6 %
		Y	4.53	67.04	16.36		150.0	
10521- AAB	IEEE 802.11a/h WiFi 5 GHz (OFDM, 24 Mbps, 99pc duty cycle)	X	4.56 4.81	67.71 67.36	16.81 16.46	0.00	150.0 150.0	± 9.6 %
		Y	4.46	67.02	16.34		150.0	
40500		Ζ	4.49	67.71	16.81		150.0	
10522- AAB	IEEE 802.11a/h WiFi 5 GHz (OFDM, 36 Mbps, 99pc duty cycle)	Х	4.84	67.20	16.43	0.00	150.0	± 9.6 %
_		Y	4.52	67.14	16.44		150.0	
		Z	4.56	67.84	16.91		150.0	

10523- AAB	IEEE 802.11a/h WiFi 5 GHz (OFDM, 48 Mbps, 99pc duty cycle)	Х	4.71	67.20	16.33	0.00	150.0	± 9.6 %
770	wibps, sope duty cycle)	Y	4.40	66.99	16.27		150.0	
		Z	4.45	67.74	16.78		150.0	
10524- AAB	IEEE 802.11a/h WiFi 5 GHz (OFDM, 54 Mbps, 99pc duty cycle)	X	4.80	67.20	16.44	0.00	150.0	± 9.6 %
	i i i i i i i i i i i i i i i i i i i	Y	4.47	67.06	16.40		150.0	
		Z	4.50	67.76	16.88		150.0	
10525- AAB	IEEE 802.11ac WiFi (20MHz, MCS0, 99pc duty cycle)	X	4.73	66.25	16.04	0.00	150.0	± 9.6 %
		Y	4.46	66.08	15.99		150.0	
		Z	4.50	66.81	16.47		150.0	
10526- AAB	IEEE 802.11ac WiFi (20MHz, MCS1, 99pc duty cycle)	X	4.96	66.67	16.18	0.00	150.0	± 9.6 %
		Υ	4.62	66.45	16.13		150.0	
		Z	4.66	67.17	16.61		150.0	
10527- AAB	IEEE 802.11ac WiFi (20MHz, MCS2, 99pc duty cycle)	Х	4.88	66.68	16.16	0.00	150.0	± 9.6 %
		Y	4.55	66.41	16.07		150.0	
		Z	4.59	67.15	16.56		150.0	_
10528- AAB	IEEE 802.11ac WiFi (20MHz, MCS3, 99pc duty cycle)	X	4.90	66.70	16.19	0.00	150.0	± 9.6 %
		Y	4.56	66.43	16.10		150.0	
		Z	4.61	67.16	16.59		150.0	
10529- AAB	IEEE 802.11ac WiFi (20MHz, MCS4, 99pc duty cycle)	Х	4.90	66.70	16.19	0.00	150.0	± 9.6 %
	-	Υ	4.56	66.43	16.10		150.0	
10551	(=== 000 44	Z	4.61	67.16	16.59		150.0	
10531- AAB	IEEE 802.11ac WiFi (20MHz, MCS6, 99pc duty cycle)	Х	4.93	66.87	16.22	0.00	150.0	± 9.6 %
		Y	4.55	66.53	16.11		150.0	
		Z	4.59	67.26	16.61		150.0	
10532- AAB	IEEE 802.11ac WiFi (20MHz, MCS7, 99pc duty cycle)	Х	4.78	66.80	16.20	0.00	150.0	± 9.6 %
		Υ	4.41	66.38	16.04	<u>L</u> .	150.0	
		Z	4.46	67.13	16.55		150.0	
10533- AAB	IEEE 802.11ac WiFi (20MHz, MCS8, 99pc duty cycle)	X	4.92	66.70	16.16	0.00	150.0	± 9.6 %
		Y	4.57	66.48	16.09		150.0	-
		Z	4.62	67.24	16.59		150.0	
10534- AAB	IEEE 802.11ac WiFi (40MHz, MCS0, 99pc duty cycle)	Х	5.39	66.90	16.23	0.00	150.0	± 9.6 %
		Y	5.12	66.55	16.19		150.0	
		Z	5.14	67.09	16.56		150.0	
10535- AAB	IEEE 802.11ac WiFi (40MHz, MCS1, 99pc duty cycle)	X	5.48	67.05	16.29	0.00	150.0	± 9.6 %
	-	Y	5.20	66.78	16.29	ļ	150.0	<u> </u>
40500	IEEE 000 44	Z	5.21	67.31	16.67		150.0	
10536- AAB	IEEE 802.11ac WiFi (40MHz, MCS2, 99pc duty cycle)	X	5.33	67.03	16.27	0.00	150.0	± 9.6 %
	 	Y	5.06	66.69	16.23		150.0	
4050=	IEEE 000 44- WEEL (1019)	Z	5.09	67.28	16.63	 	150.0	
10537- AAB	IEEE 802.11ac WiFi (40MHz, MCS3, 99pc duty cycle)	X	5.40	66.99	16.24	0.00	150.0	± 9.6 %
		Y	5.11	66.65	16.21	 	150.0	
10500	IEEE 000 44 18051 (4010)	Z	5.14	67.22	16.60		150.0	
10538- AAB	IEEE 802.11ac WiFi (40MHz, MCS4, 99pc duty cycle)	X	5.53	67.09	16.33	0.00	150.0	± 9.6 %
	 	Υ	5.20	66.67	16.26		150.0	<u> </u>
40545	1555 000 44 1455 1555 1555 1555 1555 155	Z	5.22	67.20	16.63		150.0	
10540- AAB	IEEE 802.11ac WiFi (40MHz, MCS6, 99pc duty cycle)	X	5.41	67.00	16.30	0.00	150.0	± 9.6 %
		Y	5.14	66.71	16.30		150.0	
		Z	5.16	67.23	16.67		150.0	

10541-	IEEE 802.11ac WiFi (40MHz, MCS7,							gust 22, 20 i
_AAB	99pc duty cycle)	_ X	5.42	67.02	16.32	0.00	150.0	± 9.6 %
		Y	5.11	66.54	16.21		150.0	
10542-	IEEE 200 44- MEET (400 H)	Z	5.12	67.08	16.58		150.0	
AAB	IEEE 802.11ac WiFi (40MHz, MCS8, 99pc duty cycle)	X	5.54	66.95	16.29	0.00	150.0	± 9.6 %
		_ \ Y	5.26	66.62	16.26		150.0	
10543-	IEEE 900 44 - 14/15: //01/11	Z	5.28	67.14	16.62		150.0	-
AAB	IEEE 802.11ac WiFi (40MHz, MCS9, 99pc duty cycle)	X	5.67	67.05	16.35	0.00	150.0	± 9.6 %
		Y	5.34	66.68	16.32		150.0	
10544-	IEEE 902 44 - 14/15/ (0014)	Z	5.34	67.15	16.64		150.0	
AAB	IEEE 802.11ac WiFi (80MHz, MCS0, 99pc duty cycle)	Х	5.64	67.00	16.21	0.00	150.0	± 9.6 %
		Y	5.43	66.63	16.17		150.0	
10545	IEEE BOO 110 - WIE! (OO! III - NOO!	Z	5.46	67.13	16.51		150.0	
10545- AAB	IEEE 802.11ac WiFi (80MHz, MCS1, 99pc duty cycle)	X	5.86	67.34	16.31	0.00	150.0	± 9.6 %
	·	<u> Y</u>	5.66	67.18	16.39	1	150.0	
10546-	IEEE 900 446-18/ET (001 TE	Z	5.67	67.64	16.72		150.0	
AAB	IEEE 802.11ac WiFi (80MHz, MCS2, 99pc duty cycle)	X	5.77	67.34	16.33	0.00	150.0	± 9.6 %
		Y	5.50	66.85	16.24		150.0	
10547-	1555 000 44 WIE	Z	5.52	67.32	16.57		150.0	
AAB_	IEEE 802.11ac WiFi (80MHz, MCS3, 99pc duty cycle)	X	5.87	67.43	16.36	0.00	150.0	± 9.6 %
		Y	5.58	66.90	16.26	 	150.0	
40540		Z	5.59	67.39	16.60		150.0	
10548- AAB	IEEE 802.11ac WiFi (80MHz, MCS4, 99pc duty cycle)	X	6.12	68.32	16.77	0.00	150.0	± 9.6 %
		Y	5.96	68.26	16.91	-	150.0	
12		Z	5.88	68.47	17.11		150.0	
10550- AAB	IEEE 802.11ac WiFi (80MHz, MCS6, 99pc duty cycle)	X	5.79	67.25	16.29	0.00	150.0	± 9.6 %
		Y	5.55	66.95	16.31		150.0	
40.54		Z	5.57	67.45	16.65	<u> </u>	150.0	
10551- AAB	IEEE 802.11ac WiFi (80MHz, MCS7, 99pc duty cycle)	X	5.80	67.34	16.30	0.00	150.0	± 9.6 %
		Y	5.53	66.88	16.23		150.0	
		Z	5.55	67.39	16.58		150.0	
10552- AAB	IEEE 802.11ac WiFi (80MHz, MCS8, 99pc duty cycle)	X	5.70	67.13	16.22	0.00	150.0	± 9.6 %
		Y	5.44	66.67	16.13	 -	150.0	-
40550		Z	5.47	67.20	16.49		150.0	 _
10553- AAB	IEEE 802.11ac WiFi (80MHz, MCS9, 99pc duty cycle)	X	5.80	67.16	16.25	0.00	150.0	± 9.6 %
		Υ	5.52	66.70	16.18		150.0	
10554	IEEE 000 44	Z	5.54	67.19	16.52	-	150.0	
10554- AAC	IEEE 802.11ac WiFi (160MHz, MCS0, 99pc duty cycle)	×	6.03	67.39	16.30	0.00	150.0	± 9.6 %
		Y	5.86	67.00	16.26		150.0	
10555-	IEEE 000 11	Z	5.88	67.46	16.57		150.0	
AAC	IEEE 802.11ac WiFi (160MHz, MCS1, 99pc duty cycle)	Х	6.23	67.82	16.48	0.00	150.0	± 9.6 %
		Y	6.01	67.38	16.43		150.0	 -
10556-	IEEE 000 44- 14/25	Z	6.01	67.80	16.72		150.0	
AAC	IEEE 802.11ac WiFi (160MHz, MCS2, 99pc duty cycle)	X	6.21	67.73	16.43	0.00	150.0	± 9.6 %
		Y	6.02	67.38	16.42		150.0	
40555		Z	6.04	67.85	16.74		150.0	
10557- AAC	IEEE 802.11ac WiFi (160MHz, MCS3, 99pc duty cycle)	X	6.21	67.74	16.46	0.00	150.0	± 9.6 %
		Ŷ	5.97	67.26	16.38		150.0	

40550	LIEE COO 44 INIE! (4COM! I MOCA	· · ·	6.27	67.93	16.57	0.00	150.0	± 9.6 %
10558- AAC	IEEE 802.11ac WiFi (160MHz, MCS4, 99pc duty cycle)	×	0.27	67.93	10.57	0.00	130.0	1 3.0 %
7770	99pc daty cycle)	Υ	6.02	67.44	16.49		150.0	
		Z	6.04	67.88	16.79		150.0	
10560- AAC	IEEE 802.11ac WiFi (160MHz, MCS6, 99pc duty cycle)	X	6.29	67.82	16.55	0.00	150.0	± 9.6 %
		Υ	6.01	67.26	16.43		150.0	
		Z	6.02	67.70	16.73		150.0	
10561- AAC	IEEE 802.11ac WiFi (160MHz, MCS7, 99pc duty cycle)	X	6.18	67.73	16.55	0.00	150.0	± 9.6 %
		Υ	5.95	67.28	16.48		150.0	
		Z	5.96	67.72	16.78		150.0	
10562- AAC	IEEE 802.11ac WiFi (160MHz, MCS8, 99pc duty cycle)	X	6.34	68.21	16.79	0.00	150.0	± 9.6 %
		Y	6.07	67.66	16.67		150.0	
10-00	VEEE 000 44" 11"E" (400) W. 14000	Z	6.06	68.04	16.94		150.0	. 0 0 8/
10563- AAC	IEEE 802.11ac WiFi (160MHz, MCS9, 99pc duty cycle)	X	6.54	68.35	16.80	0.00	150.0	± 9.6 %
		Y	6.27	67.90	16.75		150.0	
10501	LIEFE DOO 44 - WIFE O 4 OU /DOOG	Z	6.17	68.00	16.88		150.0	1000
10564- _AAA	IEEE 802.11g WiFi 2.4 GHz (DSSS- OFDM, 9 Mbps, 99pc duty cycle)	X	5.13	67.16	16.58	0.46	150.0	± 9.6 %
	-	1	4.83	66.94	16.49		150.0	
10505		Z	4.85	67.53	16.89	0.40	150.0	1000
10565- AAA	IEEE 802.11g WiFi 2.4 GHz (DSSS- OFDM, 12 Mbps, 99pc duty cycle)	×	5.43	67.67	16.90	0.46	150.0	± 9.6 %
_		Y	5.06	67.39	16.81		150.0	
10566- AAA	IEEE 802.11g WiFi 2.4 GHz (DSSS- OFDM, 18 Mbps, 99pc duty cycle)	X	5.07 5.25	67.95 67.56	17.19 16.74	0.46	150.0 150.0	± 9.6 %
AAA	Of Divi, 10 Mops, aspe duty cycle)	Y	4.89	67.24	16.63		150.0	
		Ż	4.91	67.83	17.03		150.0	
10567- AAA	IEEE 802.11g WiFi 2.4 GHz (DSSS- OFDM, 24 Mbps, 99pc duty cycle)	X	5.28	67.94	17.06	0.46	150.0	± 9.6 %
		Y	4.92	67.63	16.99		150.0	
		Z	4.94	68.24	17.40		150.0	
10568- AAA	IEEE 802.11g WiFi 2.4 GHz (DSSS- OFDM, 36 Mbps, 99pc duty cycle)	Х	5.15	67.23	16.47	0.46	150.0	± 9.6 %
		Υ	4.81	67.05	16.42		150.0	
		Z	4.83	67.65	16.83		150.0	
10569- AAA	IEEE 802.11g WiFi 2.4 GHz (DSSS- OFDM, 48 Mbps, 99pc duty cycle)	Х	5.21	67.93	17.06	0.46	150.0	± 9.6 %
	<u> </u>	Υ	4.89	67.75	17.06		150.0	
	<u> </u>	Z	4.92	68.42	17.51		150.0	<u> </u>
10570- AAA	IEEE 802.11g WiFi 2.4 GHz (DSSS- OFDM, 54 Mbps, 99pc duty cycle)	×	5.25	67.71	16.98	0.46	150.0	± 9.6 %
	<u> </u>	Y	4.91	67.59	16.99	1	150.0	<u> </u>
4055		Z	4.93	68.22	17.41		150.0	<u> </u>
10571- AAA	IEEE 802.11b WiFi 2.4 GHz (DSSS, 1 Mbps, 90pc duty cycle)	Х	1.55	68.26	17.49	0.46	130.0	± 9.6 %
	· · · · · · · · · · · · · · · · ·	Y	1.27	66.22	16.43		130.0	
40570		Z	1.44	69.66	18.90	ļ. <u>.</u>	130.0	
10572- AAA	IEEE 802.11b WiFi 2.4 GHz (DSSS, 2 Mbps, 90pc duty cycle)	X	1.60	69.11	17.93	0.46	130.0	± 9.6 %
		Y	1.29	67.00	16.87	 	130.0	_
40550	LEEF OOD 441 MORE 2 COM STORY	Z	1.50	70.89	19.56		130.0	
10573- AAA	IEEE 802.11b WiFi 2.4 GHz (DSSS, 5.5 Mbps, 90pc duty cycle)	X	100.00	141.39	37.07	0.46	130.0	± 9.6 %
		Υ	46.60	130.15	33.95	1	130.0	
1055		Z	100.00	156.98	42.98	1	130.0	
10574- AAA	IEEE 802.11b WiFi 2.4 GHz (DSSS, 11 Mbps, 90pc duty cycle)	×	2.35	79.26	22.24	0.46	130.0	± 9.6 %
		Υ	1.71	75.87	20.88		130.0	
		Z	3.27	90.44	27.60		130.0	

10575-	IEEE 900 14 a WEE O 4 OUT (DOOR							
AAA	IEEE 802.11g WiFi 2.4 GHz (DSSS- OFDM, 6 Mbps, 90pc duty cycle)	X	4.96	67.05	16.69	0.46	130.0	± 9.6 %
	Or Bini, o Mbps, sope duty cycle)	+ 52	4.05		 			
		Y	4.65	66.85	16.61		130.0	
10576-	IEEE 802.11g WiFi 2.4 GHz (DSSS-	 	4.67	67.45	17.02	<u> </u>	130.0	
AAA	OFDM, 9 Mbps, 90pc duty cycle)		4.99	67.21	16.75	0.46	130.0	± 9.6 %
	-	<u>Y</u>	4.68	67.02	16.67		130.0	
10577-	IEEE 802.11g WiFi 2.4 GHz (DSSS-	Z	4.70	67.64	17.09		130.0	
AAA	OFDM, 12 Mbps, 90pc duty cycle)	Х	5.25	67.57	16.93	0.46	130.0	± 9.6 %
		<u> </u>	4.87	67.30	16.84		130.0	
10578-	IEEE 802.11g WiFi 2.4 GHz (DSSS-	Z	4.88	67.89	17.24		130.0	
AAA	OFDM, 18 Mbps, 90pc duty cycle)	X	5.15	67.76	17.03	0.46	130.0	± 9.6 %
	 	<u> </u>	4.77	67.47	16.95		130.0	
10579-	IEEE 802.11g WiFi 2.4 GHz (DSSS-	Z	4.79	68.09	17.37		130.0	
AAA	OFDM, 24 Mbps, 90pc duty cycle)	X	4.94	67.22	16.46	0.46	130.0	± 9.6 %
		<u>Y</u>	4.54	66.75	16.25		130.0	
10580-	IEEE 802.11g WiFi 2.4 GHz (DSSS-	Ž	4.56	67.37	16.68		130.0	
AAA	OFDM, 36 Mbps, 90pc duty cycle)	X	4.98	67.11	16.42	0.46	130.0	± 9.6 %
		Y	4.59	66.80	16.28		130.0	
10581-	IEEE 902 11 - WIE: 0 4 OU - (D000	Z	4.60	67.42	16.71		130.0	
AAA	IEEE 802.11g WiFi 2.4 GHz (DSSS- OFDM, 48 Mbps, 90pc duty cycle)	X	5.08	67.93	17.03	0.46	130.0	± 9.6 %
		Y	4.68	67.53	16.91		130.0	
10582-	IEEE 902 44 - WEE: 0 4 OUT (DOOR	Z	4.71	68.21	17.36		130.0	
AAA_	IEEE 802.11g WiFi 2.4 GHz (DSSS- OFDM, 54 Mbps, 90pc duty cycle)	Х	4.90	66.94	16.26	0.46	130.0	± 9.6 %
	<u> </u>	Y	4.48	66.52	16.04		130.0	
10583-	1555 000 44 % 14451 - 014	Z	4.49	67.13	16.46		130.0	
AAB	IEEE 802.11a/h WiFi 5 GHz (OFDM, 6 Mbps, 90pc duty cycle)	X	4.96	67.05	16.69	0.46	130.0	± 9.6 %
	<u> </u>	Υ	4.65	66.85	16.61		130.0	
10584-	IEEE 000 44 // Laver - Colored	Z	4.67	67.45	17.02		130.0	
AAB	IEEE 802.11a/h WiFi 5 GHz (OFDM, 9 Mbps, 90pc duty cycle)	Х	4.99	67.21	16.75	0.46	130.0	± 9.6 %
	<u> </u>	Y	4.68	67.02	16.67		130.0	
10505	IEEE DOO 44 # 11000	Ž	4.70	67.64	17.09		130.0	
10585- AAB	IEEE 802.11a/h WiFi 5 GHz (OFDM, 12 Mbps, 90pc duty cycle)	X	5.25	67.57	16.93	0.46	130.0	± 9.6 %
		Υ	4.87	67.30	16.84		130.0	
10586-	IEEE OOG 44 . A NAME - CO.	Z	4.88	67.89	17.24		130.0	
AAB	IEEE 802.11a/h WiFi 5 GHz (OFDM, 18 Mbps, 90pc duty cycle)	Х	5.15	67.76	17.03	0.46	130.0	± 9.6 %
	 	<u>Y</u>	4.77	67.47	16.95		130.0	
10587-	LEEE 900 44 - /h W/E' 5 OU 10 FEB 1	Z	4.79	68.09	17.37		130.0	
AAB	IEEE 802.11a/h WiFi 5 GHz (OFDM, 24 Mbps, 90pc duty cycle)	X	4.94	67.22	16.46	0.46	130.0	± 9.6 %
		Y	4.54	66.75	16.25		130.0	
10588-	LIEEE 000 44+ % INCES E OU COMPA	Z	4.56	67.37	16.68		130.0	
AAB	IEEE 802.11a/h WiFi 5 GHz (OFDM, 36 Mbps, 90pc duty cycle)	X	4.98	67.11	16.42	0.46	130.0	± 9.6 %
	 	Y	4.59	66.80	16.28		130.0	
10589-	JEEE 900 44 o/b M/JET 5 OU 1050	Z	4.60	67.42	16.71		130.0	
AAB	IEEE 802.11a/h WiFi 5 GHz (OFDM, 48 Mbps, 90pc duty cycle)	×	5.08	67.93	17.03	0.46	130.0	± 9.6 %
		Y	4.68	67.53	16.91		130.0	
10500	IEEE 000 44. # NEEE	Z	4.71	68.21	17.36		130.0	
10590- AAB	IEEE 802.11a/h WiFi 5 GHz (OFDM, 54 Mbps, 90pc duty cycle)	X	4.90	66.94	16.26	0.46	130.0	± 9.6 %
		Υ	4.48	66.52	16.04		130.0	· · - · -
	1	Z	4.49	67.13	16.46	_	130.0	

August 22, 2018

	I	1 1				- 10	4000	
10591-	IEEE 802.11n (HT Mixed, 20MHz,	X	5.11	67.10	16.77	0.46	130.0	± 9.6 %
AAB	MCS0, 90pc duty cycle)	Y	4.80	66.89	16.71		130.0	
					17.09		130.0	
10592-	IEEE 802.11n (HT Mixed, 20MHz,	Z X	4.81 5.30	67.46 67.44	16.88	0.46	130.0	± 9.6 %
AAB	MCS1, 90pc duty cycle)		5.50			0.40		± 9.0 %
		Y	4.95	67.23	16.84		130.0	
		Z	4.96	67.80	17.22		130.0	
10593- AAB	IEEE 802.11n (HT Mixed, 20MHz, MCS2, 90pc duty cycle)	X	5.24	67.45	16.82	0.46	130.0	± 9.6 %
		Y	4.87	67.14	16.72		130.0	
		Z	4.88	67.71	17.10		130.0	
10594- AAB	IEEE 802.11n (HT Mixed, 20MHz, MCS3, 90pc duty cycle)	Х	5.29	67.56	16.94	0.46	130.0	± 9.6 %
		Y	4.93	67.31	16.88		130.0	
		Z	4.94	67.88	17.26		130.0	
10595- AAB	IEEE 802.11n (HT Mixed, 20MHz, MCS4, 90pc duty cycle)	X	5.29	67.58	16.87	0.46	130.0	± 9.6 %
		Y	4.89	67.27	16.77		130.0	
		Z	4.91	67.86	17.17		130.0	
10596- AAB	IEEE 802.11n (HT Mixed, 20MHz, MCS5, 90pc duty cycle)	Х	5.21	67.55	16.86	0.46	130.0	± 9.6 %
	., , ,	Y	4.83	67.27	16.78		130.0	
		Z	4.85	67.88	17.19		130.0	
10597- AAB	IEEE 802.11n (HT Mixed, 20MHz, MCS6, 90pc duty cycle)	X	5.17	67.54	16.80	0.46	130.0	± 9.6 %
		Y	4.78	67.17	16.65		130.0	-
		Z	4.80	67.76	17.06		130.0	
10598- AAB	IEEE 802.11n (HT Mixed, 20MHz, MCS7, 90pc duty cycle)	Х	5.16	67.82	17.06	0.46	130.0	± 9.6 %
	in out y supu day, systey	Y	4.76	67.40	16.92		130.0	
		Z	4.78	68.01	17.33		130.0	
10599- AAB	IEEE 802.11n (HT Mixed, 40MHz, MCS0, 90pc duty cycle)	X	5.78	67.76	16.95	0.46	130.0	± 9.6 %
	, or pour day, oyers,	Υ	5.50	67.50	16.97		130.0	-
		Z	5.48	67.89	17.25		130.0	
10600- AAB	IEEE 802.11n (HT Mixed, 40MHz, MCS1, 90pc duty cycle)	X	6.01	68.41	17.25	0.46	130.0	± 9.6 %
	into it orbitally dyelo,	Y	5.72	68.21	17.30		130.0	
		Ż	5.66	68.47	17.51		130.0	
10601- AAB	IEEE 802.11n (HT Mixed, 40MHz, MCS2, 90pc duty cycle)	X	5.85	68.03	17.07	0.46	130.0	± 9.6 %
	mose, cope day syster	Y	5.55	67.76	17.09		130.0	-
		Z	5.52	68.13	17.36	 	130.0	
10602- AAB	IEEE 802.11n (HT Mixed, 40MHz, MCS3, 90pc duty cycle)	X	5.97	68.13	17.04	0.46	130.0	± 9.6 %
		Y	5.67	67.88	17.06	 -	130.0	
		Z	5.65	68.28	17.35	1	130.0	
10603- AAB	IEEE 802.11n (HT Mixed, 40MHz, MCS4, 90pc duty cycle)	X	6.09	68.50	17.35	0.46	130.0	± 9.6 %
		Y	5.71	68.06	17.28	t	130.0	
		Z	5.71	68.52	17.60	1	130.0	
10604- AAB	IEEE 802.11n (HT Mixed, 40MHz, MCS5, 90pc duty cycle)	X	5.80	67.77	16.98	0.46	130.0	± 9.6 %
		Y	5.51	67.48	16.98	_	130.0	
		Z	5.55	68.08	17.37	1	130.0	
10605- AAB	IEEE 802.11n (HT Mixed, 40MHz, MCS6, 90pc duty cycle)	Х	5.89	68.00	17.10	0.46	130.0	± 9.6 %
		Y	5.67	67.99	17.24		130.0	
		Z	5.64	68.35	17.51	_	130.0	_
10606- AAB	IEEE 802.11n (HT Mixed, 40MHz, MCS7, 90pc duty cycle)	X	5.66	67.48	16.72	0.46	130.0	± 9.6 %
	, , , , , , , , , , , , , , , , , , , ,	Y	5.34	67.07	16.63	1	130.0	
		Z	5.34		16.94			1

10607-	IEEE 802.11ac WiFi (20MHz, MCS0,	X	4.93	66.37	16.37	0.46	120.0	1000
_AAB	90pc duty cycle)			00.07	10.37	0.46	130.0	± 9.6 %
		Y	4.64	66.20	16.32		130.0	
10608-	IEEE 802.11ac WiFi (20MHz, MCS1,	Z	4.67	66.86	16.76		130.0	
AAB	90pc duty cycle)	X	5.17	66.81	16.52	0.46	130.0	± 9.6 %
		- Y	4.82	66.61	16.49		130.0	
10609-	IEEE 802.11ac WiFi (20MHz, MCS2,	Z	4.85	67.26	16.93		130.0	
AAB	90pc duty cycle)	X	5.06	66.74	16.42	0.46	130.0	± 9.6 %
		Y	4.71	66.45	16.33		130.0	
10610-	IEEE 802.11ac WiFi (20MHz, MCS3,	Z	4.74	67.12	16.77		130.0	
AAB	90pc duty cycle)	X	5.12	66.88	16.56	0.46	130.0	± 9.6 %
		_ <u>Y</u>	4.76	66.62	16.49		130.0	
10611-	IEEE 802.11ac WiFi (20MHz, MCS4,	Z	4.79	67.28	16.94		130.0	
AAB	90pc duty cycle)	X	5.06	66.78	16.45	0.46	130.0	± 9.6 %
		Y	4.68	66.42	16.34		130.0	
10612-	IEEE 802.11ac WiFi (20MHz, MCS5,	Z	4.71	67.09	16.79		130.0	
AAB	90pc duty cycle)	X	5.07	66.89	16.47	0.46	130.0	± 9.6 %
		Y	4.69	66.60	16.39		130.0	
10613-	IEEE 802.11ac WiFi (20MHz, MCS6,	Z	4.72	67.29	16.86		130.0	
AAB	90pc duty cycle)	X	5.09	66.84	16.39	0.46	130.0	± 9.6 %
		Y	4.69	66.47	16.27		130.0	
10614-	IEEE 802.11ac WiFi (20MHz, MCS7,	Z	4.72	67.12	16.71		130.0	
AAB	90pc duty cycle)	X	5.02	67.07	16.64	0.46	130.0	± 9.6 %
	<u> </u>	Y	4.63	66.65	16.50		130.0	
10615-	IEEE 200 44 - 14/E/ (2014)	Z	4.67	67.34	16.97		130.0	
AAB	IEEE 802.11ac WiFi (20MHz, MCS8, 90pc duty cycle)	X	5.05	66.55	16.22	0.46	130.0	± 9.6 %
	 	Y	4.68	66.26	16.11		130.0	
10616-	(FFF 000 44 14/F) (40)	Z	4.71	66.93	16.56		130.0	
AAB	IEEE 802.11ac WiFi (40MHz, MCS0, 90pc duty cycle)	X	5.58	67.01	16.56	0.46	130.0	± 9.6 %
	<u> </u>	Y	5.30	66.67	16.53		130.0	
10617-	NEED DOO 11	Z	5.31	67.17	16.87		130.0	
AAB	IEEE 802.11ac WiFi (40MHz, MCS1, 90pc duty cycle)	Х	5.67	67.15	16.59	0.46	130.0	± 9.6 %
	<u> </u>	Y	5.40	66.96	16.65		130.0	
10618-	IEEE 000 44	Z	5.40	67.43	16.98		130.0	
AAB	IEEE 802.11ac WiFi (40MHz, MCS2, 90pc duty cycle)	X	5.54	67.19	16.63	0.46	130.0	± 9.6 %
	 	Y	5.27	66.91	16.64		130.0	<u> </u>
10619-	IEEE 900 444- 1005 (400 5)	Z	5.28	67.44	17.00		130.0	
AAB	IEEE 802.11ac WiFi (40MHz, MCS3, 90pc duty cycle)	Х	5.56	66.99	16.47	0.46	130.0	± 9.6 %
		Y	5.29	66.74	16.49		130.0	
10620-	IEEE 200 44 MUET (100 H)	Z	5.29	67.20	16.82		130.0	
AAB_	IEEE 802.11ac WiFi (40MHz, MCS4, 90pc duty cycle)	X	5.71	67.17	16.61	0.46	130.0	± 9.6 %
	 	Y	5.37	66.74	16.54		130.0	
10621-	IEEE 902 110-14/5 /404 5: 140-5	Z	5.37	67.21	16.87		130.0	
AAB	IEEE 802.11ac WiFi (40MHz, MCS5, 90pc duty cycle)	Х	5.67	67.21	16.74	0.46	130.0	± 9.6 %
 -	 	Υ	<u>5</u> .36	66.85	16.72	_	130.0	
10622-	JEEF 900 44 MEET (40) #1	Z	5.37	67.34	17.05		130.0	
AAB	IEEE 802.11ac WiFi (40MHz, MCS6, 90pc duty cycle)	X	5.65	67.25	16.75	0.46	130.0	± 9.6 %
		Y	5.40	67.10	16.83		130.0	
		Z	5.39	67.52	17.14		130.0	

10000	VEET 000 44 MEET (40141) 14007	1 4 1	F FA	07.04	40.55	0.40	4200	1000
10623-	IEEE 802.11ac WiFi (40MHz, MCS7,	X	5.59	67.04	16.55	0.46	130.0	± 9.6 %
AAB	90pc duty cycle)	Y	5.26	66.55	16.43		130.0	
		Z	5.26	67.02	16.43		130.0	
10624-	IEEE 802.11ac WiFi (40MHz, MCS8,	$\frac{2}{X}$	5.72	67.02	16.59	0.46	130.0	± 9.6 %
AAB	90pc duty cycle)	^	J.72	07.01	10.58	0.40	130.0	± 3.0 /0
<u> </u>	sope daty cycle)	 	5.45	66.76	16.60		130.0	
		Ż	5.45	67.20	16.91		130.0	
10625-	IEEE 802.11ac WiFi (40MHz, MCS9,	X	6.03	67.67	16.96	0.46	130.0	± 9.6 %
AAB	90pc duty cycle)	^	0.03	07.07	10.50	0.40	130.0	£ 8.0 /6
AAD	30pc daty cycle)	Y	5.87	67.91	17.22		130.0	
		Z	5.76	68.04	17.38		130.0	
10626-	IEEE 802.11ac WiFi (80MHz, MCS0,	X	5.81	67.03	16.49	0.46	130.0	± 9.6 %
AAB	90pc duty cycle)	^	3.01	07.03	10.43	Ų. 4 0	130.0	± 3.0 /6
770	Sope daty cycle)	Y	5.60	66.70	16.47		130.0	
		Ż	5.61	67.15	16.78		130.0	
10627-	IEEE 802.11ac WiFi (80MHz, MCS1,	X	6.05	67.45	16.63	0.46	130.0	± 9.6 %
AAB	90pc duty cycle)	1 ^ 1	0.03	67.45	10.03	0.40	130.0	± 9.0 %
AAD	90pc duty cycle)	Y	5.90	67.46	16.82		130.0	
		Z	5.89	67.86	17.10		130.0	
10628-	IEEE 802.11ac WiFi (80MHz, MCS2,	$\frac{2}{X}$	5.90	67.86	16.49	0.46	130.0	± 9.6 %
AAB	90pc duty cycle)	^	J. J U	07.20	10.49	0.40	130.0	5.0 70
AAD	30pc duty cycle)	TY	5.65	66.83	16.44		130.0	
	1	Z			16.72		130.0	
10600	IEEE 902 11cc WiEi (90MU- MOSS	<u>Z</u>	5.64	67.23 67.37		0.40		1000
10629- AAB	IEEE 802.11ac WiFi (80MHz, MCS3,	^	6.01	07.37	16.53	0.46	130.0	± 9.6 %
AAD	90pc duty cycle)	Y	5.73	66.92	16.48		130.0	<u> </u>
		Z	5.73 5.72					
10020	JEEE 000 440- WIE (00MH- MOD4			67.32	16.76	0.40	130.0	1000
10630-	IEEE 802.11ac WiFi (80MHz, MCS4,	X	6.52	69.01	17.35	0.46	130.0	± 9.6 %
AAB	90pc duty cycle)	+			4=		100.0	
		Ϋ́	6.39	69.08	17.54		130.0	
10001		Z	6.23	69.06	17.62		130.0	
10631-	IEEE 802.11ac WiFi (80MHz, MCS5,	Х	6.47	68.93	17.48	0.46	130.0	± 9.6 %
AAB	90pc duty cycle)				1			
_		Y	6.08	68.29	17.35		130.0	
10000		Ž	6.04	68.60	17.59		130.0	
10632- AAB	IEEE 802.11ac WiFi (80MHz, MC\$6, 90pc duty cycle)	X	6.09	67.71	16.89	0.46	130.0	± 9.6 %
		Υ	5.86	67.50	16.98		130.0	
		Z	5.85	67.92	17.27		130.0	
10633- AAB	IEEE 802.11ac WiFi (80MHz, MCS7, 90pc duty cycle)	X	6.03	67.58	16.67	0.46	130.0	± 9.6 %
		Y	5.68	66.89	16.50		130.0	
		Z	5.69	67.38	16.83		130.0	
10634-	IEEE 802.11ac WiFi (80MHz, MCS8,	X	6.01	67.57	16.72	0.46	130.0	± 9.6 %
AAB	90pc duty cycle)				'			
		Υ	5.67	66.94	16.58		130.0	
		Z	5.68	67.40	16.89		130.0	
10635- AAB	IEEE 802.11ac WiFi (80MHz, MCS9, 90pc duty cycle)	X	5.89	66.92	16.15	0.46	130.0	± 9.6 %
		Y	5.55	66.28	15.98	 	130.0	
		Ż	5.55	66.70	16.28		130.0	
10636-	IEEE 802.11ac WiFi (160MHz, MCS0,	X	6.20	67.41	16.57	0.46	130.0	± 9.6 %
AAC	90pc duty cycle)					0.40		1 9.0 %
		Y	6.03	67.08	16.57	1	130.0	ļ
10007	IEEE 000 44 18/51 /4001 Pt - 1105 :	Z	6.04	67.48	16.84	<u> </u>	130.0	
10637- AAC	IEEE 802.11ac WiFi (160MHz, MCS1, 90pc duty cycle)	X	6.42	67.92	16.80	0.46	130.0	± 9.6 %
		Y	6.22	67.58	16.80		130.0	
		Z	6.21	67.94	17.05		130.0	
					16.69	0.46	130.0	± 9.6 %
10638- AAC	IEEE 802.11ac WiFi (160MHz, MCS2, 90pc duty cycle)	X	6.37	67.75	10.00	0.10	130.0	2 0.0 70
10638- AAC	IEEE 802.11ac WiFi (160MHz, MCS2, 90pc duty cycle)	X	6.22	67.75	16.76	0.10	130.0	1 0.0 %

10639-	IEEE 802.11ac WiFi (160MHz, MCS3,	TX	0.40	T 0= 4.	·			gust 22, 20°
AAC	90pc duty cycle)		6.40	67.84	16.78	0.46	130.0	± 9.6 %
		Y	6.16	67.39	16.73		130.0	
10640-	IEEE 802.11ac WiFi (160MHz, MCS4,	Z	6.16	67.78	16.99		130.0	
AAC	90pc duty cycle)	×	6.43	67.93	16.78	0.46	130.0	± 9.6 %
		<u>Y</u>	6.17	67.42	16.68		130.0	
10641-	IEEE 802.11ac WiFi (160MHz, MCS5,	Z	6.17	67.80	16.95		130.0	 -
AAC	90pc duty cycle)	X	6.43	67.66	16.66	0.46	130.0	± 9.6 %
		Y	6.23	67.37	16.68		130.0	- -
10642-	IEEE 802.11ac WiFi (160MHz, MCS6,	Z	6.24	67.78	16.96		130.0	
AAC	90pc duty cycle)	X	6.52	68.06	17.01	0.46	130.0	± 9.6 %
		Y	6.25	67.55	16.94		130.0	
10643-	IEEE 800 44 - 18/15/ (400)	Z	6.25	67.94	17.20		130.0	
AAC	IEEE 802.11ac WiFi (160MHz, MCS7, 90pc duty cycle)	Х	6.33	67.69	16.75	0.46	130.0	± 9.6 %
		Υ	6.11	67.31	16.72		130.0	
10644-	JEEE 000 44 - Land	Z	6.10	67.69	16.98	<u> </u>	130.0	
AAC AAC	IEEE 802.11ac WiFi (160MHz, MCS8, 90pc duty cycle)	X	6.58	68.44	17.15	0.46	130.0	± 9.6 %
		Y	6.26	67.77	16.96		130.0	
10645	IEEE 000 44	Z	6.23	68.07	17.19	 	130.0	
10645- AAC	IEEE 802.11ac WiFi (160MHz, MCS9, 90pc duty cycle)	\overline{X}	6.78	68.54	17.13	0.46	130.0	± 9.6 %
		Y	6.61	68.43	17.26		130.0	
40040		Z	6.40	68.24	17.24		130.0	
10646- AAE	LTE-TDD (SC-FDMA, 1 RB, 5 MHz, QPSK, UL Subframe=2,7)	X	24.78	102.91	33.53	9.30	60.0	± 9.6 %
		Y	62.18	133.63	43.81	 	60.0	
40045		Z	100.00	147.17	47.73	 	60.0	-
10647- AAE	LTE-TDD (SC-FDMA, 1 RB, 20 MHz, QPSK, UL Subframe=2,7)	X	26.20	104.83	34.24	9.30	60.0	± 9.6 %
		Υ	61.16	134.29	44.17		60.0	
10010		Z	100.00	148.47	48.28		60.0	
10648- AAA	CDMA2000 (1x Advanced)	X	0.97	66.86	13.86	0.00	150.0	± 9.6 %
		Y	0.59	62.80	9.54		150.0	
		Z	1.00	70.16	13.59		150.0	<u> </u>
10652- AAC	LTE-TDD (OFDMA, 5 MHz, E-TM 3.1, Clipping 44%)	X	5.15	70.12	18.13	2.23	80.0	± 9.6 %
		Y	4.25	69.02	17.48		90.0	
		Z	4.61	71.14	18.58		80.0 80.0	
10653- AAC	LTE-TDD (OFDMA, 10 MHz, E-TM 3.1, Clipping 44%)	Х	5.54	69.21	18.03	2.23	80.0	± 9.6 %
		Y	4.68	67.95	17.51		80.0	
1007:		Z	4.86	69.18	18.22		80.0	
10654- AAC	LTE-TDD (OFDMA, 15 MHz, E-TM 3.1, Clipping 44%)	X	5.43	68.90	18.02	2.23	80.0	± 9.6 %
		Y	4.64	67.55	17.50		80.0	
10.0-		Z	4.78	68.64	18.16		80.0	
10655- AAD	LTE-TDD (OFDMA, 20 MHz, E-TM 3.1, Clipping 44%)	X	5.48	68.99	18.07	2.23	80.0	± 9.6 %
		Y	4.70	67.51	17.53		80.0	
40055		Z	4.83	68.53	18.16		80.0	
10658- AAA	Pulse Waveform (200Hz, 10%)	Х	11.40	81.94	22.18	10.00	50.0	± 9.6 %
		Υ	19.50	92.75	24.13		50.0	
		Z	35.42	102.56	27.13		50.0	
10000	1 1 1 1 1 2 2 1 1 1 1 1 1 1 1 1 1 1 1 1		14.93		22.77	6.99		. 0 0 0/
10659- AAA	Pulse Waveform (200Hz, 20%)	_ X	14.93	87.71	22.11	0.99	60.0	± 9.6 %
	Pulse waveform (200Hz, 20%)	Y	100.00	113.85	27.97	0.99	60.0	± 9.6 %

ES3DV3- SN:3332 August 22, 2018

10660- AAA	Pulse Waveform (200Hz, 40%)	X	100.00	114.86	28.35	3.98	80.0	± 9.6 %
		Y	100.00	110.72	25.06		80.0	
		Z	100.00	114.19	26.61		80.0	
10661- AAA	Pulse Waveform (200Hz, 60%)	Х	100.00	115.39	27.09	2.22	100.0	± 9.6 %
		Y	100.00	109.17	23.03		100.0	
		Z	100.00	117.05	26.45		100.0	T
10662- AAA	Pulse Waveform (200Hz, 80%)	X	100.00	120.85	27.46	0.97	120.0	±9.6%
		Y	100.00	103.08	18.77		120.0	
		Z	100.00	130.20	29.74		120.0	

^E Uncertainty is determined using the max. deviation from linear response applying rectangular distribution and is expressed for the square of the field value.

Calibration Laboratory of

Schmid & Partner
Engineering AG
Zeughausstrasse 43, 8004 Zurich, Switzerland





S Schweizerischer Kalibrierdienst
Service suisse d'étalonnage
Servizio svizzero di taratura
Swiss Calibration Service

Accreditation No.: SCS 0108

Accredited by the Swiss Accreditation Service (SAS)

The Swiss Accreditation Service is one of the signatories to the EA Multilateral Agreement for the recognition of calibration certificates

Client

PC Test

Certificate No: ES3-3347_Mar18

CALIBRATION CERTIFICATE

Object

ES3DV3 - SN:3347

Calibration procedure(s)

QA CAL-01.v9, QA CAL-23.v5, QA CAL-25.v6 Calibration procedure for dosimetric E-field probes 204-05 2018

Calibration date:

March 27, 2018

This calibration certificate documents the traceability to national standards, which realize the physical units of measurements (SI).

The measurements and the uncertainties with confidence probability are given on the following pages and are part of the certificate.

All calibrations have been conducted in the closed laboratory facility: environment temperature (22 ± 3)°C and humidity < 70%.

Calibration Equipment used (M&TE critical for calibration)

Primary Standards	ID	Cal Date (Certificate No.)	Scheduled Calibration
Power meter NRP	SN: 104778	04-Apr-17 (No. 217-02521/02522)	Apr-18
Power sensor NRP-Z91	SN: 103244	04-Apr-17 (No. 217-02521)	Apr-18
Power sensor NRP-Z91	SN: 103245	04-Apr-17 (No. 217-02525)	Apr-18
Reference 20 dB Attenuator	SN: S5277 (20x)	07-Apr-17 (No. 217-02528)	Apr-18
Reference Probe ES3DV2	SN: 3013	30-Dec-17 (No. ES3-3013_Dec17)	Dec-18
DAE4	SN: 660	21-Dec-17 (No. DAE4-660_Dec17)	Dec-18
Secondary Standards	ID ID	Check Date (in house)	Scheduled Check
Power meter E4419B	SN: GB41293874	06-Apr-16 (in house check Jun-16)	In house check: Jun-18
Power sensor E4412A	SN: MY41498087	06-Apr-16 (in house check Jun-16)	In house check: Jun-18
Power sensor E4412A	SN: 000110210	06-Apr-16 (in house check Jun-16)	In house check: Jun-18
RF generator HP 8648C	SN: US3642U01700	04-Aug-99 (in house check Jun-16)	In house check: Jun-18
Network Analyzer HP 8753E	SN: 11S37390585	18-Oct-01 (in house check Oct-17)	In house check: Oct-18

Name Function Signature

Calibrated by: Michael Weber Laboratory Technician

Approved by: Katja Pokovic Technical Manager

Issued: March 27, 2018

This calibration certificate shall not be reproduced except in full without written approval of the laboratory.

Certificate No: ES3-3347_Mar18

Page 1 of 39

Calibration Laboratory of

Schmid & Partner
Engineering AG
Zeughausstrasse 43, 8004 Zurich, Switzerland





S Schweizerischer Kalibrierdienst
C Service suisse d'étalonnage
Servizio svizzero di taratura
Swiss Calibration Service

Accreditation No.: SCS 0108

Accredited by the Swiss Accreditation Service (SAS)

The Swiss Accreditation Service is one of the signatories to the EA Multilateral Agreement for the recognition of calibration certificates

Glossary:

TSL NORMx,y,z tissue simulating liquid sensitivity in free space

ConvF

sensitivity in TSL / NORMx,y,z

DCP

diode compression point

CF A, B, C, D crest factor (1/duty_cycle) of the RF signal modulation dependent linearization parameters

Polarization φ

φ rotation around probe axis

Polarization 9

9 rotation around an axis that is in the plane normal to probe axis (at measurement center),

i.e., 9 = 0 is normal to probe axis

Connector Angle

information used in DASY system to align probe sensor X to the robot coordinate system

Calibration is Performed According to the Following Standards:

- a) IEEE Std 1528-2013, "IEEE Recommended Practice for Determining the Peak Spatial-Averaged Specific Absorption Rate (SAR) in the Human Head from Wireless Communications Devices: Measurement Techniques", June 2013
- b) IEC 62209-1, ", "Measurement procedure for the assessment of Specific Absorption Rate (SAR) from hand-held and body-mounted devices used next to the ear (frequency range of 300 MHz to 6 GHz)", July 2016
- c) IEC 62209-2, "Procedure to determine the Specific Absorption Rate (SAR) for wireless communication devices used in close proximity to the human body (frequency range of 30 MHz to 6 GHz)", March 2010
- d) KDB 865664, "SAR Measurement Requirements for 100 MHz to 6 GHz"

Methods Applied and Interpretation of Parameters:

- NORMx,y,z: Assessed for E-field polarization 9 = 0 (f ≤ 900 MHz in TEM-cell; f > 1800 MHz: R22 waveguide).
 NORMx,y,z are only intermediate values, i.e., the uncertainties of NORMx,y,z does not affect the E²-field uncertainty inside TSL (see below ConvF).
- NORM(f)x,y,z = NORMx,y,z * frequency_response (see Frequency Response Chart). This linearization is
 implemented in DASY4 software versions later than 4.2. The uncertainty of the frequency response is included
 in the stated uncertainty of ConvF.
- DCPx,y,z: DCP are numerical linearization parameters assessed based on the data of power sweep with CW signal (no uncertainty required). DCP does not depend on frequency nor media.
- PAR: PAR is the Peak to Average Ratio that is not calibrated but determined based on the signal characteristics
- Ax,y,z; Bx,y,z; Cx,y,z; Dx,y,z; VRx,y,z: A, B, C, D are numerical linearization parameters assessed based on the data of power sweep for specific modulation signal. The parameters do not depend on frequency nor media. VR is the maximum calibration range expressed in RMS voltage across the diode.
- ConvF and Boundary Effect Parameters: Assessed in flat phantom using E-field (or Temperature Transfer Standard for f ≤ 800 MHz) and inside waveguide using analytical field distributions based on power measurements for f > 800 MHz. The same setups are used for assessment of the parameters applied for boundary compensation (alpha, depth) of which typical uncertainty values are given. These parameters are used in DASY4 software to improve probe accuracy close to the boundary. The sensitivity in TSL corresponds to NORMx,y,z * ConvF whereby the uncertainty corresponds to that given for ConvF. A frequency dependent ConvF is used in DASY version 4.4 and higher which allows extending the validity from ± 50 MHz to ± 100 MHz
- Spherical isotropy (3D deviation from isotropy): in a field of low gradients realized using a flat phantom exposed by a patch antenna.
- Sensor Offset: The sensor offset corresponds to the offset of virtual measurement center from the probe tip (on probe axis). No tolerance required.
- Connector Angle: The angle is assessed using the information gained by determining the NORMx (no uncertainty required).

Probe ES3DV3

SN:3347

Manufactured:

March 15, 2012

Repaired:

March 15, 2018

Calibrated:

March 27, 2018

Calibrated for DASY/EASY Systems

(Note: non-compatible with DASY2 system!)

March 27, 2018

DASY/EASY - Parameters of Probe: ES3DV3 - SN:3347

Basic Calibration Parameters

	Sensor X	Sensor Y	Sensor Z	Unc (k=2)
Norm $(\mu V/(V/m)^2)^A$	1.15	1.18	1.21	± 10.1 %
DCP (mV) ^B	101.9	105.1	102.9	

Modulation Calibration Parameters

UID	Communication System Name		A dB	B dB√μV	С	D dB	VR mV	Unc ^t (k=2)
0	CW	X	0.0	0.0	1.0	0.00	201.8	±3.3 %
		Y	0.0	0.0	1.0		203.9	
		Z	0.0	0.0	1.0		204.8	

Note: For details on UID parameters see Appendix.

Sensor Model Parameters

Certificate No: ES3-3347_Mar18

	C1 fF	C2 fF	α V-1	T1 ms.V ⁻²	T2 ms.V ⁻¹	T3 ms	T4 V⁻²	T5 V⁻¹	Т6
X	52.41	376.6	35.43	28.01	1.852	5.10	0.578	0.488	1.008
Υ	42.65	300.9	34.31	25.12	1.310	5.10	1.279	0.204	1.011
Z	48.12	344.8	35.26	27.10	1.587	5.10	0.868	0.385	1.009

The reported uncertainty of measurement is stated as the standard uncertainty of measurement multiplied by the coverage factor k=2, which for a normal distribution corresponds to a coverage probability of approximately 95%.

A The uncertainties of Norm X,Y,Z do not affect the E²-field uncertainty inside TSL (see Pages 5 and 6).

B Numerical linearization parameter: uncertainty not required.

C Uncertainty is determined using the max. deviation from linear response applying rectangular distribution and is expressed for the square of the field value.

March 27, 2018

DASY/EASY - Parameters of Probe: ES3DV3 - SN:3347

Calibration Parameter Determined in Head Tissue Simulating Media

f (MHz) ^C	Relative Permittivity ^F	Conductivity (S/m) F	ConvF X	ConvF Y	ConvF Z	Alpha ^G	Depth ^G (mm)	Unc (k=2)
750	41.9	0.89	6.77	6.77	6.77	0.65	1.32	± 12.0 %
835	41.5	0.90	6.41	6.41	6.41	0.40	1.64	± 12.0 %
1750	40.1	1.37	5.58	5.58	5.58	0.54	1.42	± 12.0 %
1900	40.0	1.40	5.36	5.36	5.36	0.80	1.16	± 12.0 %
2300	39.5	1.67	5.11	5.11	5.11	0.74	1.29	± 12.0 %
2450	39.2	1.80	4.81	4.81	4.81	0.80	1.24	± 12.0 %
2600	39.0	1.96	4.66	4.66	4.66	0.75	1.25	± 12.0 %

^c Frequency validity above 300 MHz of ± 100 MHz only applies for DASY v4.4 and higher (see Page 2), else it is restricted to ± 50 MHz. The uncertainty is the RSS of the ConvF uncertainty at calibration frequency and the uncertainty for the indicated frequency band. Frequency validity below 300 MHz is ± 10, 25, 40, 50 and 70 MHz for ConvF assessments at 30, 64, 128, 150 and 220 MHz respectively. Above 5 GHz frequency validity can be extended to ± 110 MHz.

At frequencies below 3 CHz the weight of the properties of the convF assessments at 30, 44, 128, 150 and 220 MHz respectively.

At frequencies below 3 GHz, the validity of tissue parameters (ϵ and σ) can be relaxed to \pm 10% if liquid compensation formula is applied to measured SAR values. At frequencies above 3 GHz, the validity of tissue parameters (ϵ and σ) is restricted to \pm 5%. The uncertainty is the RSS of

the ConvF uncertainty for indicated target tissue parameters.

Alpha/Depth are determined during calibration. SPEAG warrants that the remaining deviation due to the boundary effect after compensation is always less than ± 1% for frequencies below 3 GHz and below ± 2% for frequencies between 3-6 GHz at any distance larger than half the probe tip diameter from the boundary.

March 27, 2018

Certificate No: ES3-3347_Mar18

DASY/EASY - Parameters of Probe: ES3DV3 - SN:3347

Calibration Parameter Determined in Body Tissue Simulating Media

f (MHz) ^C	Relative Permittivity ^F	Conductivity (S/m) F	ConvF X	ConvF Y	ConvF Z	Alpha ^G	Depth ^G (mm)	Unc (k=2)
750	55.5	0.96	6.59	6.59	6.59	0.77	1.22	± 12.0 %
835	55.2	0.97	6.37	6.37	6.37	0.80	1.17	± 12.0 %
1750	53.4	1.49	5.17	5.17	5.17	0.49	1.59	± 12.0 %
1900	53.3	1.52	4.94	4.94	4.94	0.52	1.49	± 12.0 %
2300	52.9	1.81	4.74	4.74	4.74	0.80	1.25	± 12.0 %
2450	52.7	1.95	4.64	4.64	4.64	0.75	1.20	± 12.0 %
2600	52.5	2.16	4.49	4.49	4.49	0.80	1.20	± 12.0 %

^c Frequency validity above 300 MHz of ± 100 MHz only applies for DASY v4.4 and higher (see Page 2), else it is restricted to ± 50 MHz. The uncertainty is the RSS of the ConvF uncertainty at calibration frequency and the uncertainty for the indicated frequency band. Frequency validity below 300 MHz is ± 10, 25, 40, 50 and 70 MHz for ConvF assessments at 30, 64, 128, 150 and 220 MHz respectively. Above 5 GHz frequency validity can be extended to ± 110 MHz.

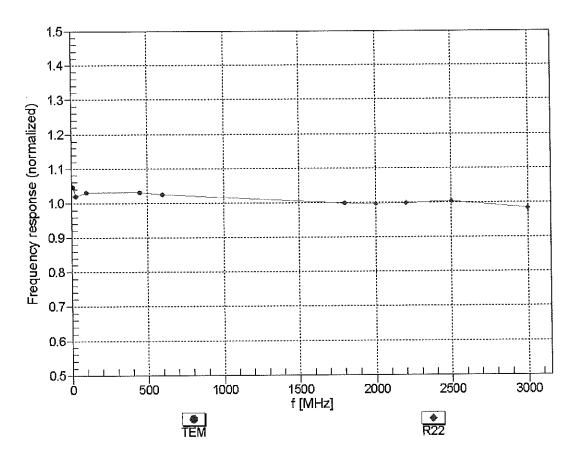
validity can be extended to ± 110 MHz.

At frequencies below 3 GHz, the validity of tissue parameters (ε and σ) can be relaxed to ± 10% if liquid compensation formula is applied to measured SAR values. At frequencies above 3 GHz, the validity of tissue parameters (ε and σ) is restricted to ± 5%. The uncertainty is the RSS of the Coast function of the coast formula is applied to parameters.

the ConvF uncertainty for indicated target tissue parameters.

Alpha/Depth are determined during calibration. SPEAG warrants that the remaining deviation due to the boundary effect after compensation is always less than ± 1% for frequencies below 3 GHz and below ± 2% for frequencies between 3-6 GHz at any distance larger than half the probe tip diameter from the boundary.

Frequency Response of E-Field (TEM-Cell:ifi110 EXX, Waveguide: R22)

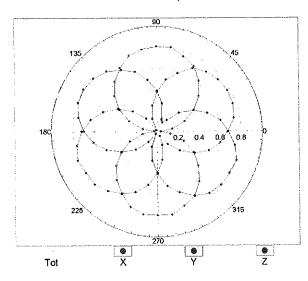


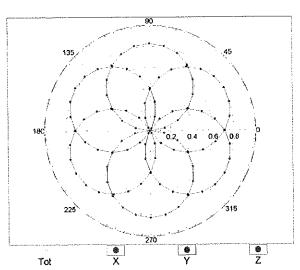
Uncertainty of Frequency Response of E-field: ± 6.3% (k=2)

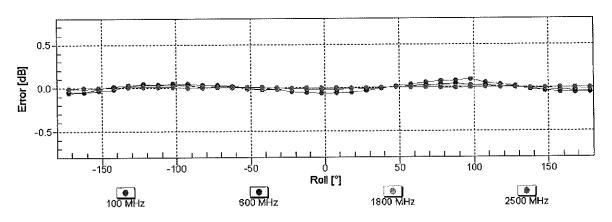
Receiving Pattern (ϕ), $9 = 0^{\circ}$

f=600 MHz,TEM

f=1800 MHz,R22

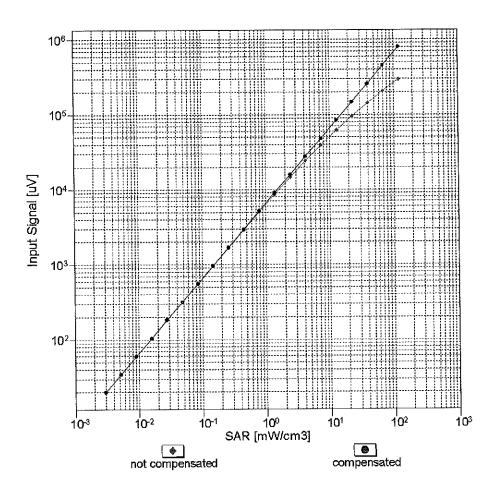


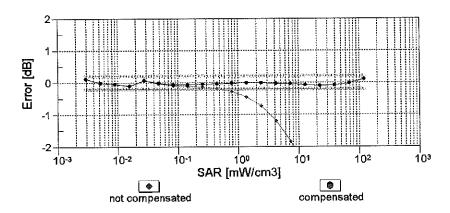




Uncertainty of Axial Isotropy Assessment: ± 0.5% (k=2)

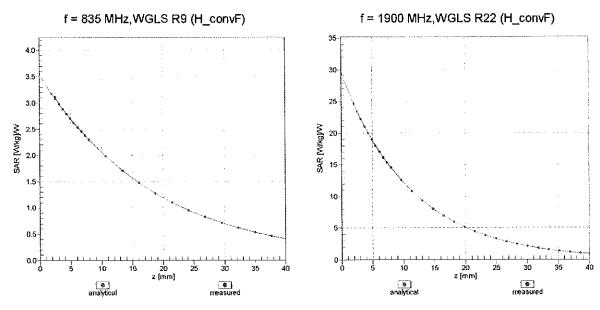
Dynamic Range f(SAR_{head}) (TEM cell , f_{eval}= 1900 MHz)



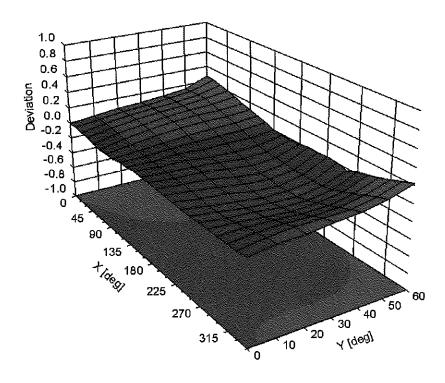



Uncertainty of Linearity Assessment: ± 0.6% (k=2)

Conversion Factor Assessment



Deviation from Isotropy in Liquid Error (0, 9), f = 900 MHz





DASY/EASY - Parameters of Probe: ES3DV3 - SN:3347

Other Probe Parameters

Certificate No: ES3-3347_Mar18

Sensor Arrangement	Triangular
Connector Angle (°)	-16.5
Mechanical Surface Detection Mode	enabled
Optical Surface Detection Mode	disabled
Probe Overall Length	337 mm
Probe Body Diameter	10 mm
Tip Length	10 mm
Tip Diameter	4 mm
Probe Tip to Sensor X Calibration Point	2 mm
Probe Tip to Sensor Y Calibration Point	2 mm
Probe Tip to Sensor Z Calibration Point	2 mm
Recommended Measurement Distance from Surface	3 mm

Appendix: Modulation Calibration Parameters

מוט	lix: Modulation Calibration Paral Communication System Name		A dB	B dBõV	С	dB D	VR mV	Max Unc ^E (k≂2)
0	CW	X	0.00	0.00	1.00	0.00	201.8	± 3.3 %
		Υ	0.00	0.00	1.00		203.9	
10010		Z	0.00	0.00	1.00		204.8	
10010- CAA	SAR Validation (Square, 100ms, 10ms)	X	7.57	78.06	17.49	10.00	25.0	± 9.6 %
		Υ	9.85	82.39	18.69		25.0	
15511		Z	7.35	77.81	17.08		25.0	
10011- CAB	UMTS-FDD (WCDMA)	X	0.93	66,02	14.08	0.00	150.0	±9.6%
		Y	0.97	66.67	14.52		150.0	
10012-	IEEE 000 441 MEEL 0 4 OUL (DOOR 4	Z	0.93	66.21	14.17		150.0	
CAB	IEEE 802.11b WiFi 2.4 GHz (DSSS, 1 Mbps)	X	1.22	64.40	15.16	0.41	150.0	± 9.6 %
		Y	1.24	64.68	15.35		150.0	
10013-	IEEE 802 44a WiEi 2 4 OUE (DOOG	Z	1.21	64.49	15.23		150.0	
CAB	IEEE 802.11g WiFi 2.4 GHz (DSSS- OFDM, 6 Mbps)	X	5.02	67.09	17.26	1.46	150.0	± 9.6 %
		Y	4.93	67.32	17.31		150.0	
10021-	GSM-FDD (TDMA, GMSK)	Z	4.97	67.16	17.27	0.00	150.0	
DAC	GOW-FUD (TOWA, GWSK)	X	91.36	118.07	31.34	9.39	50.0	± 9.6 %
w***		Y	100.00	119.30	31.14		50.0	
10023-	GPRS-FDD (TDMA, GMSK, TN 0)	Z	100.00	118.75	31.10	C ==	50.0	1000
DAC	GFRS-FDD (TDIVIA, GIVISIA, TN U)		58.54	111.16	29.65	9.57	50.0	± 9.6 %
		Y	100.00	119.20	31.14		50.0	
10024- DAC	GPRS-FDD (TDMA, GMSK, TN 0-1)	X	100.00 100.00	118.71 115.85	31.13 28.82	6.56	50.0 60.0	± 9.6 %
<i>D1</i> (0		Υ	100.00	116.32	28.70		60.0	
		Ż	100.00	115.26	28.36		60.0	
10025- DAC	EDGE-FDD (TDMA, 8PSK, TN 0)	X	19.84	109.66	41.73	12.57	50.0	± 9.6 %
		Υ	49.03	143.08	53.86		50.0	
		Z	21.37	113.26	43.24		50.0	
10026- DAC	EDGE-FDD (TDMA, 8PSK, TN 0-1)	Х	21.22	106.46	36,65	9.56	60.0	±9.6%
		Υ	31.58	119.85	41.69		60.0	
		Z	22.56	108.96	37.62		60.0	
10027- DAC	GPRS-FDD (TDMA, GMSK, TN 0-1-2)	X	100.00	114.36	27.28	4.80	80.0	±9.6 %
		Υ	100.00	115.58	27.56		80.0	
40000	OPPO FOR /Talla Cité de la cité d	Z	100.00	113.91	26.92		80.0	
10028- DAC	GPRS-FDD (TDMA, GMSK, TN 0-1-2-3)	Х	100.00	113.86	26.30	3.55	100.0	± 9.6 %
		Y	100.00	115.98	27.02		100.0	
10000	EDGE EDD /TDMA ADOM THE A CO	Z	100.00	113.53	26.01		100.0	
10029- DAC	EDGE-FDD (TDMA, 8PSK, TN 0-1-2)	X	12.94	95.02	31.64	7.80	80.0	± 9.6 %
		Y	14.07	99.40	33.81		80.0	
10030- CAA	IEEE 802.15.1 Bluetooth (GFSK, DH1)	X	12.89 100.00	95.72 113.99	32.02 27.43	5.30	80.0 70.0	± 9.6 %
577		Y	100.00	114.60	27.41		70.0	
		Z	100.00	113.38	26.98		70.0	
10031- CAA	IEEE 802.15.1 Bluetooth (GFSK, DH3)	X	100.00	111.77	23.93	1.88	100.0	± 9.6 %
		Y	100.00	115.39	25.33		100.0	
		† <u>;</u>	100.00	111.26	23.59	!	100.0	l

10032-	IEEE 802.15.1 Bluetooth (GFSK, DH5)	Х	100.00	111.85	22,94	1.17	100.0	± 9.6 %
CAA		Υ	400.00	118.40	25.59		100.0	
		Z	100.00 100.00	111.34	22.62		100.0	
10033- CAA	IEEE 802.15.1 Bluetooth (PI/4-DQPSK, DH1)	X	23.91	101.19	27.41	5.30	70.0	± 9.6 %
		Υ	36.18	107.81	28.88		70.0	
		Z	30.63	104.89	28.18		70.0	
10034- CAA	IEEE 802.15.1 Bluetooth (PI/4-DQPSK, DH3)	Х	6.24	84.08	20.44	1.88	100.0	± 9.6 %
		Υ	7.24	85.92	20.55		100.0	
		Z	6.85	85.19	20.50		100.0	
10035- CAA	IEEE 802.15.1 Bluetooth (PI/4-DQPSK, DH5)	X	3.29	76.95	17.63	1.17	100.0	± 9.6 %
		7	3.58	78.09	17.57		100.0	
10000	LEEE COOKE A DI VIVA DE DOME DIVIN	Z	3,42	77.43	17.51	5.00	100.0	. 0 0 0/
10036- CAA	IEEE 802.15.1 Bluetooth (8-DPSK, DH1)	X	32.79	106.39	28.91	5.30	70.0	±9.6 %
······································		Υ	55.24	114.58	30.68		70.0	
10007	IEEE 000 45 4 Divistants (0 DDOM DUO)	Z	45.73	111.34	29.95	4 00	70.0	T U C U/
10037- CAA	IEEE 802.15.1 Bluetooth (8-DPSK, DH3)	X	5.86	83.28	20.13	1.88	100.0	± 9.6 %
·····		Y	6.54	84.66	20.12		100.0	
10038-	IEEE DOO 45 4 Division to 70 DDOW DUS	Z X	6.31	84.13 77.59	20.12	1.17	100.0 100.0	± 9.6 %
10038- CAA	IEEE 802.15.1 Bluetooth (8-DPSK, DH5)		3.39		17.96	1.17		± 9.0 %
		Y Z	3.66	78.64	17.87		100.0 100.0	
10020	CDMA2000 (4vBTT_BC4)	X	3.53	78.11	17.85	0.00	150.0	± 9.6 %
10039- CAB	CDMA2000 (1xRTT, RC1)		1.52	69.16	14.18	0.00		19.0 %
		Y Z	1.40 1.46	68.90	13.55		150.0 150.0	
10042- CAB	IS-54 / IS-136 FDD (TDMA/FDM, PI/4- DQPSK, Halfrate)	X	100.00	69.03 114.62	13.83 28.47	7.78	50.0	± 9.6 %
CAB	DQF3K, Halliate)	Y	100.00	114.70	28.14		50.0	
		Z	100.00	113.88	27.92		50.0	
10044- CAA	IS-91/EIA/TIA-553 FDD (FDMA, FM)	X	0.01	121.88	0.68	0.00	150.0	± 9.6 %
		Y	0.00	97.83	1.91		150.0	
		Z	0.01	122.55	0.35		150.0	
10048- CAA	DECT (TDD, TDMA/FDM, GFSK, Full Slot, 24)	Х	17.94	92.17	26.06	13.80	25.0	± 9.6 %
		Υ	42.19	107.21	29.95		25.0	
		Z	24.74	97.63	27.36		25.0	
10049- CAA	DECT (TDD, TDMA/FDM, GFSK, Double Slot, 12)	Х	22.69	96.29	25.94	10.79	40.0	±9.6 %
		Y	68.20	113.74	30.23		40.0	
		Z	32.65	101.85	27.19		40.0	
10056- CAA	UMTS-TDD (TD-SCDMA, 1.28 Mcps)	×	16.99	92.79	25.84	9.03	50.0	± 9.6 %
		Υ	27.63	101.84	28.34		50.0	
		Z	20.13	95.81	26.57		50.0	
10058- DAC	EDGE-FDD (TDMA, 8PSK, TN 0-1-2-3)	X	9.12	87.95	28.36	6.55	100.0	± 9.6 %
		Y	8.98	89.45	29.43		100.0	
10059-	IEEE 802.11b WiFi 2.4 GHz (DSSS, 2	Z X	8.90 1.37	88.06 66.39	28.51 16.16	0.61	100.0 110.0	± 9.6 %
CAB	Mbps)	 	4 20	GC EO	16.00		4400	
		Y	1.38	66.59	16.33		110.0	
10060-	IFFE 802 11h WiFi 2.4 GHz (Deec F.F.	Z X	1.36	66.49	16.23	1 20	110.0	+060/
CAB	IEEE 802.11b WiFi 2.4 GHz (DSSS, 5.5 Mbps)		100.00	128.08	31.98	1.30	110.0	± 9.6 %
		Y	100.00	131.22	33.31		110.0	
		Z	100.00	128.65	32.15		110.0	<u> </u>

10061- CAB	IEEE 802.11b WiFi 2.4 GHz (DSSS, 11 Mbps)	X	9.25	94.71	26.12	2.04	110.0	± 9.6 %
		Υ	9.59	96.73	27.06		110.0	
		Z	10.28	96.95	26.85		110.0	
10062- CAC	IEEE 802.11a/h WiFi 5 GHz (OFDM, 6 Mbps)	Х	4.74	66.85	16.53	0.49	100.0	± 9.6 %
		Υ	4.66	67.04	16.57		100.0	
		Z	4.70	66.90	16.54		100.0	
10063- CAC	IEEE 802.11a/h WiFi 5 GHz (OFDM, 9 Mbps)	Х	4.78	67.00	16.67	0.72	100.0	± 9.6 %
		Υ	4.69	67.19	16.70		100.0	
10001		Z	4.73	67.05	16.68		100.0	
10064- CAC	IEEE 802.11a/h WiFi 5 GHz (OFDM, 12 Mbps)	Х	5.09	67.32	16.93	0.86	100.0	± 9.6 %
		Y	4.97	67.46	16.94		100.0	
40005	1555 000 14 1	Z	5.03	67.35	16.93		100.0	
10065- CAC	IEEE 802.11a/h WiFi 5 GHz (OFDM, 18 Mbps)	Х	4.99	67.34	17.10	1.21	100.0	± 9.6 %
		Υ	4.88	67.46	17.11		100.0	
40000	1555 000 44 11 11 15 15 15 15 15 15 15 15 15 15 15	Z	4.93	67.36	17.10		100.0	
10066- CAC	IEEE 802.11a/h WiFi 5 GHz (OFDM, 24 Mbps)	X	5.05	67.46	17.33	1.46	100.0	± 9.6 %
h		Y	4.92	67.57	17.33		100.0	
		Z	4.98	67.48	17.32		100.0	
10067- CAC	IEEE 802.11a/h WiFi 5 GHz (OFDM, 36 Mbps)	X	5.36	67.67	17.81	2.04	100.0	± 9.6 %
		Y	5.25	67.92	17.88		100.0	
		Z	5.30	67.73	17.82		100.0	
10068- CAC	IEEE 802.11a/h WiFi 5 GHz (OFDM, 48 Mbps)	X	5.48	67.95	18.15	2.55	100.0	± 9.6 %
		Y	5.33	68.04	18.16		100.0	
		Z	5.40	67.94	18.13		100.0	
10069- CAC	IEEE 802.11a/h WiFi 5 GHz (OFDM, 54 Mbps)	Х	5.56	67.94	18.35	2.67	100.0	±9.6 %
		Υ	5.42	68.11	18.40		100.0	
		Z	5.49	67.96	18.34		100.0	
10071- CAB	IEEE 802.11g WiFi 2.4 GHz (DSSS/OFDM, 9 Mbps)	Х	5.16	67.32	17.64	1.99	100.0	±9.6 %
		Υ	5.07	67.53	17.70		100.0	
		Z	5.11	67.37	17.65		100.0	
10072- CAB	IEEE 802.11g WiFi 2.4 GHz (DSSS/OFDM, 12 Mbps)	Х	5.20	67.83	17.95	2.30	100.0	± 9.6 %
		Υ	5.09	67.99	18.00		100.0	
		Z	5.14	67.86	17.96		100.0	
10073- CAB	IEEE 802.11g WiFi 2.4 GHz (DSSS/OFDM, 18 Mbps)	Х	5.32	68.17	18.37	2.83	100.0	± 9.6 %
		Υ	5.22	68.36	18.44		100.0	
		Z	5.26	68.20	18.38		100.0	
10074- CAB	IEEE 802.11g WiFi 2.4 GHz (DSSS/OFDM, 24 Mbps)	X	5.35	68.22	18.60	3.30	100.0	± 9.6 %
		Υ	5.26	68.43	18.68		100.0	
		Z	5,29	68.25	18.61		100.0	
10075- CAB	IEEE 802.11g WiFi 2.4 GHz (DSSS/OFDM, 36 Mbps)	Х	5.48	68.62	19.07	3.82	90.0	± 9.6 %
		Υ	5.35	68.73	19.11		90.0	
400==		Z	5.40	68.60	19.05		90.0	
10076- CAB	IEEE 802.11g WiFi 2.4 GHz (DSSS/OFDM, 48 Mbps)	Х	5.50	68.45	19.21	4.15	90.0	± 9.6 %
		Y	5.40	68.64	19.31		90.0	
4000		Z	5.44	68.46	19.21		90.0	
10077- CAB	IEEE 802.11g WiFi 2.4 GHz (DSSS/OFDM, 54 Mbps)	Х	5.54	68.54	19.31	4.30	90.0	± 9.6 %
		Υ	5,44	68.76	19.43		90.0	
		Z	5.48	68.56	19.32	***************************************	90.0	

10082- CAB DQPSK, Fullrate) 10090- DAC GPRS-FDD (TDMA, GMSK, TN 0-DAC UMTS-FDD (HSDPA) 10098- CAB UMTS-FDD (HSUPA, Subtest 2) 10099- DAC EDGE-FDD (TDMA, 8PSK, TN 0-4DAC UMTS-FDD (SC-FDMA, 100% RB, 2MHz, QPSK) 10100- CAD LTE-FDD (SC-FDMA, 100% RB, 2MHz, 16-QAM) 10102- CAD MHz, 64-QAM) 10103- CAD LTE-TDD (SC-FDMA, 100% RB, 2MHz, QPSK) 10104- CAD MHz, GSC-FDMA, 100% RB, 2MHz, 16-QAM) 10105- CAD LTE-TDD (SC-FDMA, 100% RB, 2MHz, 16-QAM) 10108- CAD MHz, 64-QAM) 10108- CAE MHz, GSC-FDMA, 100% RB, 2MHz, GSC-FDMA, 100% RB, 2MHz, GSC-FDMA, 100% RB, 2MHz, 16-QAM) 10108- CAE MHz, GSC-FDMA, 100% RB, 2MHz, QPSK) 10109- CAE MHz, GSC-FDMA, 100% RB, 2MHz, QPSK) 10110- CAE MHz, GSC-FDMA, 100% RB, 2MHz, 16-QAM))	X	0.74	64.32	11.31	0.00	150.0	± 9.6 %
CAB DQPSK, Fullrate) 10090-DAC GPRS-FDD (TDMA, GMSK, TN 0-4DAC UMTS-FDD (HSDPA) 10098-CAB UMTS-FDD (HSUPA, Subtest 2) 10099-DAC EDGE-FDD (TDMA, 8PSK, TN 0-4DAC MHz, QPSK) 10100-LTE-FDD (SC-FDMA, 100% RB, 2MHz, 16-QAM) 10102-CAD MHz, 64-QAM) 10103-CAD MHz, 64-QAM) 10103-CAD MHz, GSC-FDMA, 100% RB, 2MHz, QPSK) 10104-CAD MHz, GSC-FDMA, 100% RB, 2MHz, 16-QAM) 10105-CAD MHz, GSC-FDMA, 100% RB, 2MHz, 16-QAM) 10108-CAD MHz, GSC-FDMA, 100% RB, 2MHz, GSC-FDMA, 100% RB, 2MHz, GSC-FDMA, 100% RB, 2MHz, 16-QAM) 10108-CAE MHz, GSC-FDMA, 100% RB, 2MHz, 16-QAM) 10110-CAE UTE-FDD (SC-FDMA, 100% RB, 2MHz, 16-QAM)		Y	0.70	64.20	10.81		150.0	
CAB DQPSK, Fullrate) 10090-DAC GPRS-FDD (TDMA, GMSK, TN 0-4DAC UMTS-FDD (HSDPA) 10098-CAB UMTS-FDD (HSUPA, Subtest 2) 10099-DAC EDGE-FDD (TDMA, 8PSK, TN 0-4DAC MHz, QPSK) 10100-LTE-FDD (SC-FDMA, 100% RB, 2MHz, 16-QAM) 10102-CAD MHz, 64-QAM) 10103-CAD MHz, 64-QAM) 10103-CAD MHz, GSC-FDMA, 100% RB, 2MHz, QPSK) 10104-CAD MHz, GSC-FDMA, 100% RB, 2MHz, 16-QAM) 10105-CAD MHz, GSC-FDMA, 100% RB, 2MHz, 16-QAM) 10108-CAD MHz, GSC-FDMA, 100% RB, 2MHz, GSC-FDMA, 100% RB, 2MHz, GSC-FDMA, 100% RB, 2MHz, 16-QAM) 10108-CAE MHz, GSC-FDMA, 100% RB, 2MHz, 16-QAM) 10110-CAE UTE-FDD (SC-FDMA, 100% RB, 2MHz, 16-QAM)		ż	0.70	64.15	10.92		150.0	
10090- DAC GPRS-FDD (TDMA, GMSK, TN 0-4) 10097- CAB UMTS-FDD (HSDPA) 10098- CAB LTE-FDD (SC-FDMA, 100% RB, 2) MHz, QPSK) 10101- CAD LTE-FDD (SC-FDMA, 100% RB, 2) MHz, 64-QAM) LTE-TDD (SC-FDMA, 100% RB, 2) MHz, G4-QAM) LTE-FDD (SC-FDMA, 100% RB, 2) MHz, G4-QAM) LTE-FDD (SC-FDMA, 100% RB, 2) LTE-FDD (SC-FDMA, 100% RB, 2) MHz, G4-QAM) LTE-FDD (SC-FDMA, 100% RB, 2) LTE-FDD (SC-FDMA, 100% RB, 3) LTE-FDD (SC-FDMA, 100% RB, 4)	X	1.69	62.26	7.32	4.77	80.0	± 9.6 %	
10097- CAB 10098- CAB 10099- DAC 10100- CAD LTE-FDD (SC-FDMA, 100% RB, 2 MHz, 16-QAM) 10103- CAD LTE-TDD (SC-FDMA, 100% RB, 2 MHz, QPSK) 10104- CAD LTE-TDD (SC-FDMA, 100% RB, 2 MHz, G4-QAM) 10105- CAD LTE-TDD (SC-FDMA, 100% RB, 2 MHz, QPSK) 10108- CAD LTE-TDD (SC-FDMA, 100% RB, 2 MHz, QPSK) 10108- CAD LTE-TDD (SC-FDMA, 100% RB, 2 MHz, G4-QAM) 10108- CAD LTE-TDD (SC-FDMA, 100% RB, 2 MHz, G4-QAM) 10108- CAE LTE-FDD (SC-FDMA, 100% RB, 2 MHz, G4-QAM) 10109- CAE LTE-FDD (SC-FDMA, 100% RB, 2 MHz, G4-QAM) 10110- CAE LTE-FDD (SC-FDMA, 100% RB, 2 MHz, G4-QAM)		Υ	1.49	62.02	6.99		80.0	
10097- CAB 10098- CAB 10098- CAB 10099- DAC 10100- CAD LTE-FDD (SC-FDMA, 100% RB, 2 MHz, 16-QAM) 10102- CAD LTE-TDD (SC-FDMA, 100% RB, 2 MHz, QPSK) 10104- CAD LTE-TDD (SC-FDMA, 100% RB, 2 MHz, G4-QAM) 10105- CAD LTE-TDD (SC-FDMA, 100% RB, 2 MHz, QPSK) 10108- CAD LTE-TDD (SC-FDMA, 100% RB, 2 MHz, G4-QAM) 10108- CAD LTE-TDD (SC-FDMA, 100% RB, 2 MHz, G4-QAM) 10108- CAD LTE-TDD (SC-FDMA, 100% RB, 2 MHz, G4-QAM) 10108- CAE LTE-FDD (SC-FDMA, 100% RB, 2 MHz, G4-QAM) 10109- CAE LTE-FDD (SC-FDMA, 100% RB, 2 MHz, G4-QAM) 10110- CAE LTE-FDD (SC-FDMA, 100% RB, 2 MHz, G4-QAM)		ż	1.55	61.83	6.90		80.0	
10097- CAB 10098- CAB 10098- CAB 10099- DAC 10100- CAD LTE-FDD (SC-FDMA, 100% RB, 2 MHz, 16-QAM) 10103- CAD LTE-TDD (SC-FDMA, 100% RB, 2 MHz, 16-QAM) 10104- CAD LTE-TDD (SC-FDMA, 100% RB, 2 MHz, 16-QAM) 10105- CAD LTE-TDD (SC-FDMA, 100% RB, 2 MHz, 16-QAM) 10108- CAD LTE-TDD (SC-FDMA, 100% RB, 2 MHz, 16-QAM) 10108- CAD LTE-TDD (SC-FDMA, 100% RB, 2 MHz, 16-QAM) 10108- CAE MHz, QPSK)		x	100.00	115.94	28.89	6.56	60.0	± 9.6 %
10098- CAB 10098- CAB 10099- DAC 10100- CAD LTE-FDD (SC-FDMA, 100% RB, 2 MHz, QPSK) 10101- CAD LTE-FDD (SC-FDMA, 100% RB, 2 MHz, 16-QAM) 10103- CAD LTE-TDD (SC-FDMA, 100% RB, 2 MHz, QPSK) 10104- CAD LTE-TDD (SC-FDMA, 100% RB, 2 MHz, QPSK) 10105- CAD LTE-TDD (SC-FDMA, 100% RB, 2 MHz, 16-QAM) 10105- CAD LTE-TDD (SC-FDMA, 100% RB, 2 MHz, 16-QAM) 10108- CAD LTE-TDD (SC-FDMA, 100% RB, 2 MHz, 64-QAM) 10108- CAE LTE-FDD (SC-FDMA, 100% RB, 2 MHz, 16-QAM) 10109- CAE LTE-FDD (SC-FDMA, 100% RB, 2 MHz, QPSK)	,	Υ	100.00	116.39	28.75		60.0	
10098- CAB 10098- CAB 10099- DAC EDGE-FDD (TDMA, 8PSK, TN 0-4) DAC 10100- CAD LTE-FDD (SC-FDMA, 100% RB, 2) MHz, QPSK) 10101- CAD LTE-FDD (SC-FDMA, 100% RB, 2) MHz, 16-QAM) 10102- CAD LTE-FDD (SC-FDMA, 100% RB, 2) MHz, 64-QAM) 10103- CAD LTE-TDD (SC-FDMA, 100% RB, 2) MHz, QPSK) 10104- CAD LTE-TDD (SC-FDMA, 100% RB, 2) MHz, 16-QAM) 10105- CAD LTE-TDD (SC-FDMA, 100% RB, 2) MHz, 16-QAM) 10108- CAE MHz, QPSK) 10109- CAE LTE-FDD (SC-FDMA, 100% RB, 2) MHz, QPSK) 10110- CAE LTE-FDD (SC-FDMA, 100% RB, 2) MHz, QPSK)		Z	100.00	115.35	28.42		60.0	
10109-DAC EDGE-FDD (TDMA, 8PSK, TN 0-4 10100-CAD		X	1.73	66.76	14.97	0.00	150.0	± 9.6 %
10099-DAC EDGE-FDD (TDMA, 8PSK, TN 0-4 10100-LTE-FDD (SC-FDMA, 100% RB, 2 MHz, QPSK) 10101-LTE-FDD (SC-FDMA, 100% RB, 2 MHz, 16-QAM) 10102-LTE-FDD (SC-FDMA, 100% RB, 2 MHz, 64-QAM) 10103-LTE-TDD (SC-FDMA, 100% RB, 2 MHz, QPSK) 10104-LTE-TDD (SC-FDMA, 100% RB, 2 MHz, 16-QAM) 10105-CAD MHz, 64-QAM) 10108-LTE-TDD (SC-FDMA, 100% RB, 2 MHz, 64-QAM) 10108-CAE MHz, QPSK) 10109-CAE MHz, QPSK)		Υ	1.76	67.41	15.16		150.0	
10109-DAC EDGE-FDD (TDMA, 8PSK, TN 0-4 10100-CAD		Z	1.72	67.00	15.02		150.0	
10100- CAD LTE-FDD (SC-FDMA, 100% RB, 2 MHz, QPSK) 10101- CAD MHz, 16-QAM) 10102- CAD LTE-FDD (SC-FDMA, 100% RB, 2 MHz, 64-QAM) 10103- CAD MHz, QPSK) 10104- CAD MHz, 16-QAM) 10105- CAD MHz, 16-QAM) 10105- CAD MHz, 64-QAM) 10108- CAD MHz, G4-QAM) 10108- CAE MHz, QPSK) 10109- CAE MHz, QPSK) 10110- CAE QPSK)		X	1.69	66.71	14.93	0.00	150.0	± 9.6 %
10100- CAD LTE-FDD (SC-FDMA, 100% RB, 2 MHz, QPSK) 10101- CAD MHz, 16-QAM) 10102- CAD LTE-FDD (SC-FDMA, 100% RB, 2 MHz, 64-QAM) 10103- CAD MHz, QPSK) 10104- CAD MHz, 16-QAM) 10105- CAD MHz, 16-QAM) 10105- CAD MHz, 64-QAM) 10108- CAD MHz, G4-QAM) 10108- CAE MHz, QPSK) 10109- CAE MHz, 16-QAM) 10110- CAE MHz, 16-QAM)		Y	1.72	67.36	15.13		150.0	
10100- CAD LTE-FDD (SC-FDMA, 100% RB, 2 MHz, QPSK) 10101- CAD MHz, 16-QAM) 10102- CAD LTE-FDD (SC-FDMA, 100% RB, 2 MHz, 64-QAM) 10103- CAD MHz, QPSK) 10104- CAD MHz, 16-QAM) 10105- CAD MHz, 16-QAM) 10105- CAD MHz, 64-QAM) 10108- CAD MHz, G4-QAM) 10108- CAE MHz, QPSK) 10109- CAE MHz, 16-QAM) 10110- CAE MHz, 16-QAM)		Z	1.69	66.94	14.98		150.0	+000
CAD MHz, QPSK) 10101- CAD LTE-FDD (SC-FDMA, 100% RB, 2 MHz, 16-QAM) 10102- CAD MHz, 64-QAM) 10103- CAD MHz, QPSK) 10104- CAD MHz, QPSK) 10105- CAD MHz, 16-QAM) 10105- CAD MHz, 64-QAM) 10108- CAD MHz, G4-QAM) 10108- CAE MHz, QPSK) 10109- CAE MHz, 16-QAM) 10109- CAE MHz, GC-FDMA, 100% RB, 2 MHz, QPSK) 10110- CAE MHz, 16-QAM)	<u> </u>	X	21.17	106.37	36.62	9.56	60.0	± 9.6 %
CAD MHz, QPSK) 10101- CAD LTE-FDD (SC-FDMA, 100% RB, 2 MHz, 16-QAM) 10102- CAD MHz, 64-QAM) 10103- CAD MHz, QPSK) 10104- CAD MHz, QPSK) 10105- CAD MHz, 16-QAM) 10105- CAD MHz, 64-QAM) 10108- CAD MHz, G4-QAM) 10108- CAE MHz, QPSK) 10109- CAE MHz, 16-QAM) 10109- CAE MHz, GC-FDMA, 100% RB, 2 MHz, QPSK) 10110- CAE MHz, 16-QAM)		Υ	31.53	119.75	41.66		60.0	
CAD MHz, QPSK) 10101- CAD LTE-FDD (SC-FDMA, 100% RB, 2 MHz, 16-QAM) 10102- CAD MHz, 64-QAM) 10103- CAD MHz, QPSK) 10104- CAD MHz, QPSK) 10105- CAD MHz, 16-QAM) 10105- CAD MHz, 64-QAM) 10108- CAD MHz, G4-QAM) 10108- CAE MHz, QPSK) 10109- CAE MHz, 16-QAM) 10109- CAE MHz, QPSK)		Z	22.53	108.88	37.59	0.00	60.0	±9,6%
CAD MHz, 16-QAM) 10102- LTE-FDD (SC-FDMA, 100% RB, 2 MHz, 64-QAM) 10103- LTE-TDD (SC-FDMA, 100% RB, 2 MHz, QPSK) 10104- LTE-TDD (SC-FDMA, 100% RB, 2 MHz, 16-QAM) 10105- LTE-TDD (SC-FDMA, 100% RB, 2 MHz, 64-QAM) 10108- LTE-FDD (SC-FDMA, 100% RB, 2 MHz, QPSK) 10109- LTE-FDD (SC-FDMA, 100% RB, 2 MHz, QPSK) 10110- LTE-FDD (SC-FDMA, 100% RB, 3 MHz, 16-QAM) 10110- LTE-FDD (SC-FDMA, 100% RB, 3 MHz, 16-QAM)		X	3.02	69.66	16.13	0.00	150.0	±9.6 %
CAD MHz, 16-QAM) 10102- CAD LTE-FDD (SC-FDMA, 100% RB, 2 MHz, 64-QAM) 10103- CAD MHz, QPSK) 10104- CAD LTE-TDD (SC-FDMA, 100% RB, 2 MHz, 16-QAM) 10105- CAD MHz, 64-QAM) 10108- CAD LTE-FDD (SC-FDMA, 100% RB, 2 MHz, 64-QAM) 10108- CAE MHz, QPSK) 10109- CAE MHz, 16-QAM) 10110- CAE QPSK) 10110- CAE QPSK)		Y	2.98	69.86	16.33		150.0	
CAD MHz, 16-QAM) 10102- LTE-FDD (SC-FDMA, 100% RB, 2 MHz, 64-QAM) 10103- LTE-TDD (SC-FDMA, 100% RB, 2 MHz, QPSK) 10104- LTE-TDD (SC-FDMA, 100% RB, 2 MHz, 16-QAM) 10105- LTE-TDD (SC-FDMA, 100% RB, 2 MHz, 64-QAM) 10108- LTE-FDD (SC-FDMA, 100% RB, 2 MHz, QPSK) 10109- LTE-FDD (SC-FDMA, 100% RB, 2 MHz, QPSK) 10110- LTE-FDD (SC-FDMA, 100% RB, 3 MHz, 16-QAM) 10110- LTE-FDD (SC-FDMA, 100% RB, 3 MHz, 16-QAM)		Z	2.99	69.71	16.19	0.00	150.0	1000
CAD MHz, 64-QAM) 10103- CAD LTE-TDD (SC-FDMA, 100% RB, 2 MHz, QPSK) 10104- CAD LTE-TDD (SC-FDMA, 100% RB, 2 MHz, 16-QAM) 10105- CAD MHz, 64-QAM) 10108- CAE LTE-FDD (SC-FDMA, 100% RB, 2 MHz, QPSK) 10109- CAE MHz, 16-QAM) 10110- CAE QPSK)	İ	X	3.20	67.30	15.63	0.00	150.0	± 9.6 %
CAD MHz, 64-QAM) 10103- CAD LTE-TDD (SC-FDMA, 100% RB, 2 MHz, QPSK) 10104- CAD LTE-TDD (SC-FDMA, 100% RB, 2 MHz, 16-QAM) 10105- CAD LTE-TDD (SC-FDMA, 100% RB, 2 MHz, 64-QAM) 10108- CAE LTE-FDD (SC-FDMA, 100% RB, 2 MHz, QPSK) 10109- CAE MHz, 16-QAM) 10110- CAE QPSK)		Υ	3.15	67.42	15.72		150.0	
CAD MHz, 64-QAM) 10103- CAD LTE-TDD (SC-FDMA, 100% RB, 2 MHz, QPSK) 10104- CAD LTE-TDD (SC-FDMA, 100% RB, 2 MHz, 16-QAM) 10105- CAD MHz, 64-QAM) 10108- CAE LTE-FDD (SC-FDMA, 100% RB, 2 MHz, QPSK) 10109- CAE MHz, 16-QAM) 10110- CAE QPSK)		Z	3.17	67.31	15.65		150.0	
CAD MHz, QPSK) 10104- CAD LTE-TDD (SC-FDMA, 100% RB, 2 MHz, 16-QAM) 10105- CAD LTE-TDD (SC-FDMA, 100% RB, 2 MHz, 64-QAM) 10108- CAE LTE-FDD (SC-FDMA, 100% RB, 2 MHz, QPSK) 10109- CAE MHz, QPSK) 10110- CAE LTE-FDD (SC-FDMA, 100% RB, 2 MHz, 16-QAM)		Х	3.31	67.28	15.74	0.00	150.0	± 9.6 %
CAD MHz, QPSK) 10104- CAD LTE-TDD (SC-FDMA, 100% RB, 2 MHz, 16-QAM) 10105- CAD LTE-TDD (SC-FDMA, 100% RB, 2 MHz, 64-QAM) 10108- CAE LTE-FDD (SC-FDMA, 100% RB, 2 MHz, QPSK) 10109- CAE MHz, QPSK) 10110- CAE LTE-FDD (SC-FDMA, 100% RB, 2 MHz, 16-QAM)		Υ	3.26	67.39	15,81		150.0	1
CAD MHz, QPSK) 10104- CAD LTE-TDD (SC-FDMA, 100% RB, 2 MHz, 16-QAM) 10105- CAD LTE-TDD (SC-FDMA, 100% RB, 2 MHz, 64-QAM) 10108- CAE LTE-FDD (SC-FDMA, 100% RB, 2 MHz, QPSK) 10109- CAE MHz, QPSK) 10110- CAE LTE-FDD (SC-FDMA, 100% RB, 2 MHz, 16-QAM)		Z	3.27	67.30	15.76		150.0	
CAD MHz, 16-QAM) 10105- CAD LTE-TDD (SC-FDMA, 100% RB, 2 MHz, 64-QAM) 10108- CAE LTE-FDD (SC-FDMA, 100% RB, 2 MHz, QPSK) 10109- CAE MHz, 16-QAM) 10110- CAE LTE-FDD (SC-FDMA, 100% RB, 2 MHz, 16-QAM) 10110- CAE QPSK)		Х	8.39	78.42	21.27	3.98	65.0	± 9.6 %
CAD MHz, 16-QAM) 10105- CAD LTE-TDD (SC-FDMA, 100% RB, 2 MHz, 64-QAM) 10108- CAE LTE-FDD (SC-FDMA, 100% RB, 2 MHz, QPSK) 10109- CAE MHz, 16-QAM) 10110- CAE LTE-FDD (SC-FDMA, 100% RB, 2 MHz, 16-QAM) 10110- CAE QPSK)		Υ	8.55	79.75	21.92		65.0	
CAD MHz, 16-QAM) 10105- CAD LTE-TDD (SC-FDMA, 100% RB, 2 MHz, 64-QAM) 10108- CAE LTE-FDD (SC-FDMA, 100% RB, 2 MHz, QPSK) 10109- CAE MHz, 16-QAM) 10110- CAE LTE-FDD (SC-FDMA, 100% RB, 2 MHz, 16-QAM) 10110- CAE QPSK)		Z	8.43	78.92	21,50		65.0	
CAD MHz, 64-QAM) 10108- CAE LTE-FDD (SC-FDMA, 100% RB, MHz, QPSK) 10109- CAE LTE-FDD (SC-FDMA, 100% RB, MHz, 16-QAM) 10110- CAE QPSK)		X	8.28	76.92	21.52	3.98	65.0	±9.6%
CAD MHz, 64-QAM) 10108- CAE LTE-FDD (SC-FDMA, 100% RB, MHz, QPSK) 10109- CAE LTE-FDD (SC-FDMA, 100% RB, MHz, 16-QAM) 10110- CAE QPSK)		Υ	8.11	77.48	21.85		65.0	
CAD MHz, 64-QAM) 10108- CAE LTE-FDD (SC-FDMA, 100% RB, MHz, QPSK) 10109- CAE LTE-FDD (SC-FDMA, 100% RB, MHz, 16-QAM) 10110- CAE QPSK)		Z	8.18	77.09	21.61		65.0	
CAE MHz, QPŠK) 10109- CAE LTE-FDD (SC-FDMA, 100% RB, MHz, 16-QAM) 10110- CAE QPSK) LTE-FDD (SC-FDMA, 100% RB, SQPSK)		X	7.63	75.31	21.13	3.98	65.0	±9.6%
CAE MHz, QPŠK) 10109- CAE LTE-FDD (SC-FDMA, 100% RB, MHz, 16-QAM) 10110- CAE QPSK) LTE-FDD (SC-FDMA, 100% RB, SQPSK)		Υ	7.72	76.48	21.73	<u> </u>	65.0	<u> </u>
CAE MHz, QPŠK) 10109- CAE LTE-FDD (SC-FDMA, 100% RB, MHz, 16-QAM) 10110- CAE QPSK) LTE-FDD (SC-FDMA, 100% RB, SQPSK)		Z	7.57	75.55	21.26		65.0	1
10110- CAE MHz, 16-QAM) 10110- CAE QPSK)		X	2.65	68.92	15.95	0.00	150.0	± 9.6 %
CAE MHz, 16-QAM) 10110- LTE-FDD (SC-FDMA, 100% RB, 9 QPSK)		Y	2.59	69.14	16.15		150.0	ļ
CAE MHz, 16-QAM) 10110- LTE-FDD (SC-FDMA, 100% RB, 9 QPSK)		Z	2.61	68.99	16.01		150.0	1.000
CAE QPSK)		X	2.86	67.08	15.50	0.00	150.0	± 9.6 %
CAE QPSK)		Y	2.80	67.24	15.55	1	150.0	ļ
		Z X	2.82 2.15	67.11 67.97	15.51 15.52	0.00	150.0 150.0	± 9.6 %
10111- LTE-EDD (SC-EDMA 100% RB		\ <u>/</u>	2.00	60.07	45.00		150.0	
10111- LTE-FDD (SC-FDMA 100% RB		Y Z	2.09	68.27	15.68		150.0	
	E MU-	<u> </u>	2.11	68.06	15.56	0.00	150.0	± 9.6 %
CAE 16-QAM)	O IVIDZ,		2.54	67.60	15.65	0.00		1 3.0 /0
		Y Z	2.49 2.51	67.90 67.74	15.64 15.66		150.0 150.0	

10112- CAE	LTE-FDD (SC-FDMA, 100% RB, 10 MHz, 64-QAM)	X	2.98	67.08	15.57	0.00	150.0	± 9.6 %
		Y	2.92	67.27	15.62		150.0	
	***	Ż	2.94	67.13	15.58		150.0	
10113- CAE	LTE-FDD (SC-FDMA, 100% RB, 5 MHz, 64-QAM)	X	2.70	67.76	15.81	0.00	150.0	± 9.6 %
		Y	2.63	68.07	15.78		150.0	
		Z	2.66	67.92	15.82		150.0	
10114- CAC	IEEE 802.11n (HT Greenfield, 13.5 Mbps, BPSK)	Х	5.13	67.22	16.34	0.00	150.0	± 9.6 %
		Υ	5.06	67.35	16.39		150.0	
		Ζ	5.10	67.28	16.37		150.0	
10115- CAC	IEEE 802.11n (HT Greenfield, 81 Mbps, 16-QAM)	Х	5.46	67.47	16.48	0.00	150.0	± 9.6 %
***************************************		Υ	5.32	67.42	16.43		150.0	
40440		Ζ	5.39	67.43	16.46		150.0	
10116- CAC	IEEE 802.11n (HT Greenfield, 135 Mbps, 64-QAM)	X	5.25	67.46	16.39	0.00	150.0	± 9.6 %
		Y	5.15	67.53	16.41		150.0	
40447		Z	5,20	67.47	16.40		150.0	
10117- CAC	IEEE 802.11n (HT Mixed, 13.5 Mbps, BPSK)	X	5.10	67.11	16.30	0.00	150.0	± 9.6 %
		Υ	5.03	67.22	16.34		150.0	
40440	1	Ζ	5.06	67.11	16.31		150.0	
10118- CAC	IEEE 802.11n (HT Mixed, 81 Mbps, 16-QAM)	X	5.56	67.71	16.61	0.00	150.0	± 9.6 %
		Y	5.40	67.63	16.55		150.0	
40440		Z	5.48	67.67	16.59		150.0	
10119- CAC	IEEE 802.11π (HT Mixed, 135 Mbps, 64- QAM)	X	5.22	67.39	16.37	0.00	150.0	± 9.6 %
		Υ	5.13	67.49	16.40		150.0	
		Z	5.18	67.42	16.38		150.0	
10140- CAD	LTE-FDD (SC-FDMA, 100% RB, 15 MHz, 16-QAM)	Х	3.35	67.28	15.66	0.00	150.0	± 9.6 %
		Υ	3.29	67.41	15.73		150.0	
		Z	3.31	67.30	15.68		150.0	
10141- CAD	LTE-FDD (SC-FDMA, 100% RB, 15 MHz, 64-QAM)	Х	3.47	67.38	15.84	0.00	150,0	±9.6%
		Υ	3.41	67.52	15.90		150.0	
		Z	3.43	67.42	15.86		150.0	
10142- CAD	LTE-FDD (SC-FDMA, 100% RB, 3 MHz, QPSK)	Х	1.91	67.75	15.10	0.00	150.0	± 9.6 %
		Υ	1.84	68.07	15.11		150.0	
		Z	1.87	67.86	15.08		150.0	
10143- CAD	LTE-FDD (SC-FDMA, 100% RB, 3 MHz, 16-QAM)	X	2.37	68.04	15.25	0.00	150.0	± 9.6 %
		Υ	2.29	68.28	15.02		150.0	
10		Z	2.33	68.17	15.16		150.0	
10144- CAD	LTE-FDD (SC-FDMA, 100% RB, 3 MHz, 64-QAM)	Х	2.20	66.14	13.84	0.00	150.0	± 9.6 %
		Y	2.08	66.17	13.48		150.0	
4044	LTF FDD (00 FDL)	Z	2.13	66,11	13.65		150.0	
10145- CAE	LTE-FDD (SC-FDMA, 100% RB, 1.4 MHz, QPSK)	X	1.17	64.40	11.32	0.00	150.0	± 9.6 %
		Y	0.99	63.23	9.93		150.0	
10146-	LTE-FDD (SC-FDMA, 100% RB, 1.4	X	1.08 2.07	63.80 66.79	10.61 12.08	0.00	150.0 150.0	± 9.6 %
CAE	MHz, 16-QAM)	 , 	474	05.40	40.50	ļ	450.0	
***************************************		Y	1.74	65.46	10.58		150.0	
40447	LTE EDD (CO EDMA 4000/ DD 44	Z	1.93	66.25	11.43	0.00	150.0	1000
10147- CAE	LTE-FDD (SC-FDMA, 100% RB, 1.4 MHz, 64-QAM)	Х	2.41	68.68	13.11	0.00	150.0	± 9.6 %
		Υ	2.02	67.13	11.50		150.0	
		Z	2.26	68.13	12.45		150.0	L

10149- CAD	LTE-FDD (SC-FDMA, 50% RB, 20 MHz, 16-QAM)	Х	2.87	67.13	15.54	0.00	150.0	± 9.6 %
		Υ	2.81	67.29	15.59		150.0	
		Ζ	2.83	67.17	15.55		150.0	
10150- CAD	LTE-FDD (SC-FDMA, 50% RB, 20 MHz, 64-QAM)	Х	2.99	67.13	15.61	0.00	150.0	± 9.6 %
		Υ	2.93	67.31	15.66		150.0	
		Z	2,95	67.18	15.62		150.0	
10151- CAD	LTE-TDD (SC-FDMA, 50% RB, 20 MHz, QPSK)	X	9.21	81.33	22.45	3.98	65.0	± 9.6 %
		Υ	9.55	83.12	23.24		65.0	
		Z	9.38	82.15	22.79		65.0	
10152- CAD	LTE-TDD (SC-FDMA, 50% RB, 20 MHz, 16-QAM)	Х	7.89	77.12	21.32	3.98	65.0	± 9.6 %
		Υ	7.75	77.78	21.62		65.0	
		Z	7.80	77.32	21.39		65.0	
10153- CAD	LTE-TDD (SC-FDMA, 50% RB, 20 MHz, 64-QAM)	X	8.33	78.05	22.06	3.98	65.0	± 9.6 %
		Υ	8.20	78.76	22.36		65.0	
		Z	8.27	78.34	22.17		65.0	
10154- CAE	LTE-FDD (SC-FDMA, 50% RB, 10 MHz, QPSK)	Х	2.19	68.34	15.77	0.00	150.0	± 9.6 %
		Υ	2.13	68.58	15.88		150.0	
		Ζ	2.15	68.43	15.80		150.0	
10155- CAE	LTE-FDD (SC-FDMA, 50% RB, 10 MHz, 16-QAM)	X	2.54	67.61	15.66	0.00	150.0	± 9.6 %
		Υ	2.49	67.93	15.66	ļ	150.0	
		Z	2.51	67.76	15.67		150.0	
10156- CAE	LTE-FDD (SC-FDMA, 50% RB, 5 MHz, QPSK)	X	1.75	67.70	14.83	0.00	150.0	± 9.6 %
		Υ	1.67	67.86	14.67		150.0	
		Z	1.70	67.75	14.73		150.0	
10157- CAE	LTE-FDD (SC-FDMA, 50% RB, 5 MHz, 16-QAM)	Х	2.01	66.49	13.77	0.00	150.0	± 9.6 %
***		Υ	1.89	66,41	13.28		150.0	
		Z	1.95	66.44	13.53		150.0	
10158- CAE	LTE-FDD (SC-FDMA, 50% RB, 10 MHz, 64-QAM)	Х	2.70	67.82	15.85	0.00	150.0	± 9.6 %
		Υ	2.64	68.13	15.83		150.0	
		Z	2.67	67.98	15.86		150.0	L
10159- CAE	LTE-FDD (SC-FDMA, 50% RB, 5 MHz, 64-QAM)	X	2.11	66.90	14.04	0.00	150.0	± 9.6 %
		Υ	1.98	66.74	13.50		150.0	
		Z	2.04	66.83	13.79		150.0	
10160- CAD	LTE-FDD (SC-FDMA, 50% RB, 15 MHz, QPSK)	X	2.69	68.21	15.87	0.00	150.0	± 9.6 %
		Υ	2.64	68.50	16.02		150.0	
10161		Z	2.66	68.34	15.93		150.0	
10161- CAD	LTE-FDD (SC-FDMA, 50% RB, 15 MHz, 16-QAM)	X	2.88	67.04	15.53	0.00	150.0	± 9.6 %
		Υ	2.82	67.25	15.56		150.0	
40465		Z	2.84	67.11	15.53		150.0	
10162- CAD	LTE-FDD (SC-FDMA, 50% RB, 15 MHz, 64-QAM)	X	2.99	67.17	15.64	0.00	150.0	± 9.6 %
		Y	2.93	67.43	15.68		150.0	
		Z	2.96	67.27	15.66		150.0	
10166- CAE	LTE-FDD (SC-FDMA, 50% RB, 1.4 MHz, QPSK)	X	3.67	69.76	19.07	3.01	150.0	± 9.6 %
		Υ	3.59	70.61	19.72		150.0	
		Z	3.64	70.17	19.36		150.0	
10167- CAE	LTE-FDD (SC-FDMA, 50% RB, 1.4 MHz, 16-QAM)	Х	4.60	72.78	19.56	3.01	150.0	±9.6 %
		Υ	4.59	74.59	20.58		150.0	
		Z	4.60	73.54	19.97		150.0	1

10168- CAE	LTE-FDD (SC-FDMA, 50% RB, 1.4 MHz, 64-QAM)	Х	5.10	75.00	20.86	3.01	150.0	± 9.6 %
		Υ	5.17	77.15	22.00		150.0	
		Z	5.18	76.08	21.41		150.0	-
10169- CAD	LTE-FDD (SC-FDMA, 1 RB, 20 MHz, QPSK)	X	3.14	69.82	19.09	3.01	150.0	± 9.6 %
		Υ	2,99	70.11	19.57		150.0	
		Z	3.08	69.99	19.30		150.0	
10170- CAD	LTE-FDD (SC-FDMA, 1 RB, 20 MHz, 16-QAM)	Х	4.48	76.11	21.47	3.01	150.0	± 9.6 %
		Υ	4.42	77.92	22.61		150.0	
10171-	LTE EDD (OG EDMA (DD GO)	Z	4.51	77.09	22.03		150.0	
AAD	LTE-FDD (SC-FDMA, 1 RB, 20 MHz, 64-QAM)	X	3.64	71.74	18.65	3.01	150.0	±9.6 %
		Y	3.56	73.31	19.70		150.0	
10172-	LTE TDD (CC TDMA 4 DD CO MIL)	Z	3.59	72.29	19.01		150.0	
CAD	LTE-TDD (SC-FDMA, 1 RB, 20 MHz, QPSK)	Х	21.10	104.74	32.18	6.02	65.0	± 9.6 %
		Υ	44.31	124.23	38.59		65.0	
10173-	LTE TOD (CO EDMA 4 DD CO	Z	24.87	109.58	33.89		65.0	
CAD	LTE-TDD (SC-FDMA, 1 RB, 20 MHz, 16-QAM)	X	37.36	109.91	31.76	6.02	65.0	± 9.6 %
		Υ	100.00	131.53	37.83		65.0	
10174-	LTE TDD (CO FDMA 4 DD CO FV)	Z	66,45	121.49	34.95		65.0	
CAD	LTE-TDD (SC-FDMA, 1 RB, 20 MHz, 64-QAM)	Х	28.71	103.81	29.50	6.02	65.0	± 9.6 %
		Υ	93.12	128.22	36.43		65.0	
10175	LTE EDD (OO EDMA 4 DE 400M)	Z	36.57	109.34	31.20		65.0	
10175- CAE	LTE-FDD (SC-FDMA, 1 RB, 10 MHz, QPSK)	Х	3.10	69.50	18.83	3.01	150.0	±9.6 %
		Υ	2.96	69.84	19.35		150.0	
		Ζ	3.04	69.66	19.04		150.0	
10176- CAE	LTE-FDD (SC-FDMA, 1 RB, 10 MHz, 16-QAM)	X	4.49	76.13	21.48	3.01	150.0	± 9.6 %
***************************************		Υ	4.43	77.95	22.63	ļ	150.0	
		Z	4.52	77.11	22.04		150.0	
10177- CAG	LTE-FDD (SC-FDMA, 1 RB, 5 MHz, QPSK)	X	3.13	69.65	18.93	3.01	150.0	± 9.6 %
		Υ	2.98	69.97	19.42		150.0	
		Ζ	3.07	69.81	19.14		150.0	
10178- CAE	LTE-FDD (SC-FDMA, 1 RB, 5 MHz, 16-QAM)	Х	4.43	75.88	21.35	3.01	150.0	± 9.6 %
		Υ	4.39	77.75	22.52		150.0	
		Z	4.47	76.86	21.91		150.0	
10179- CAE	LTE-FDD (SC-FDMA, 1 RB, 10 MHz, 64-QAM)	Х	4.01	73.75	19.90	3.01	150.0	± 9.6 %
		Y	3.96	75.54	21.04		150.0	
40400	LTE EDD (OO EDLA)	Z	4.01	74.52	20.37		150.0	*****
10180- CAE	LTE-FDD (SC-FDMA, 1 RB, 5 MHz, 64-QAM)	Х	3.63	71.66	18.60	3.01	150.0	± 9.6 %
		Υ	3.55	73.25	19.66		150.0	
40464	1.75 FDD (00 FD)	Ζ	3.59	72.21	18.96		150.0	
10181- CAD	LTE-FDD (SC-FDMA, 1 RB, 15 MHz, QPSK)	X	3.13	69.64	18.92	3.01	150.0	± 9.6 %
		Υ	2.98	69.95	19.42		150.0	
10182- CAD	LTE-FDD (SC-FDMA, 1 RB, 15 MHz,	Z X	3.06 4.42	69.80 75.86	19.13 21.34	3.01	150.0 150.0	± 9.6 %
UAD	16-QAM)		4.00	77 70	00.51		4=0 -	
		Y	4.38	77.72	22.51		150.0	
10183-	LTE-FDD (SC-FDMA, 1 RB, 15 MHz,	Z	4.46	76.83	21.90	0.04	150.0	1000
AAC	64-QAM)	X	3.62	71.63	18.59	3.01	150.0	± 9.6 %
		Y	3.55	73.22	19.65		150.0	
		Z	3.58	72.19	18.94		150.0	

10184-	LTE-FDD (SC-FDMA, 1 RB, 3 MHz,	Х	3,14	69.68	18.95	3.01	150.0	± 9.6 %
CAD	QPSK)			00.00	46.41		450.0	
		Υ	2.99	69.99	19.44		150.0	
		Z	3.07	69.84	19.16		150.0	
10185- CAD	LTE-FDD (SC-FDMA, 1 RB, 3 MHz, 16-QAM)	×	4.45	75.93	21.38	3.01	150.0	± 9.6 %
•		Υ	4.40	77.80	22.55		150.0	
		Ζ	4.48	76.92	21.94		150.0	
10186- AAD	LTE-FDD (SC-FDMA, 1 RB, 3 MHz, 64-QAM)	Х	3.64	71.70	18.62	3.01	150.0	± 9.6 %
		Υ	3.56	73.30	19.69		150.0	
		Z	3.60	72.26	18.98		150.0	
10187- CAE	LTE-FDD (SC-FDMA, 1 RB, 1.4 MHz, QPSK)	Х	3,15	69.73	19.01	3.01	150.0	± 9.6 %
		Υ	3.00	70.06	19.51		150.0	
		Z	3.08	69.90	19.22		150.0	
10188- CAE	LTE-FDD (SC-FDMA, 1 RB, 1.4 MHz, 16-QAM)	Х	4.60	76.65	21.77	3.01	150.0	± 9.6 %
		Υ	4.55	78.49	22.93		150.0	
		Z	4.65	77.69	22.36		150.0	
10189- AAE	LTE-FDD (SC-FDMA, 1 RB, 1.4 MHz, 64-QAM)	X	3.72	72.15	18.90	3.01	150.0	± 9.6 %
		Υ	3.65	73.76	19.97		150.0	
		Z	3.69	72.74	19.28	***************************************	150.0	
10193- CAC	IEEE 802.11n (HT Greenfield, 6.5 Mbps, BPSK)	Х	4.52	66.58	16.02	0.00	150.0	± 9.6 %
		Υ	4.45	66.79	16.05		150.0	
		Z	4.48	66.63	16.03		150.0	
10194- CAC	IEEE 802.11n (HT Greenfield, 39 Mbps, 16-QAM)	X	4.70	66,91	16.15	0.00	150.0	± 9.6 %
0/10	10 Q/ ((/))	Υ	4.60	67.08	16.18		150.0	
		Ż	4.65	66.95	16.16		150.0	
10195- CAC	IEEE 802.11n (HT Greenfield, 65 Mbps, 64-QAM)	X	4.74	66.94	16.17	0.00	150.0	± 9.6 %
0.70	0+Q/(W)	Y	4.65	67.11	16.20		150.0	
		Z	4.69	66.98	16.18		150.0	
10196- CAC	IEEE 802.11n (HT Mixed, 6.5 Mbps, BPSK)	X	4.53	66.65	16.05	0.00	150.0	±9.6 %
0,10	Di City	Y	4.44	66.83	16.06	***************************************	150.0	
		Ż	4.48	66.69	16.05		150.0	
10197- CAC	IEEE 802.11n (HT Mixed, 39 Mbps, 16-QAM)	X	4.72	66.93	16.16	0.00	150.0	± 9.6 %
0, 10	33 11.7	Υ	4.62	67.10	16.19		150.0	
		Z	4.66	66.97	16.17		150.0	
10198- CAC	IEEE 802.11n (HT Mixed, 65 Mbps, 64-QAM)	X	4.75	66,96	16.18	0.00	150.0	±9.6 %
		Υ	4.64	67.13	16.21		150.0	
		Z	4.69	67.00	16.19		150.0	
10219- CAC	IEEE 802.11n (HT Mixed, 7.2 Mbps, BPSK)	X	4.48	66.66	16.00	0.00	150.0	± 9.6 %
		Y	4.39	66.84	16.01		150.0	
		Ż	4.43	66.70	16.00		150.0	
10220- CAC	IEEE 802.11n (HT Mixed, 43.3 Mbps, 16-QAM)	X	4.71	66.91	16.16	0.00	150.0	±9.6 %
,-		Y	4.61	67.06	16.18	1	150.0	
		Z	4.66	66.94	16.16		150.0	
10221- CAC	IEEE 802.11n (HT Mixed, 72.2 Mbps, 64-QAM)	X	4.76	66.89	16.17	0.00	150.0	± 9.6 %
		Y	4.65	67.06	16.20		150.0	
		Ż	4.70	66.93	16.18		150.0	
10222- CAC	IEEE 802.11n (HT Mixed, 15 Mbps, BPSK)	X	5.08	67.11	16.29	0.00	150.0	± 9.6 %
		Y	5.00	67.21	16.33		150.0	
	3		, 0.00	~			,	

10223- CAC	IEEE 802.11n (HT Mixed, 90 Mbps, 16-QAM)	Х	5.40	67.34	16.44	0.00	150.0	± 9.6 %
		Υ	5.30	67.47	16,48		150.0	
		Z	5.35	67.37	16.45		150.0	
10224- CAC	IEEE 802.11n (HT Mixed, 150 Mbps, 64-QAM)	Х	5.12	67.22	16.27	0.00	150.0	± 9.6 %
		Υ	5.04	67.32	16.31		150.0	
		Z	5.08	67.23	16.28		150.0	
10225- CAB	UMTS-FDD (HSPA+)	Х	2.77	65.87	15.07	0.00	150.0	± 9.6 %
		Υ	2.71	66.11	14.95		150.0	
10000		Z	2.73	65.95	15.01		150.0	
10226- CAA	LTE-TDD (SC-FDMA, 1 RB, 1.4 MHz, 16-QAM)	Х	40.90	111.69	32.33	6.02	65.0	±9.6 %
		Υ	100.00	131.74	37.97		65.0	
40007		Z	76.08	124.13	35.71		65.0	
10227- CAA	LTE-TDD (SC-FDMA, 1 RB, 1.4 MHz, 64-QAM)	X	32.04	105.79	30.14	6.02	65.0	± 9.6 %
		Y	100.00	129.20	36.63		65.0	
40000	LITT TOD (OO =====	Z	56,03	116.66	33,17		65.0	
10228- CAA	LTE-TDD (SC-FDMA, 1 RB, 1.4 MHz, QPSK)	Х	32.49	113.40	34.73	6.02	65.0	± 9.6 %
		Υ	63.93	131.79	40.55		65.0	
4000-		Z	42.68	120.45	36.94		65.0	
10229- CAB	LTE-TDD (SC-FDMA, 1 RB, 3 MHz, 16-QAM)	Х	37.48	109.96	31.78	6.02	65.0	± 9.6 %
		Υ	100.00	131.51	37.84	***************************************	65.0	
		Z	66.68	121.54	34.97	***************************************	65.0	
10230- CAB	LTE-TDD (SC-FDMA, 1 RB, 3 MHz, 64-QAM)	Х	29.78	104.42	29.68	6.02	65.0	± 9.6 %
		Υ	100.00	129.07	36.54		65.0	
		Ζ	50.21	114.61	32.57	***	65.0	***************************************
10231- CAB	LTE-TDD (SC-FDMA, 1 RB, 3 MHz, QPSK)	Х	30.12	111.79	34.20	6.02	65.0	± 9.6 %
		Υ	57.30	129.38	39.87		65.0	
		Z	38.78	118.39	36.30		65.0	
10232- CAD	LTE-TDD (SC-FDMA, 1 RB, 5 MHz, 16-QAM)	Х	37.48	109.97	31.78	6.02	65.0	± 9.6 %
W-7/		Υ	100.00	131.53	37.84		65.0	
		Ζ	66.72	121.56	34.98		65.0	
10233- CAD	LTE-TDD (SC-FDMA, 1 RB, 5 MHz, 64-QAM)	Х	29.77	104.42	29.68	6.02	65.0	± 9.6 %
		Υ	100.00	129.09	36.55		65.0	
		Ζ	50.19	114.62	32.57		65.0	
10234- CAD	LTE-TDD (SC-FDMA, 1 RB, 5 MHz, QPSK)	Х	28.05	110.17	33.63	6.02	65.0	± 9.6 %
		Υ	51.99	127.09	39.16		65.0	
		Z	35.54	116.41	35.65		65.0	
10235- CAD	LTE-TDD (SC-FDMA, 1 RB, 10 MHz, 16-QAM)	Х	37.64	110.05	31.80	6.02	65.0	± 9.6 %
		Υ	100.00	131.54	37.84		65.0	
		Z	67.18	121.70	35.01		65.0	
10236- CAD	LTE-TDD (SC-FDMA, 1 RB, 10 MHz, 64-QAM)	Х	30.09	104.58	29,72	6.02	65.0	±9.6 %
		Υ	100.00	129.03	36.52		65.0	
		Z	50.96	114.84	32.62		65.0	
10237- CAD	LTE-TDD (SC-FDMA, 1 RB, 10 MHz, QPSK)	Х	30.42	112.00	34.26	6.02	65.0	± 9.6 %
		Υ	58.39	129.80	39.98		65.0	
		Z	39.25	118.66	36.38		65.0	
10238-	LTE-TDD (SC-FDMA, 1 RB, 15 MHz, 16-QAM)	Х	37.48	109.98	31.78	6.02	65.0	± 9.6 %
CAD								
CAD		Υ	100.00	131.54	37.84		65.0	

10239- CAD	LTE-TDD (SC-FDMA, 1 RB, 15 MHz, 64-QAM)	Х	29.75	104.43	29.68	6.02	65.0	± 9.6 %
0/10	0.7 (2,111)	Y	100.00	129.11	36.55		65.0	
		Z	50.17	114.63	32.57		65.0	
10240- CAD	LTE-TDD (SC-FDMA, 1 RB, 15 MHz, QPSK)	X	30.30	111.94	34.24	6.02	65.0	± 9.6 %
		Υ	58.14	129.72	39.96		65.0	
		Z	39.09	118.59	36.36		65.0	
10241- CAA	LTE-TDD (SC-FDMA, 50% RB, 1.4 MHz, 16-QAM)	Х	11.80	86.80	27.35	6.98	65.0	± 9.6 %
		Y	13.67	92.53	29.81		65.0	
		Z	12.27	88.56	28.08		65.0	
10242- CAA	LTE-TDD (SC-FDMA, 50% RB, 1.4 MHz, 64-QAM)	Х	10.15	83.59	26.03	6.98	65.0	± 9.6 %
		Y	12.26	90.20	28.90		65.0	
		Z	10.49	85.23	26.75	0.00	65.0	1000
10243- CAA	LTE-TDD (SC-FDMA, 50% RB, 1.4 MHz, QPSK)	X	8.15	80.45	25.67	6.98	65.0	± 9.6 %
.,,		Y	9.07	85.16	28.03		65.0	
		Z	8.20	81.43	26.18	~ ~~	65.0	1000
10244- CAB	LTE-TDD (SC-FDMA, 50% RB, 3 MHz, 16-QAM)	X	8.77	79.58	20.12	3.98	65.0	± 9.6 %
		Y	8.68	79.98	19.73		65.0	
		Z	8.93	80.10	20.07		65.0	. 0 0 0/
10245- CAB	LTE-TDD (SC-FDMA, 50% RB, 3 MHz, 64-QAM)	X	8.56	78.94	19.83	3.98	65.0	±9.6 %
		Υ	8.27	79.00	19.30		65.0	
		Z	8.60	79.28	19.71		65.0	1000
10246- CAB	LTE-TDD (SC-FDMA, 50% RB, 3 MHz, QPSK)	×	9.05	82.96	21.42	3.98	65.0	± 9.6 %
		Y	8.67	82.79	20.89		65.0	
		Z	9.07	83.18	21.25		65.0	
10247- CAD	LTE-TDD (SC-FDMA, 50% RB, 5 MHz, 16-QAM)	Х	7.31	77.47	20.01	3.98	65.0	± 9.6 %
		Υ	6.88	77.10	19.42		65.0	
		Z	7.16	77.42	19.78		65.0	
10248- CAD	LTE-TDD (SC-FDMA, 50% RB, 5 MHz, 64-QAM)	X	7.23	76.85	19.75	3.98	65.0	± 9.6 %
		Υ	6.75	76.40	19.13		65.0	
		Z	7.04	76.72	19.48		65.0	
10249- CAD	LTE-TDD (SC-FDMA, 50% RB, 5 MHz, QPSK)	X	10.55	85.88	23.24	3.98	65.0	±9.6%
		Υ	11.23	87.71	23.62		65.0	
		<u>Z</u>	11.08	87.02	23.49		65.0	
10250- CAD	LTE-TDD (SC-FDMA, 50% RB, 10 MHz, 16-QAM)	X	8.37	79.97	22.44	3.98	65.0	±9.6%
		Y	8.25	80.64	22.58		65.0	
		Z	8.37	80.40	22.54		65.0	
10251- CAD	LTE-TDD (SC-FDMA, 50% RB, 10 MHz, 64-QAM)	X	7.79	77.55	21.17	3.98	65.0	± 9.6 %
	-	Υ	7.62	78.12	21.26		65.0	
		Z	7.71	77.78	21.18		65.0	
10252- CAD	LTE-TDD (SC-FDMA, 50% RB, 10 MHz, QPSK)	X	10.26	85.03	23.77	3.98	65.0	±9.6%
		Υ	11.07	87.53	24.67		65.0	
		Z	10.72	86.30	24.20	<u> </u>	65.0	
10253- CAD	LTE-TDD (SC-FDMA, 50% RB, 15 MHz, 16-QAM)	Х	7.69	76.53	21.09	3.98	65.0	± 9.6 %
		Y	7.57	77.22	21.35		65.0	
		Z	7,61	76.75	21.15	1	65.0	
10254- CAD	LTE-TDD (SC-FDMA, 50% RB, 15 MHz, 64-QAM)	Х	8.11	77.42	21.76	3.98	65.0	± 9.6 %
		Y	7.99	78.11	22.01		65.0	
		Z	8.04	77.70	21.84		65.0	

10255- CAD	LTE-TDD (SC-FDMA, 50% RB, 15 MHz, QPSK)	Х	8.87	80.90	22.51	3.98	65.0	± 9.6 %
		Y	9.18	82.66	23.26		65.0	1
		Z	9.01	81.69	22.82			
10256- CAA	LTE-TDD (SC-FDMA, 100% RB, 1.4 MHz, 16-QAM)	X	7.19	76.04	17.83	3.98	65.0 65.0	± 9.6 %
		Y	6.37	74.72	16.60		65.0	
		Z	6.91	75.63	17.34		65.0	
10257- CAA	LTE-TDD (SC-FDMA, 100% RB, 1.4 MHz, 64-QAM)	Х	6.95	75.20	17.41	3.98	65.0	± 9.6 %
		Υ	6.01	73.59	16.03		65.0	
		Z	6.60	74.62	16.84		65.0	
10258- CAA	LTE-TDD (SC-FDMA, 100% RB, 1.4 MHz, QPSK)	X	7.08	78.57	19.08	3.98	65.0	± 9.6 %
		Υ	5.96	76.36	17.58		65.0	
10050		Z	6.63	77.70	18.41		65.0	
10259- CAB	LTE-TDD (SC-FDMA, 100% RB, 3 MHz, 16-QAM)	X	7.72	78.37	20.87	3.98	65.0	± 9.6 %
		Υ	7.43	78.48	20.58		65.0	
40000		Z	7.64	78.54	20.77		65.0	
10260- CAB	LTE-TDD (SC-FDMA, 100% RB, 3 MHz, 64-QAM)	X	7.71	78.04	20.75	3.98	65.0	± 9.6 %
		Υ	7.37	78.04	20.41		65.0	
40004	LITE TOD (OO EDINA (OO)	Ζ	7.60	78.14	20.63		65.0	
10261- CAB	LTE-TDD (SC-FDMA, 100% RB, 3 MHz, QPSK)	Х	9.91	84.71	23.20	3.98	65.0	± 9.6 %
		Y	10.51	86.66	23.72	.,,	65.0	
40000	LTE TOD (OO FOLIA 1000) FOR 5 1111	Z	10.31	85.78	23.47		65.0	
10262- CAD	LTE-TDD (SC-FDMA, 100% RB, 5 MHz, 16-QAM)	X	8.35	79.91	22.40	3.98	65.0	± 9.6 %
		Υ	8.23	80.57	22.53		65.0	
40000	LATE TOD (OR EDMA 4000)	Z	8.35	80.33	22.49		65.0	
10263- CAD	LTE-TDD (SC-FDMA, 100% RB, 5 MHz, 64-QAM)	X	7.78	77.53	21.17	3.98	65.0	± 9.6 %
		Υ	7.61	78.09	21.25		65.0	
40004		Z	7.70	77.76	21.18		65.0	
10264- CAD	LTE-TDD (SC-FDMA, 100% RB, 5 MHz, QPSK)	X	10.16	84.83	23.68	3.98	65.0	± 9.6 %
		Υ	10.94	87.30	24.57		65.0	
4000=		Z	10.60	86.08	24.10		65.0	
10265- CAD	LTE-TDD (SC-FDMA, 100% RB, 10 MHz, 16-QAM)	Х	7.89	77.12	21.33	3.98	65.0	± 9.6 %
		Y	7.75	77.78	21.62		65.0	
40000	LTE TOD (OC FOMA 1000) DR 10	<u>Z</u>	7.80	77.33	21.40		65.0	
10266- CAD	LTE-TDD (SC-FDMA, 100% RB, 10 MHz, 64-QAM)	Х	8.32	78.04	22.05	3.98	65.0	± 9.6 %
		Y	8.20	78.75	22.36		65.0	
10067	LTE TOD (DO COMA 4000) DD 40	Z	8.26	78.33	22.16		65.0	
10267- CAD	LTE-TDD (SC-FDMA, 100% RB, 10 MHz, QPSK)	X	9.19	81.29	22.44	3.98	65.0	± 9.6 %
		Y	9.53	83.07	23.22		65.0	
10268-	LITE TOD (CC CDMA 4000) OD 45	Z	9.36	82.10	22.77		65.0	
10268- CAD	LTE-TDD (SC-FDMA, 100% RB, 15 MHz, 16-QAM)	X	8.37	76.65	21.54	3.98	65.0	± 9.6 %
		Y	8.20	77.22	21.85		65.0	
10269- CAD	LTE-TDD (SC-FDMA, 100% RB, 15 MHz, 64-QAM)	X	8.27 8.29	76.83 76.22	21.63 21.43	3.98	65.0 65.0	± 9.6 %
<u> </u>	MO IZ, OT GOME)	Y	8.13	76.76	21 70		GE A	-
		Z	8.20	76.78	21.72 21.51		65.0	
10270-	LTE-TDD (SC-FDMA, 100% RB, 15	X	8.55	78.25	21.51	3.98	65.0	± 9.6 %
CAD	MHz, QPSK)					3.86	65.0	I 9.0 %
		Y	8.58	79.32	21.98		65.0	
·····		Z	8.56	78.72	21.66		65.0	<u> </u>

10274- CAB	UMTS-FDD (HSUPA, Subtest 5, 3GPP Rel8.10)	Х	2.53	66.08	14.88	0.00	150.0	± 9.6 %
CAD	reio. 10)	Υ	2.52	66.54	14.91		150.0	
		Z	2.52	66.24	14.87		150.0	
10275- CAB	UMTS-FDD (HSUPA, Subtest 5, 3GPP Rel8.4)	X	1.51	66.90	14.72	0.00	150.0	±9.6 %
01.0		Υ	1.52	67.44	14.98		150.0	
		Z	1.50	67.06	14.77		150.0	
10277- CAA	PHS (QPSK)	X	4.49	67.07	11.86	9.03	50.0	± 9.6 %
		Υ	3.76	65.67	10.51		50.0	
	4444	Z	4.09	66.15	11.03		50.0	
10278- CAA	PHS (QPSK, BW 884MHz, Rolloff 0.5)	Х	8.37	78.55	19.37	9.03	50.0	± 9.6 %
		Υ	7.19	76.56	17.89		50.0	
		Z	7.75	77.39	18.52		50.0	
10279- CAA	PHS (QPSK, BW 884MHz, Rolloff 0.38)	X	8.51	78.75	19.47	9.03	50.0	± 9.6 %
		Υ	7.31	76.76	18.01		50.0	
		Ζ	7.88	77.58	18.63		50.0	
10290- AAB	CDMA2000, RC1, SO55, Full Rate	X	1.28	66.85	12.83	0.00	150.0	± 9.6 %
		Υ	1.15	66.36	12.07		150.0	
		Z	1.21	66.57	12.40		150.0	
10291- AAB	CDMA2000, RC3, SO55, Full Rate	X	0.73	64.15	11.20	0.00	150.0	± 9.6 %
		Υ	0.69	64.04	10.71		150.0	
		Z	0.69	63.98	10.82		150.0	
10292- AAB	CDMA2000, RC3, SO32, Full Rate	Х	0.85	66.79	12.92	0.00	150.0	±9.6 %
		Υ	0.83	67.15	12.67		150.0	
		Ζ	0.82	66.81	12.63		150.0	
10293- AAB	CDMA2000, RC3, SO3, Full Rate	Х	1.14	70.77	15.25	0.00	150.0	± 9.6 %
		Υ	1.22	72.07	15.35		150.0	<u> </u>
		Z	1.16	71.38	15.20		150.0	
10295- AAB	CDMA2000, RC1, SO3, 1/8th Rate 25 fr.	X	11.92	86.64	24.71	9.03	50.0	± 9.6 %
		Υ	15.63	91.98	26.09		50.0	
		Z	13.21	88.61	25,13		50.0	
10297- AAC	LTE-FDD (SC-FDMA, 50% RB, 20 MHz, QPSK)	Х	2.66	69.01	16.01	0.00	150.0	±9.6 %
		Υ	2.60	69.22	16.21		150.0	
		Z	2.62	69.08	16.08		150.0	
10298- AAC	LTE-FDD (SC-FDMA, 50% RB, 3 MHz, QPSK)	X	1.46	66.51	13.33	0.00	150.0	± 9.6 %
		Υ	1.32	65.99	12.56		150.0	<u> </u>
		Z	1.39	66.26	12.94		150.0	<u> </u>
10299- AAC	LTE-FDD (SC-FDMA, 50% RB, 3 MHz, 16-QAM)	Х	2.70	69.70	14.37	0.00	150.0	± 9.6 %
		Υ	2.67	70.31	14.00		150.0	
		Z	2.72	70.11	14.27	ļ	150.0	<u> </u>
10300- AAC	LTE-FDD (SC-FDMA, 50% RB, 3 MHz, 64-QAM)	X	2.09	65.56	11.69	0.00	150.0	± 9.6 %
		Υ	1.84	65.02	10.77	1	150.0	
		Z	1.98	65.35	11.29		150.0	
10301- AAA	IEEE 802.16e WiMAX (29:18, 5ms, 10MHz, QPSK, PUSC)	Х	5.46	67.87	18.50	4.17	80.0	± 9.6 %
		Υ	5.32	68.03	18.43		80.0	
		Z	5.39	67.94	18.48		80.0	
10302- AAA	IEEE 802.16e WiMAX (29:18, 5ms, 10MHz, QPSK, PUSC, 3 CTRL symbols)	Х	5.85	67.98	18.95	4.96	80.0	± 9.6 %
		Υ	5.80	68.69	19.24		80.0	
		Z	5.75	67.96	18.88		80.0	

40000								
10303- AAA	IEEE 802.16e WIMAX (31:15, 5ms, 10MHz, 64QAM, PUSC)	X	5.66	67.92	18.92	4.96	80.0	± 9.6 %
		Υ	5.61	68.61	19.19		80.0	
40004	155500000000000000000000000000000000000	Z	5.56	67.86	18.83		80.0	
10304- AAA	IEEE 802.16e WiMAX (29:18, 5ms, 10MHz, 64QAM, PUSC)	X	5.35	67.35	18.18	4.17	80.0	± 9.6 %
		Υ	5.30	68.04	18.43		80.0	
		Z	5.26	67.36	18.12		80.0	
10305- AAA	IEEE 802.16e WiMAX (31:15, 10ms, 10MHz, 64QAM, PUSC, 15 symbols)	Х	7.05	76.99	23.82	6.02	50.0	± 9.6 %
		Υ	7.19	78.32	24.16		50.0	
40000		Z	6.80	76.50	23.43		50.0	
10306- AAA	IEEE 802.16e WiMAX (29:18, 10ms, 10MHz, 64QAM, PUSC, 18 symbols)	X	5.82	69.84	20.44	6.02	50.0	± 9.6 %
****		Y	5.84	70.99	20.86		50.0	
40007		Z	6.02	71.90	21.62		50.0	
10307- AAA	IEEE 802.16e WiMAX (29:18, 10ms, 10MHz, QPSK, PUSC, 18 symbols)	Х	6.31	73.07	22.13	6.02	50.0	± 9.6 %
		Υ	5.83	71.38	20.88		50.0	
1005-		Z	6.11	72.72	21.84		50.0	
10308- AAA	IEEE 802.16e WIMAX (29:18, 10ms, 10MHz, 16QAM, PUSC)	X	6.39	73.64	22.41	6.02	50.0	± 9.6 %
		Υ	5.90	71.88	21.13		50.0	
		Z	6.20	73.31	22.13		50.0	
10309- AAA	IEEE 802.16e WiMAX (29:18, 10ms, 10MHz, 16QAM, AMC 2x3, 18 symbols)	Х	5.91	70.12	20.60	6.02	50.0	± 9.6 %
		Y	5.91	71.23	21.02		50.0	
		Z	6.11	72.19	21.79		50.0	
10310- AAA	IEEE 802.16e WIMAX (29:18, 10ms, 10MHz, QPSK, AMC 2x3, 18 symbols)	Х	6.22	72.50	21.95	6.02	50.0	± 9.6 %
		Υ	5.84	71.19	20.88		50.0	
		Z	6.05	72.25	21.70		50.0	
10311- AAC	LTE-FDD (SC-FDMA, 100% RB, 15 MHz, QPSK)	Х	3.00	68.33	15.71	0.00	150.0	± 9.6 %
		Y	2.96	68.52	15.89		150.0	
		Z	2.97	68.38	15.77		150.0	
10313- AAA	iDEN 1:3	X	6.99	77.76	18.02	6.99	70.0	± 9.6 %
		Y	8.29	81.34	19.42		70.0	
		Z	7.24	78.54	18.23		70.0	
10314- AAA	iDEN 1:6	X	10.49	86.54	23.63	10.00	30.0	± 9.6 %
		Y	12.83	91.81	25.63		30.0	
		Z	11.85	89.04	24.41	,	30.0	
10315- AAB	IEEE 802.11b WiFi 2.4 GHz (DSSS, 1 Mbps, 96pc duty cycle)	Х	1.08	63,85	14.84	0.17	150.0	± 9.6 %
		Υ	1.11	64.19	15.04		150.0	
		Ζ	1.08	63.97	14.91		150.0	
10316- AAB	IEEE 802.11g WiFi 2.4 GHz (ERP- OFDM, 6 Mbps, 96pc duty cycle)	Х	4.62	66.77	16.25	0.17	150.0	± 9.6 %
		Y	4.54	66.97	16.29		150.0	,,,,,,,
		Z	4.57	66.82	16.26		150.0	
10317- AAC	IEEE 802.11a WiFi 5 GHz (OFDM, 6 Mbps, 96pc duty cycle)	Х	4.62	66.77	16.25	0.17	150.0	± 9.6 %
		Υ	4.54	66.97	16.29		150.0	
		Z	4.57	66,82	16.26		150.0	
10400- AAD	IEEE 802.11ac WiFi (20MHz, 64-QAM, 99pc duty cycle)	X	4.70	66,97	16.15	0.00	150.0	± 9.6 %
		Y	4.59	67.15	16.19		150.0	
		Z	4.64	67.01	16.16	***************************************	150.0	***************************************
10401- AAD	IEEE 802.11ac WiFi (40MHz, 64-QAM, 99pc duty cycle)	Х	5.41	67.24	16.37	0.00	150.0	± 9.6 %
AAD		Y	E 22	67.38	40.40		450.0	
		1 1	5.32	07.30 :	16.42		150.0	

10402- AAD	IEEE 802.11ac WiFi (80MHz, 64-QAM, 99pc duty cycle)	Х	5.66	67.55	16.37	0.00	150.0	± 9.6 %
	55,5 43,5 5,5,5,	Υ	5.56	67.58	16.37		150.0	
		Z	5.60	67.52	16.36	***************************************	150.0	
10403- AAB	CDMA2000 (1xEV-DO, Rev. 0)	X	1.28	66.85	12.83	0.00	115.0	±9.6 %
		Υ	1.15	66.36	12.07		115.0	
		Ζ	1.21	66.57	12.40		115.0	
10404- AAB	CDMA2000 (1xEV-DO, Rev. A)	Х	1.28	66.85	12.83	0.00	115.0	± 9.6 %
		Y	1.15	66.36	12.07		115.0	
		Z	1.21	66.57	12.40		115.0	
10406- AAB	CDMA2000, RC3, SO32, SCH0, Full Rate	X	31.97	105.65	26.52	0.00	100.0	± 9.6 %
		Υ	100.00	119.11	28.78		100.0	
****		Z	100.00	120.25	29.60		100.0	
10410- AAD	LTE-TDD (SC-FDMA, 1 RB, 10 MHz, QPSK, UL Subframe=2,3,4,7,8,9, Subframe Conf=4)	Х	100.00	119.16	29.68	3.23	80.0	± 9.6 %
		Υ	100.00	122.81	30.98		80.0	
		Z	100.00	120.19	29.97		80.0	
10415- AAA	IEEE 802.11b WiFi 2.4 GHz (DSSS, 1 Mbps, 99pc duty cycle)	×	0.96	62.46	13.98	0.00	150.0	±9.6 %
		Υ	0.99	62.90	14.23		150.0	
		Z	0.95	62.59	14.06		150.0	
10416- AAA	IEEE 802.11g WiFi 2.4 GHz (ERP- OFDM, 6 Mbps, 99pc duty cycle)	Х	4.53	66.62	16.09	0.00	150.0	±9.6 %
		Υ	4.45	66.83	16.13		150.0	
		Z	4.48	66.68	16.10		150.0	
10417- AAB	IEEE 802.11a/h WiFi 5 GHz (OFDM, 6 Mbps, 99pc duty cycle)	Х	4.53	66.62	16.09	0.00	150.0	±9.6%
		Υ	4.45	66.83	16.13		150.0	
		Z	4.48	66.68	16.10		150.0	
10418- AAA	IEEE 802.11g WiFi 2.4 GHz (DSSS- OFDM, 6 Mbps, 99pc duty cycle, Long preambule)	Х	4.51	66.76	16.09	0.00	150.0	±9.6 %
		Υ	4.44	67.00	16.16		150.0	
		Z	4.47	66.83	16.12		150.0	
10419- AAA	IEEE 802.11g WiFi 2.4 GHz (DSSS- OFDM, 6 Mbps, 99pc duty cycle, Short preambule)	X	4.54	66.72	16.10	0.00	150.0	± 9.6 %
		Υ	4.46	66.94	16.15		150.0	
		Z	4.49	66.78	16.12		150.0	
10422- AAB	IEEE 802.11n (HT Greenfield, 7.2 Mbps, BPSK)	X	4.66	66.73	16.13	0.00	150.0	± 9.6 %
		Y	4.57	66.94	16.17	1	150.0	<u> </u>
		Z	4.61	66.79	16.14		150.0	
10423- AAB	IEEE 802.11n (HT Greenfield, 43.3 Mbps, 16-QAM)	Х	4.83	67.07	16.25	0.00	150.0	± 9.6 %
		Υ	4.72	67.22	16.28		150.0	
		Z	4.77	67.10	16.25		150.0	
10424- AAB	IEEE 802.11n (HT Greenfield, 72.2 Mbps, 64-QAM)	Х	4.75	67.01	16.22	0,00	150.0	± 9.6 %
		Y	4.64	67.18	16.25		150.0	<u> </u>
		Z	4.69	67.05	16.23		150.0	
10425- AAB	IEEE 802.11n (HT Greenfield, 15 Mbps, BPSK)	Х	5.37	67.43	16.45	0.00	150.0	± 9.6 %
		Υ	5.26	67.46	16.45		150.0	
		Z	5.32	67.43	16.46		150.0	
10426- AAB	IEEE 802.11n (HT Greenfield, 90 Mbps, 16-QAM)	X	5.37	67.44	16.46	0.00	150.0	± 9.6 %
		Y	5.28	67.55	16.49		150.0	
		Z	5.33	67.49	16.49		150.0	1

Y 4.03 70.48 17.58 150.0 10431- 10	10427- AAB	IEEE 802.11n (HT Greenfield, 150 Mbps, 64-QAM)	X	5.38	67.41	16.44	0.00	150.0	± 9.6 %
TE-FDD (OFDMA, 5 MHz, E-TM 3.1)			Y	5.27	67.46	16.44		150.0	
10430- 17-F-PD (OFDMA, 5 MHz, E-TM 3.1) X 4.17 70.27 17.81 0.00 150.0 ± 9.6 % 10431- 10431						· }			
Tempo		LTE-FDD (OFDMA, 5 MHz, E-TM 3.1)					0.00		± 9.6 %
10431-			Y	4.03	70.48	17.58		150.0	
1043-			Z	4.14			 		
Total		LTE-FDD (OFDMA, 10 MHz, E-TM 3.1)					0.00		± 9.6 %
Total			Υ	4.09	67.33	16.03		150.0	
10432- AAA LTE-FDD (OFDMA, 15 MHz, E-TM 3.1) X 4.51 67.03 16.15 0.00 150.0 ±9.6 % V 4.40 67.23 16.17 150.0 LTE-FDD (OFDMA, 20 MHz, E-TM 3.1) X 4.76 67.08 16.15 150.0 150.0 ±9.6 % AAB LTE-FDD (OFDMA, 20 MHz, E-TM 3.1) X 4.76 67.04 16.27 150.0 150.0 ±9.6 % V 4.66 67.21 16.27 150.0 150.0 ±9.6 % V 4.67 67.04 16.24 0.00 150.0 ±9.6 % V 4.67 67.04 16.24 0.00 150.0 ±9.6 % V 4.07 71.14 17.40 150.0 150.0 ±9.6 % AAA W-CDMA (BS Test Model 1, 64 DPCH) X 4.23 70.97 17.72 0.00 150.0 ±9.6 % LTE-FDD (SC-FDMA, 1 RB, 20 MHz, Z 4.21 71.31 17.74 150.0 150.0 ±9.6 % AAC QPSK, UL Subframe=2,3.4,7.8,9) X 100.00 118.98 29.60 3.23 80.0 ±9.6 % LTE-FDD (OFDMA, 5 MHz, E-TM 3.1, X 3.49 66.99 15.32 0.00 150.0 ±9.6 % CIpping 44%) Y 3.34 67.04 15.22 150.0 150.0 10448- 16.06 150.0 150.0 ±9.6 % LTE-FDD (OFDMA, 10 MHz, E-TM 3.1, X 4.04 66.88 15.90 0.00 150.0 ±9.6 % LTE-FDD (OFDMA, 15 MHz, E-TM 3.1, X 4.04 66.88 15.90 0.00 150.0 ±9.6 % CIpping 44%) Y 3.94 67.12 15.89 150.0 150.0 150.0 ±9.6 % LTE-FDD (OFDMA, 15 MHz, E-TM 3.1, X 4.04 66.88 15.90 0.00 150.0 ±9.6 % CIpping 44%) Y 4.23 67.04 16.06 150.0 150.0 ±9.6 % LTE-FDD (OFDMA, 20 MHz, E-TM 3.1, X 4.32 66.84 16.03 0.00 150.0 ±9.6 % LTE-FDD (OFDMA, 20 MHz, E-TM 3.1, X 4.32 66.84 16.03 0.00 150.0 ±9.6 % LTE-FDD (OFDMA, 20 MHz, E-TM 3.1, X 4.31 66.99 16.08 0.00 150.0 ±9.6 % LTE-FDD (OFDMA, 20 MHz, E-TM 3.1, X 4.31 66.99 16.08 0.00 150.0 ±9.6 % LTE-FDD (OFDMA, 20 MHz, E-TM 3.1, X 4.31 66.99 16.08 0.00 150.0 ±9.6 % LTE-FDD (OFDMA, 20 MHz, E-TM 3.1, X 4.31 66.99 16.08 0.00 150.0 ±9.6 % LTE-FDD (OFDMA, 20 MHz, E-TM 3.1, X 4.51 66.99 16.08 0.00 150.0 ±9.6 % LTE-FDD (OFDMA, 20 MHz, E-TM 3.1, X 4.51 66.99 16.08 0.00 150.0 ±9.6 % LTE-FDD (OFDMA, 20 MHz, E-TM 3.1, X 4.51 66.99 16.08 0.00 150.0 ±9.6 % LTE-FDD (OFDMA, 20 MHz, E-TM 3.1, X 4.51 66.99 16.08 0.00 150.0 ±9.6 % LTE-FDD (OFDMA, 20 MHz, E-TM 3.1, X 4.51 66.99 16.08 0.00 150.0 ±9.6 % LTE-FDD (OFDMA, 20 MHz, E-TM 3.1, X 4.51 66.99 16.08 0.00 150.0 ±9.6 % LTE-FDD (OFDMA, 20 MHz, E-TM 3.1, X 4.51 66.90 16.04 150.0 150.0 ±9.6			Z	4.15					
10433-		LTE-FDD (OFDMA, 15 MHz, E-TM 3.1)					0.00		± 9.6 %
10433- AAA TE-FDD (OFDMA, 20 MHz, E-TM 3.1) X 4.76 67.04 16.24 0.00 150.0 ± 9.6 %				4.40	67.23	16.17		150.0	
AAB Y 4.66 67.21 16.27 150.0 10434-AAA W-CDMA (BS Test Model 1, 64 DPCH) X 4.23 70.97 17.72 0.00 150.0 ±9.6 % Y 4.07 71.14 17.40 150.0 Z 4.21 71.31 17.74 150.0 LTE-TDD (SC-FDMA, 1 RB, 20 MHz, X 100.00 118.98 29.60 3.23 80.0 ±9.6 % ACC QPSK, UL Subframe=2.3.4,7,8,9) Y 100.00 118.98 29.60 3.23 80.0 ±9.6 % LTE-FDD (OFDMA, 5 MHz, E-TM 3.1, X 3.49 66.99 15.32 0.00 150.0 ±9.6 % LTE-FDD (OFDMA, 10 MHz, E-TM 3.1, X 4.04 66.88 15.90 0.00 150.0 ±9.6 % Clippin 44%) Y 3.34 67.16 15.09 150.0 ±9.6 % LTE-FDD (OFDMA, 15 MHz, E-TM 3.1, X 4.04 66.88 15.90 0.00 150.0 ±9.6 % LTE-FDD (OFDMA, 15 MHz, E-TM 3.1, X 4.22 66.44 16.03 0.00 150.0 ±9.6 % LTE-FDD (OFDMA, 15 MHz, E-TM 3.1, X 4.22 66.44 16.03 0.00 150.0 ±9.6 % LTE-FDD (OFDMA, 15 MHz, E-TM 3.1, X 4.32 67.04 16.06 150.0 150.0 ±9.6 % LTE-FDD (OFDMA, 20 MHz, E-TM 3.1, X 4.51 66.79 16.04 150.0 150.0 ±9.6 % LTE-FDD (OFDMA, 20 MHz, E-TM 3.1, X 4.51 66.79 16.04 150.0 150.0 ±9.6 % Clipping 44%) Y 4.44 66.97 16.11 150.0 150.0 ±9.6 % LTE-FDD (OFDMA, 20 MHz, E-TM 3.1, X 4.51 66.79 16.04 150.0 150.0 ±9.6 % LTE-FDD (OFDMA, 20 MHz, E-TM 3.1, X 4.51 66.79 16.06 150.0 150.0 ±9.6 % LTE-FDD (OFDMA, 20 MHz, E-TM 3.1, X 4.51 66.79 16.04 150.0 150.0 ±9.6 % LTE-FDD (OFDMA, 20 MHz, E-TM 3.1, X 4.51 66.79 16.04 150.0 150.0 ±9.6 % LTE-FDD (OFDMA, 20 MHz, E-TM 3.1, X 4.51 66.79 16.04 150.0 150.0 ±9.6 % LTE-FDD (OFDMA, 20 MHz, E-TM 3.1, X 4.51 66.79 16.06 150.0 150.0 ±9.6 % LTE-FDD (OFDMA, 20 MHz, E-TM 3.1, X 4.51 66.79 16.04 150.0 150.0 ±9.6 % LTE-FDD (OFDMA, 20 MHz, E-TM 3.1, X 4.51 66.79 16.04 16.06 150.0 150.0 ±9.6 % LTE-FDD (OFDMA, 20 MHz, E-TM 3.1, X 4.51 66.79 16.04 16.06 150.0 150.0 ±9.6 % LTE-FDD (OFDMA, 20 MHz, E-TM 3.1, X 4.51 66.79 16.04 16.06 150.0 150.0 ±9.6 % LTE-FDD (OFDMA, 20 MHz, E-TM 3.1, X 4.51 66.79 16.04 16.06 150.0 150.0 ±9.6 % LTE-FDD (OFDMA, 20 MHz, E-TM 3.1, X 4.51 66.79 16.04 16.06 150.0 150.0 ±9.6 % LTE-FDD (OFDMA, 20 MHz, E-TM 3.1, X 4.51 66.79 16.04 16.06 150.0 150.0 ±9.6 % LTE-FDD (OFDMA, 20 MHz, E-TM 3.1, X 4.51 66.79 16.04 16.06 150.0 150.0	10100	- Waster		4.46	67.08	16.15		150.0	
10434-		LTE-FDD (OFDMA, 20 MHz, E-TM 3.1)				16.24	0.00	150.0	± 9.6 %
10434- AAA W-CDMA (BS Test Model 1, 64 DPCH) X				4.66		16.27		150.0	
10447- AAB LTE-FDD (OFDMA, 15 MHz, E-TM 3.1, ABB LTE-FDD (OFDMA, 15 MHz, E-TM 3.1, Clipping 44%) LTE-FDD (OFDMA, 15 MHz, E-TM 3.1, AAB LTE-FDD (OFDMA, 15 MHz, E-TM 3.1, ABB LTE-FDD (OFDMA, 15 MHz, E-TM 3.1, ABB LTE-FDD (OFDMA, 15 MHz, E-TM 3.1, ABB LTE-FDD (OFDMA, 15 MHz, E-TM 3.1, ABB LTE-FDD (OFDMA, 15 MHz, E-TM 3.1, ABB LTE-FDD (OFDMA, 15 MHz, E-TM 3.1, ABB LTE-FDD (OFDMA, 15 MHz, E-TM 3.1, ABB LTE-FDD (OFDMA, 15 MHz, E-TM 3.1, ABB LTE-FDD (OFDMA, 15 MHz, E-TM 3.1, ABB LTE-FDD (OFDMA, 15 MHz, E-TM 3.1, ABB LTE-FDD (OFDMA, 15 MHz, E-TM 3.1, ABB LTE-FDD (OFDMA, 15 MHz, E-TM 3.1, ABB LTE-FDD (OFDMA, 15 MHz, E-TM 3.1, ABB LTE-FDD (OFDMA, 15 MHz, E-TM 3.1, ABB LTE-FDD (OFDMA, 15 MHz, E-TM 3.1, ABB LTE-FDD (OFDMA, 15 MHz, E-TM 3.1, ABB LTE-FDD (OFDMA, 15 MHz, E-TM 3.1, ABB LTE-FDD (OFDMA, 15 MHz, E-TM 3.1, ABB LTE-FDD (OFDMA, 15 MHz, E-TM 3.1, ABB LTE-FDD (OFDMA, 20 MHz, E-TM 3.1, ABB LTE-FDD (O	40404	N. Salvers							
TE-FDD (SC-FDMA, 1 RB, 20 MHz, AB TE-FDD (SC-FDMA, 5 MHz, E-TM 3.1, Clipping 44%) TE-FDD (OFDMA, 10 MHz, E-TM 3.1, Clipping 44%) TE-FDD (OFDMA, 10 MHz, E-TM 3.1, Clipping 44%) TE-FDD (OFDMA, 10 MHz, E-TM 3.1, Clipping 44%) TE-FDD (OFDMA, 10 MHz, E-TM 3.1, Clipping 44%) TE-FDD (OFDMA, 10 MHz, E-TM 3.1, Clipping 44%) TE-FDD (OFDMA, 10 MHz, E-TM 3.1, Clipping 44%) TE-FDD (OFDMA, 10 MHz, E-TM 3.1, Clipping 44%) TE-FDD (OFDMA, 10 MHz, E-TM 3.1, Clipping 44%) TE-FDD (OFDMA, 10 MHz, E-TM 3.1, Clipping 44%) TE-FDD (OFDMA, 15 MHz, E-TM 3.1, Clipping 44%) TE-FDD (OFDMA, 15 MHz, E-TM 3.1, Clipping 44%) TE-FDD (OFDMA, 15 MHz, E-TM 3.1, Clipping 44%) TE-FDD (OFDMA, 20 MHz, E-TM 3.1, Clipping 44%) TE-FDD (OFDMA, 20 MHz, E-TM 3.1, Clipping 44%) TE-FDD (OFDMA, 20 MHz, E-TM 3.1, Clipping 44%) TE-FDD (OFDMA, 20 MHz, E-TM 3.1, Clipping 44%) TE-FDD (OFDMA, 20 MHz, E-TM 3.1, Clipping 44%) TE-FDD (OFDMA, 20 MHz, E-TM 3.1, Clipping 44%) TE-FDD (OFDMA, 20 MHz, E-TM 3.1, Clipping 44%) TE-FDD (OFDMA, 20 MHz, E-TM 3.1, Clipping 44%) TE-FDD (OFDMA, 20 MHz, E-TM 3.1, Clipping 44%) TE-FDD (OFDMA, 20 MHz, E-TM 3.1, Clipping 44%) TE-FDD (OFDMA, 20 MHz, E-TM 3.1, Clipping 44%) TE-FDD (OFDMA, 20 MHz, E-TM 3.1, Clipping 44%) TE-FDD (OFDMA, 20 MHz, E-TM 3.1, Clipping 44%) TE-FDD (OFDMA, 20 MHz, E-TM 3.1, TE-FDD		W-CDMA (BS Test Model 1, 64 DPCH)					0.00		± 9.6 %
10435- AAC								150.0	
AAC QPSK, UL Subframe=2,3,4,7,8,9) Y 100.00 122.59 30.87 80.0 ILTE-FDD (OFDMA, 5 MHz, E-TM 3.1, Clipping 44%) Y 3.34 67.16 15.09 150.0 150.0 ± 9.6 % ILTE-FDD (OFDMA, 10 MHz, E-TM 3.1, X 4.04 66.88 15.90 0.00 150.0 ± 9.6 % ILTE-FDD (OFDMA, 15 MHz, E-TM 3.1, X 4.04 66.88 15.90 0.00 150.0 ± 9.6 % ILTE-FDD (OFDMA, 15 MHz, E-TM 3.1, X 4.32 66.84 16.03 0.00 150.0 ± 9.6 % ILTE-FDD (OFDMA, 15 MHz, E-TM 3.1, X 4.32 66.84 16.03 0.00 150.0 ± 9.6 % ILTE-FDD (OFDMA, 20 MHz, E-TM 3.1, X 4.51 66.90 16.04 150.0 150.0 10450-AAB Clipping 44%) ILTE-FDD (OFDMA, 20 MHz, E-TM 3.1, X 4.51 66.97 16.08 0.00 150.0 ± 9.6 % ILTE-FDD (OFDMA, 20 MHz, E-TM 3.1, X 4.51 66.97 16.09 150.0 150.	4040=							150.0	
TO447- LTE-FDD (OFDMA, 5 MHz, E-TM 3.1, AB Clipping 44%)		LTE-TDD (SC-FDMA, 1 RB, 20 MHz, QPSK, UL Subframe=2,3,4,7,8,9)			L		3.23	80.0	± 9.6 %
10447- AAB						30.87		80.0	
AAB Clipping 44%) Y 3.34 67.16 15.09 150.0 Z 3.41 67.04 15.22 150.0 Z 3.48 67.12 15.89 150.0 Y 3.94 67.12 15.89 150.0 Z 3.99 66.95 15.89 150.0 LTE-FDD (OFDMA, 15 MHz, E-TM 3.1, X 4.32 66.84 16.03 0.00 150.0 ±9.6 % X 4.32 67.04 16.06 150.0 X 4.27 66.90 16.04 150.0 10450- AAB Clipping 44%) X 4.51 66.79 16.08 0.00 150.0 ±9.6 % X 4.47 66.83 16.09 150.0 10451- AAA Clipping 44%) X 3.37 67.12 14.92 0.00 150.0 ±9.6 % X 3.19 67.13 14.54 150.0 X 3.19 67.13 14.54 150.0 X 3.28 67.11 14.76 150.0 X 3.19 67.13 14.54 150.0 X 3.28 67.11 14.76 150.0 X 3.75 65.50 15.83 150.0 10457- AAA UMTS-FDD (DC-HSDPA) X 3.77 65.25 15.79 0.00 150.0 ±9.6 % X 3.75 65.50 15.83 150.0 10458- AAA CDMA2000 (1xEV-DO, Rev. B, 2 X 3.87 70.16 17.10 0.00 150.0 ±9.6 % X 3.71 70.34 16.66 150.0 10459- AAA CDMA2000 (1xEV-DO, Rev. B, 2 X 3.84 70.49 17.05 150.0 X 3.84 70.49 17.05 150.0 X 4.81 68.13 17.56 150.0 X 4.81 68.13 17.56 150.0	1011-			100.00	119.99	29.88		80.0	
10448-						15.32	0.00	150.0	± 9.6 %
10448- LTE-FDD (OFDMA, 10 MHz, E-TM 3.1, X 4.04 66.88 15.90 0.00 150.0 ± 9.6 %				3.34	67.16	15.09		150.0	
AAB Clippin 44%) Y 3.94 67.12 15.89 150.0 10449- AAB Cliping 44%) LTE-FDD (OFDMA, 15 MHz, E-TM 3.1, X 4.32 66.84 16.03 0.00 150.0 ±9.6 % Cliping 44%) Y 4.23 67.04 16.06 150.0 Z 4.27 66.90 16.04 150.0 LTE-FDD (OFDMA, 20 MHz, E-TM 3.1, X 4.51 66.79 16.08 0.00 150.0 ±9.6 % Clipping 44%) Y 4.44 66.97 16.11 150.0 LTE-FDD (OFDMA, 20 MHz, E-TM 3.1, X 4.51 66.83 16.09 150.0 ±9.6 % W-CDMA (BS Test Model 1, 64 DPCH, X 3.37 67.12 14.92 0.00 150.0 ±9.6 % Y 3.19 67.13 14.54 150.0 LEEE 802.11ac WiFi (160MHz, 64-QAM, AB) 99pc duty cycle) Y 6.17 68.10 16.67 150.0 LEEE 802.11ac WiFi (160MHz, 64-QAM, AB) UMTS-FDD (DC-HSDPA) X 3.77 65.25 15.79 0.00 150.0 ±9.6 % AAA Carriers) Y 3.71 70.34 16.66 150.0 LEDMA2000 (1xEV-DO, Rev. B, 2 X 3.87 70.16 17.10 0.00 150.0 ±9.6 % CDMA2000 (1xEV-DO, Rev. B, 3 X 5.00 67.94 17.87 0.00 150.0 ±9.6 % CDMA2000 (1xEV-DO, Rev. B, 3 X 5.00 67.94 17.87 0.00 150.0 ±9.6 % CDMA2000 (1xEV-DO, Rev. B, 3 X 5.00 67.94 17.87 0.00 150.0 ±9.6 % CDMA2000 (1xEV-DO, Rev. B, 3 X 5.00 67.94 17.87 0.00 150.0 ±9.6 % CDMA2000 (1xEV-DO, Rev. B, 3 X 5.00 67.94 17.87 0.00 150.0 ±9.6 % CDMA2000 (1xEV-DO, Rev. B, 3 X 5.00 67.94 17.87 0.00 150.0 ±9.6 % AAA CARRIED TO THE TOTAL TO THE TOTAL TO THE TOTAL TO THE TOTAL TO THE TOTAL TOTAL TOTAL TOTAL TO THE TOTAL T	10110			3.41	67.04	15.22		150.0	
10449- AAB			X		66.88	15.90	0.00		± 9.6 %
10449- AAB			Υ	3.94	67.12	15.89		150.0	
AAB Cliping 44%) Y 4.23 67.04 16.06 150.0 INVESTIGATION OF THE PROPERTY OF T				3.99	66.95	15.89		150.0	
Tourish			Х	4.32	66.84	16.03	0.00	150.0	± 9.6 %
10450- AAB				4.23	67.04	16.06		150.0	
AAB Clipping 44%) Y 4.44 66.97 16.11 150.0 10451- AAA Clipping 44%) Y 3.19 67.13 14.54 150.0 Z 3.28 67.11 14.76 150.0 10456- AAB 99pc duty cycle) Y 6.17 68.10 16.67 150.0 Z 6.19 67.99 16.63 150.0 Y 3.77 65.25 15.79 0.00 150.0 ± 9.6 % Y 3.75 65.50 15.83 150.0 10458- AAA Carriers) Y 3.71 70.34 16.66 150.0 10459- AAA CDIMA2000 (1xEV-DO, Rev. B, 2 AAA carriers) Y 4.81 68.13 17.56 150.0 Y 4.81 68.13 17.56 150.0			Ζ	4.27	66.90	16.04		150.0	
Tourish					66.79		0.00		± 9.6 %
10451- AAA			Υ	4.44	66.97	16.11		150.0	
AAA Clipping 44%) Y 3.19 67.13 14.54 150.0 10456- AAB 99pc duty cycle) Y 6.17 68.10 16.67 150.0 Z 6.19 67.99 16.63 150.0 10457- AAA UMTS-FDD (DC-HSDPA) Y 3.75 65.25 15.79 0.00 150.0 ± 9.6 % Y 3.75 65.32 15.80 150.0 Z 3.75 65.32 15.80 150.0 10458- AAA CDMA2000 (1xEV-DO, Rev. B, 2 X 3.87 70.16 17.10 0.00 150.0 ± 9.6 % Y 3.71 70.34 16.66 150.0 Z 3.84 70.49 17.05 150.0 10459- AAA CDMA2000 (1xEV-DO, Rev. B, 3 X 5.00 67.94 17.87 0.00 150.0 ± 9.6 % CDMA2000 (1xEV-DO, Rev. B, 3 X 5.00 67.94 17.87 0.00 150.0 ± 9.6 % CDMA2000 (1xEV-DO, Rev. B, 3 X 5.00 67.94 17.87 0.00 150.0 ± 9.6 % CDMA2000 (1xEV-DO, Rev. B, 3 X 5.00 67.94 17.87 0.00 150.0 ± 9.6 % CDMA2000 (1xEV-DO, Rev. B, 3 X 5.00 67.94 17.87 0.00 150.0 ± 9.6 % CDMA2000 (1xEV-DO, Rev. B, 3 X 5.00 67.94 17.87 0.00 150.0 ± 9.6 %						16.09		150.0	
Touriers Touriers							0.00	150.0	± 9.6 %
10456- AAB 99pc duty cycle) Y 6.17 68.10 16.67 150.0 Z 6.19 67.99 16.63 150.0 10457- AAA UMTS-FDD (DC-HSDPA) X 3.77 65.25 15.79 0.00 150.0 ± 9.6 % Y 3.75 65.50 15.83 150.0 Z 3.75 65.32 15.80 150.0 10458- AAA CDMA2000 (1xEV-DO, Rev. B, 2 X 3.87 70.16 17.10 0.00 150.0 ± 9.6 % Y 3.71 70.34 16.66 150.0 Z 3.84 70.49 17.05 150.0 10459- AAA CDMA2000 (1xEV-DO, Rev. B, 3 X 5.00 67.94 17.87 0.00 150.0 ± 9.6 % Y 4.81 68.13 17.56 150.0									
AAB 99pc duty cycle) Y 6.17 68.10 16.67 150.0 Z 6.19 67.99 16.63 150.0 10457- AAA UMTS-FDD (DC-HSDPA) X 3.77 65.25 15.79 0.00 150.0 ± 9.6 % Y 3.75 65.50 15.83 150.0 Z 3.75 65.32 15.80 150.0 10458- AAA CDMA2000 (1xEV-DO, Rev. B, 2 X 3.87 70.16 17.10 0.00 150.0 ± 9.6 % Y 3.71 70.34 16.66 150.0 Z 3.84 70.49 17.05 150.0 10459- AAA CDMA2000 (1xEV-DO, Rev. B, 3 X 5.00 67.94 17.87 0.00 150.0 ± 9.6 % Y 4.81 68.13 17.56 150.0	40450	IEEE 000 44	_						
Total Color							0.00		± 9.6 %
10457-AAA UMTS-FDD (DC-HSDPA) X 3.77 65.25 15.79 0.00 150.0 ± 9.6 % Y 3.75 65.50 15.83 150.0 Z 3.75 65.32 15.80 150.0 10458-AAA CDMA2000 (1xEV-DO, Rev. B, 2 carriers) X 3.87 70.16 17.10 0.00 150.0 ± 9.6 % Y 3.71 70.34 16.66 150.0	·····								***************************************
AAA	40453	LIMTO FDD /F C 1105 - 4							
10458- AAA CDMA2000 (1xEV-DO, Rev. B, 2		UNITS-FUD (DC-HSDPA)					0.00		± 9.6 %
10458- AAA CDMA2000 (1xEV-DO, Rev. B, 2 carriers) X 3.87 70.16 17.10 0.00 150.0 ± 9.6 % Y 3.71 70.34 16.66 150.0 Z 3.84 70.49 17.05 150.0 10459- AAA CDMA2000 (1xEV-DO, Rev. B, 3 carriers) X 5.00 67.94 17.87 0.00 150.0 ± 9.6 % Y 4.81 68.13 17.56 150.0									
Y 3.71 70.34 16.66 150.0 Z 3.84 70.49 17.05 150.0 10459- AAA CDMA2000 (1xEV-DO, Rev. B, 3 carriers) X 5.00 67.94 17.87 0.00 150.0 ± 9.6 % Y 4.81 68.13 17.56 150.0							0.00		± 9.6 %
10459- CDMA2000 (1xEV-DO, Rev. B, 3 X 5.00 67.94 17.87 0.00 150.0 ± 9.6 %				2 74	70.24	16.60		450.0	
10459- AAA									
Y 4.81 68.13 17.56 150.0							0.00		± 9.6 %
				/ Ω1	69.40	17 56		450.0	
			Z	4.96	68.23	17.89		150.0	

10460-	UMTS-FDD (WCDMA, AMR)	ΧТ	0.79	66.34	14.61	0.00	150.0	± 9.6 %
AAA					45.45		450.0	
		Y	0.84	67.16	15.15		150.0 150.0	
40404	LTE TDD (CC EDMA 4 DB 4 4 MU»	Z X	0.79 100.00	66.65 122.59	14.76 31.33	3.29	80.0	± 9.6 %
10461- AAA	LTE-TDD (SC-FDMA, 1 RB, 1.4 MHz, QPSK, UL Subframe=2,3,4,7,8,9)					3.29		1 9.0 70
		Y	100.00	128.70	33.71		80.0	
		Ζ	100.00	124.88	32.17	0.00	80.0	1069/
10462- AAA	LTE-TDD (SC-FDMA, 1 RB, 1.4 MHz, 16-QAM, UL Subframe=2,3,4,7,8,9)	Х	21.46	90.49	19.92	3.23	80.0	± 9.6 %
		Y	100.00	107.87	23.85		80.0	
		Z	100.00	106.49 74.65	23.49	3.23	80.0 80.0	± 9.6 %
10463- AAA	LTE-TDD (SC-FDMA, 1 RB, 1.4 MHz, 64-QAM, UL Subframe=2,3,4,7,8,9)	Х	5.25		14.70	3.23		I 9.0 %
		Υ	19.71	88.51	18.38		80.0	
		Z	7.19	78.06	15.56	0.00	80.0	1069
10464- AAA	LTE-TDD (SC-FDMA, 1 RB, 3 MHz, QPSK, UL Subframe=2,3,4,7,8,9)	Х	100.00	120.34	30.14	3.23	80.0	± 9.6 %
		Υ	100.00	126.35	32.46		80.0	
		Ζ	100.00	122.50	30.92		80.0	
10465- AAA	LTE-TDD (SC-FDMA, 1 RB, 3 MHz, 16- QAM, UL Subframe=2,3,4,7,8,9)	Х	11.73	83.97	18.05	3.23	80.0	± 9.6 %
		Υ	100.00	107.24	23.55		80.0	
		Z	41.80	97.17	21.26		80.0	
10466- AAA	LTE-TDD (SC-FDMA, 1 RB, 3 MHz, 64- QAM, UL Subframe=2,3,4,7,8,9)	X	4.09	72.04	13.74	3.23	80.0	± 9.6 %
		Υ	8.97	80.87	16.24		80.0	
		Z	4.77	73.97	14.19		80.0	
10467- AAC	LTE-TDD (SC-FDMA, 1 RB, 5 MHz, QPSK, UL Subframe=2,3,4,7,8,9)	Х	100.00	120.57	30.24	3.23	80.0	± 9.6 %
		Υ	100.00	126.64	32.58		80.0	
		Z	100.00	122.76	31.03		80.0	
10468- AAC	LTE-TDD (SC-FDMA, 1 RB, 5 MHz, 16- QAM, UL Subframe=2,3,4,7,8,9)	Х	13.52	85.52	18.51	3.23	80.0	± 9.6 %
		Y	100.00	107.47	23.65		80.0	l l
		Z	60.78	101.09	22.20		80.0	
10469- AAC	LTE-TDD (SC-FDMA, 1 RB, 5 MHz, 64- QAM, UL Subframe=2,3,4,7,8,9)	Х	4.11	72.11	13.77	3.23	80.0	± 9.6 %
		Y	9.29	81.22	16.33		80.0	
		Z	.4.83	74.11	14.24		80.0	
10470- AAC	LTE-TDD (SC-FDMA, 1 RB, 10 MHz, QPSK, UL Subframe=2,3,4,7,8,9)	Х	100,00	120.59	30.24	3.23	80.0	± 9.6 %
		Y	100.00	126.67	32.59		80.0	1
,		Z	100.00	122.78	31.03		80.0	
10471- AAC	LTE-TDD (SC-FDMA, 1 RB, 10 MHz, 16- QAM, UL Subframe=2,3,4,7,8,9)	Х	13.37	85.38	18.46	3.23	80.0	± 9.6 %
		Υ	100.00	107.40	23.62		80.0	
		Z	59.33	100.79	22.11		80.0	
10472- AAC	LTE-TDD (SC-FDMA, 1 RB, 10 MHz, 64-QAM, UL Subframe=2,3,4,7,8,9)	Х	4.08	72.03	13.72	3.23	80.0	± 9.6 %
		Y	9.15	81.05	16.27		80.0	
		Z	4.78	73.98	14.18		80.0	
10473- AAC	LTE-TDD (SC-FDMA, 1 RB, 15 MHz, QPSK, UL Subframe=2,3,4,7,8,9)	X	100.00	120.56	30.23	3.23	80.0	± 9.6 %
		Υ	100.00	126,64	32.58		80.0	
		Z	100.00	122.75	31.02		80.0	
10474- AAC	LTE-TDD (SC-FDMA, 1 RB, 15 MHz, 16-QAM, UL Subframe=2,3,4,7,8,9)	X	13.19	85.24	18.42	3.23	80.0	± 9.6 %
, 100	1	Υ	100.00	107.40	23.61		80.0	
,,,,,		Z	57.55	100.49	22.04		80.0	
10475-	LTE-TDD (SC-FDMA, 1 RB, 15 MHz, 64-	X	4.06	71.97	13.71	3.23	80.0	± 9.6 %
	I DAM III Subtrame=23.4 / 8.91							
AAC	QAM, UL Subframe=2,3,4,7,8,9)	Y	8.99	80.90	16.23		80.0	

10477- AAC	LTE-TDD (SC-FDMA, 1 RB, 20 MHz, 16-QAM, UL Subframe=2,3,4,7,8,9)	Х	11.86	84.06	18.05	3.23	80.0	± 9.6 %
		Y	100.00	107.19	23.51		80.0	
40470	LTE TDD (06	Z	43.65	97.56	21.32		80.0	
10478- AAC	LTE-TDD (SC-FDMA, 1 RB, 20 MHz, 64-QAM, UL Subframe=2,3,4,7,8,9)	X	4.02	71.87	13.66	3.23	80.0	± 9.6 %
		Υ	8.76	80.61	16.13		80.0	
40470	LTC TDD (OO TDV)	Z	4.66	73.74	14.09		80.0	
10479- AAA	LTE-TDD (SC-FDMA, 50% RB, 1.4 MHz, QPSK, UL Subframe=2,3,4,7,8,9)	Х	14.17	93.60	25.28	3.23	80.0	± 9.6 %
		Υ	63.86	118.32	31.85		80.0	
10480-	LTE-TDD (SC-FDMA, 50% RB, 1.4 MHz,	Z	30.71	105.97	28.68		80.0	
AAA	16-QAM, UL Subframe=2,3,4,7,8,9)	X	12.48	86.47	21.39	3.23	80.0	± 9.6 %
		Y	53.06	106.13	26.31		0.08	
10481-	LTE-TDD (SC-FDMA, 50% RB, 1.4 MHz,	Z	23.73	95.20	23.69		80.0	
AAA	64-QAM, UL Subframe=2,3,4,7,8,9)	Х	9.79	82.49	19.78	3.23	80.0	± 9.6 %
		Y	26.62	95.88	23.20		80.0	
10482-	LTE-TDD (SC-FDMA, 50% RB, 3 MHz,	Z	15.46	88.60	21.40		80.0	
AAA	QPSK, UL Subframe=2,3,4,7,8,9)	X	4.76	76.35	18.33	2.23	80.0	±9.6%
		Y	4.38	75.77	17.66		80.0	
10483-	LTE-TDD (SC-FDMA, 50% RB, 3 MHz,	Z	4.74	76.54	18.16		80.0	
AAA	16-QAM, UL Subframe=2,3,4,7,8,9)	X	6.86	78.09	18.71	2.23	80.0	± 9.6 %
		Y	7.58	79.80	18.72		80.0	
10484-	LTC TDD (CC EDMA 500/ DD C MIL	Z	7.91	80.19	19.17		80.0	
AAA	LTE-TDD (SC-FDMA, 50% RB, 3 MHz, 64-QAM, UL Subframe=2,3,4,7,8,9)	X	6.29	76.73	18.22	2.23	80.0	±9.6 %
		Υ	6.51	77.64	17.97		80.0	
40405		Ζ	6.95	78.27	18.51		80.0	
10485- AAC	LTE-TDD (SC-FDMA, 50% RB, 5 MHz, QPSK, UL Subframe=2,3,4,7,8,9)	Х	5.21	77.92	19.79	2.23	80.0	± 9.6 %
		Υ	5.14	78.56	19.82		80.0	
40400		Z	5.34	78.68	19.95		80.0	
10486- AAC	LTE-TDD (SC-FDMA, 50% RB, 5 MHz, 16-QAM, UL Subframe=2,3,4,7,8,9)	Х	4.30	72.12	17.19	2.23	80.0	± 9.6 %
		Υ	4.02	71.85	16.65		80.0	
1010=		Ζ	4.23	72.22	17.03		80.0	
10487- AAC	LTE-TDD (SC-FDMA, 50% RB, 5 MHz, 64-QAM, UL Subframe=2,3,4,7,8,9)	Х	4.25	71.63	16.98	2.23	80.0	± 9.6 %
***************************************		Υ	3.95	71.26	16.39		80.0	
40405		Z	4.16	71.66	16.79		80.0	
10488- AAC	LTE-TDD (SC-FDMA, 50% RB, 10 MHz, QPSK, UL Subframe=2,3,4,7,8,9)	Х	5.17	76.41	19.90	2.23	80.0	± 9.6 %
		Υ	5.01	76.93	20.15		80.0	
40400	LITE TOD (OO FOLK FOR FOR	Z	5.17	76.91	20.10		80.0	
10489- AAC	LTE-TDD (SC-FDMA, 50% RB, 10 MHz, 16-QAM, UL Subframe=2,3,4,7,8,9)	Х	4.47	71.61	18.14	2.23	80.0	± 9.6 %
·····		Υ	4.30	71.84	18.12		80.0	
40400	LITE TOP (OO FOLK)	Z	4.42	71.84	18.19		80.0	
10490- AAC	LTE-TDD (SC-FDMA, 50% RB, 10 MHz, 64-QAM, UL Subframe=2,3,4,7,8,9)	Х	4.53	71.33	18.05	2.23	80.0	± 9.6 %
		Υ	4.36	71.56	18.01		80.0	
10491-	LTE-TDD (SC-FDMA, 50% RB, 15 MHz,	Z X	4.48 5.06	71.55 74.04	18.09 19.16	2.23	80.0 80.0	± 9.6 %
AAC	QPSK, UL Subframe=2,3,4,7,8,9)		***************************************					
		Y	4.88	74.37	19.37	***************************************	80,0	
/ 0 / 0 - 0		Z	5.01	74.33	19.30		80.0	
10492- AAC	LTE-TDD (SC-FDMA, 50% RB, 15 MHz, 16-QAM, UL Subframe=2,3,4,7,8,9)	Х	4.71	70.55	18.02	2.23	80.0	± 9.6 %
		Υ	4.54	70.71	18.05		80.0	
		Z	4.64	70.68	18.06			

10493- AAC	LTE-TDD (SC-FDMA, 50% RB, 15 MHz, 64-QAM, UL Subframe=2,3,4,7,8,9)	Х	4.76	70.36	17.96	2.23	80.0	± 9.6 %
	5 - 2 (iii) 0 a 0 0 0 0 0 0 iii) 1 1 1 1 1 1 1 1 1 1	Y	4.58	70.52	17.98		80.0	
		Z	4.69	70.49	18.00		80.0	
10494- AAC	LTE-TDD (SC-FDMA, 50% RB, 20 MHz, QPSK, UL Subframe=2,3,4,7,8,9)	X	5.60	75.75	19.64	2.23	80.0	± 9.6 %
7770	Qi Cit; OE Gabitanto 2,6,1,1,6,6,7	Y	5.37	76.02	19.87		80.0	
		Z	5.56	76.06	19.81		80.0	
10495- AAC	LTE-TDD (SC-FDMA, 50% RB, 20 MHz, 16-QAM, UL Subframe=2,3,4,7,8,9)	X	4.78	71.03	18.23	2.23	80.0	± 9.6 %
<u> </u>	10 Q/ tivi, GE Oubildino 2,0,111,0,0)	Υ	4.59	71.11	18.27		0.08	
***************************************		ż	4.71	71.14	18,28		80.0	
10496- AAC	LTE-TDD (SC-FDMA, 50% RB, 20 MHz, 64-QAM, UL Subframe=2,3,4,7,8,9)	X	4.83	70.65	18.12	2.23	80.0	± 9.6 %
		Υ	4.64	70.74	18.15		80.0	
		Z	4.75	70.76	18.17	***************************************	80.0	
10497- AAA	LTE-TDD (SC-FDMA, 100% RB, 1.4 MHz, QPSK, UL Subframe=2,3,4,7,8,9)	X	3,37	71.45	15.57	2.23	80.0	± 9.6 %
		Υ	2.72	69.17	13.95		80.0	
		Z	3.09	70.50	14.83		80.0	
10498- AAA	LTE-TDD (SC-FDMA, 100% RB, 1.4 MHz, 16-QAM, UL Subframe=2,3,4,7,8,9)	X	2.40	64.81	11.76	2.23	80.0	±9.6%
	,,,,,,,	Y	1.75	62.03	9.60		80.0	
		Z	2.07	63.39	10.68		80.0	
10499- AAA	LTE-TDD (SC-FDMA, 100% RB, 1.4 MHz, 64-QAM, UL Subframe=2,3,4,7,8,9)	X	2.32	64.18	11.33	2.23	80.0	± 9.6 %
		Υ	1.68	61.41	9.14		80.0	<u> </u>
		Z	1.99	62.76	10.23		80.0	
10500- AAA	LTE-TDD (SC-FDMA, 100% RB, 3 MHz, QPSK, UL Subframe=2,3,4,7,8,9)	Х	5.05	76.85	19.69	2.23	80.0	± 9.6 %
		Υ	4.98	77.59	19.85		80.0	1
		Z	5.12	77,53	19.88		80.0	
10501- AAA	LTE-TDD (SC-FDMA, 100% RB, 3 MHz, 16-QAM, UL Subframe=2,3,4,7,8,9)	X	4.38	71.91	17.55	2.23	80.0	± 9.6 %
		Y	4.19	72.01	17.27	<u> </u>	80.0	
		Z	4.33	72.13	17.50		80.0	
10502- AAA	LTE-TDD (SC-FDMA, 100% RB, 3 MHz, 64-QAM, UL Subframe=2,3,4,7,8,9)	Х	4.41	71.66	17.40	2.23	80.0	± 9.6 %
		Υ	4.21	71.71	17.09		80.0	
		Z	4.36	71.85	17.33		80.0	
10503- AAC	LTE-TDD (SC-FDMA, 100% RB, 5 MHz, QPSK, UL Subframe=2,3,4,7,8,9)	Х	5.10	76.19	19.80	2.23	80.0	± 9.6 %
		Y	4.94	76.71	20.05		80.0	
		Z	5.10	76.67	19.99		80.0	
10504- AAC	LTE-TDD (SC-FDMA, 100% RB, 5 MHz, 16-QAM, UL Subframe=2,3,4,7,8,9)	Х	4,44	71.51	18.08	2.23	80.0	±9.6%
		Υ	4.28	71.74	18.06		80.0	
		Z	4.39	71.73	18.13		80.0	
10505- AAC	LTE-TDD (SC-FDMA, 100% RB, 5 MHz, 64-QAM, UL Subframe=2,3,4,7,8,9)	Х	4.51	71.23	18.00	2.23	80.0	± 9.6 %
		Υ	4.34	71.46	17.96		80.0	
		Z	4.45	71.44	18.03		80.0	
10506- AAC	LTE-TDD (SC-FDMA, 100% RB, 10 MHz, QPSK, UL Subframe=2,3,4,7,8,9)	Х	5.55	75.59	19.57	2.23	80.0	± 9.6 %
		Υ	5.33	75.87	19.80		80.0	
		Z	5.51	75.90	19.73		80.0	ļ
10507- AAC	LTE-TDD (SC-FDMA, 100% RB, 10 MHz, 16-QAM, UL Subframe=2,3,4,7,8,9)	X	4.76	70.96	18.19	2.23	80.0	± 9.6 %
		Y	4.57	71.05	18.23		80.0	
		Z	4.69	71.07	18.24		80.0	

10508- AAC	LTE-TDD (SC-FDMA, 100% RB, 10 MHz, 64-QAM, UL Subframe=2,3,4,7,8,9)	Х	4.81	70.58	18.08	2.23	80.0	± 9.6 %
		Y	4.62	70.68	18.11		80.0	
		Z	4.73	70.68	18.12		80.0	
10509- AAC	LTE-TDD (SC-FDMA, 100% RB, 15 MHz, QPSK, UL Subframe=2,3,4,7,8,9)	X	5.59	73.58	18.84	2.23	80.0	± 9.6 %
		Y	5.39	73.76	19.02	-	80.0	-
		Z	5.53	73.76	18.95		80.0	
10510- AAC	LTE-TDD (SC-FDMA, 100% RB, 15 MHz, 16-QAM, UL Subframe=2,3,4,7,8,9)	Х	5.20	70.42	18.08	2.23	80.0	±9.6 %
		Υ	4.99	70.43	18.12		80.0	
		Z	5.11	70.45	18.12		80.0	
10511- AAC	LTE-TDD (SC-FDMA, 100% RB, 15 MHz, 64-QAM, UL Subframe=2,3,4,7,8,9)	X	5.22	70.10	18.00	2.23	80.0	±9.6 %
		Υ	5.03	70.13	18.04		80.0	
		Z	5.14	70.14	18.03		80.0	<u> </u>
10512- AAC	LTE-TDD (SC-FDMA, 100% RB, 20 MHz, QPSK, UL Subframe=2,3,4,7,8,9)	Х	6.02	75.44	19.39	2.23	80.0	± 9.6 %
		Υ	5.78	75.56	19.57		80.0	
10510		Z	5.97	75.65	19.51		80.0	
10513- AAC	LTE-TDD (SC-FDMA, 100% RB, 20 MHz, 16-QAM, UL Subframe=2,3,4,7,8,9)	X	5.12	70.82	18.23	2.23	80.0	± 9.6 %
		Υ	4.91	70.75	18.25	····	80.0	
40544	LTC TDD (OO FOLK)	Z	5.03	70.83	18.26		80.0	
10514- AAC	LTE-TDD (SC-FDMA, 100% RB, 20 MHz, 64-QAM, UL Subframe=2,3,4,7,8,9)	X	5.09	70.31	18.08	2.23	80.0	± 9.6 %
		Υ	4.90	70.27	18.11		80.0	
		Z	5.01	70.33	18.11		80.0	
10515- AAA	IEEE 802.11b WiFi 2.4 GHz (DSSS, 2 Mbps, 99pc duty cycle)	X	0.92	62.60	13.99	0.00	150.0	± 9.6 %
		Y	0.95	63.05	14.27		150.0	
10516-	IEEE 000 44h MEE 0 4 OU (DOOD E.E.	Z	0.91	62.72	14.07		150.0	
AAA	IEEE 802.11b WiFi 2.4 GHz (DSSS, 5.5 Mbps, 99pc duty cycle)	X	0.48	67.26	14.71	0.00	150.0	± 9.6 %
		Y	0.54	68.48	15.75		150.0	
10517-	IEEE 802,11b WiFi 2.4 GHz (DSSS, 11	Z	0.49 0.75	67.82	15.05	0.00	150.0	
AAA	Mbps, 99pc duty cycle)	Y	0.79	64.05 64.60	14.24	0.00	150.0	± 9.6 %
		Z	0.75	64.23	14.65 14.37		150.0 150.0	<u></u>
10518- AAB	IEEE 802.11a/h WiFi 5 GHz (OFDM, 9 Mbps, 99pc duty cycle)	X	4.52	66.69	16.06	0.00	150.0	± 9.6 %
		Υ	4.44	66.90	16.10		150.0	
		Z	4.47	66.75	16.07		150.0	
10519- AAB	IEEE 802.11a/h WiFi 5 GHz (OFDM, 12 Mbps, 99pc duty cycle)	Х	4.71	66.95	16.20	0.00	150.0	± 9.6 %
		Υ	4.60	67.11	16.21		150.0	
40500		Z	4.65	66.98	16.20		150.0	
10520- AAB	IEEE 802.11a/h WiFi 5 GHz (OFDM, 18 Mbps, 99pc duty cycle)	X	4.56	66.90	16.11	0.00	150.0	± 9.6 %
		Y	4.46	67.05	16.12		150.0	
10521- AAB	IEEE 802.11a/h WiFi 5 GHz (OFDM, 24 Mbps, 99pc duty cycle)	Z X	4.50 4.49	66.93 66.89	16.11 16.09	0.00	150.0 150.0	± 9.6 %
***		Y	4.39	67.03	16.11		150.0	
		Z	4.44	66.91	16.09		150.0	
10522- AAB	IEEE 802.11a/h WiFi 5 GHz (OFDM, 36 Mbps, 99pc duty cycle)	Х	4.55	66.96	16.17	0.00	150.0	± 9.6 %
		Υ	4.45	67.16	16.21		150.0	
		Z	4.50	67.02	16.19		150.0	

10500	IEEE 802.11a/h WiFi 5 GHz (OFDM, 48	X	4,43	66.81	16.00	0.00	150.0	± 9.6 %
10523- AAB	Mbps, 99pc duty cycle)					0.00		± 0.0 /a
		Y	4.35	67.05	16.07		150.0	
		Z	4.38	66.88	16.02		150.0	
10524- AAB	IEEE 802.11a/h WiFi 5 GHz (OFDM, 54 Mbps, 99pc duty cycle)	Х	4.50	66,89	16.14	0.00	150.0	± 9.6 %
		Υ	4.39	67.08	16.18		150.0	
		Z	4.44	66.94	16.15		150.0	
10525- AAB	IEEE 802.11ac WiFi (20MHz, MCS0, 99pc duty cycle)	Х	4.47	65.92	15.72	0.00	150.0	± 9.6 %
		Y	4.40	66.15	15.78		150.0	
		Z	4.43	65.98	15.74	2.00	150.0	1.0.0.0/
10526- AAB	IEEE 802.11ac WiFi (20MHz, MCS1, 99pc duty cycle)	X	4.65	66.29	15.87	0.00	150.0	± 9.6 %
		Y	4.55	66.47	15.91		150.0	
		Z	4.59	66.34	15.88	0.00	150.0	1000
10527- AAB	IEEE 802.11ac WiFi (20MHz, MCS2, 99pc duty cycle)	X	4.57	66.25	15.81	0.00	150.0	± 9.6 %
		Υ	4.47	66.43	15.85		150.0	
		Z	4.52	66.29	15.82		150.0	
10528- AAB	IEEE 802.11ac WiFi (20MHz, MCS3, 99pc duty cycle)	Х	4.58	66.27	15.84	0.00	150.0	± 9.6 %
		Υ	4.49	66.45	15.88		150.0	
		Z	4.53	66.31	15.85	0.00	150.0	± 9.6 %
10529- AAB	IEEE 802.11ac WiFi (20MHz, MCS4, 99pc duty cycle)	Х	4.58	66.27	15.84	0.00	150.0	± 9.6 %
		Y	4.49	66.45	15.88		150.0	
		Z	4.53	66.31	15.85	0.00	150.0	1000
10531- AAB	IEEE 802.11ac WiFi (20MHz, MCS6, 99pc duty cycle)	Х	4.58	66.38	15.85	0.00	150.0	± 9.6 %
		Υ	4.46	66.51	15.87		150.0	
		Z	4.52	66.40	15.86		150.0	
10532- AAB	IEEE 802.11ac WiFi (20MHz, MCS7, 99pc duty cycle)	Х	4.44	66.22	15.78	0.00	150.0	± 9.6 %
		Υ	4.33	66.36	15.80		150.0	
		Z	4.38	66.25	15.78		150.0	
10533- AAB	IEEE 802.11ac WiFi (20MHz, MCS8, 99pc duty cycle)	X	4.59	66.30	15.83	0.00	150.0	± 9.6 %
		Υ	4.49	66.51	15.88		150.0	ļ
		Z	4.54	66.36	15.84		150.0	
10534- AAB	IEEE 802.11ac WiFi (40MHz, MCS0, 99pc duty cycle)	Х	5.13	66.43	15.94	0.00	150.0	±9.6 %
		Υ	5.04	66.54	15.97		150.0	
		Z	5.08	66.45	15.95		150.0	
10535- AAB	IEEE 802.11ac WiFi (40MHz, MCS1, 99pc duty cycle)	Х	5.20	66.61	16.01	0.00	150.0	± 9.6 %
		Υ	5.10	66.71	16.05	ļ	150.0	<u> </u>
		Z	5.15	66.64	16.04		150.0	1.000
10536- AAB	IEEE 802.11ac WiFi (40MHz, MCS2, 99pc duty cycle)	Х	5.06	66.54	15.96	0.00	150.0	± 9.6 %
		Y	4.98	66.67	16.01		150.0	<u> </u>
		Z	5.01	66.57	15.98		150.0	
10537- AAB	IEEE 802.11ac WiFi (40MHz, MCS3, 99pc duty cycle)	X	5.12	66.52	15.95	0.00	150.0	± 9.6 %
		Y	5.03	66.63	15.99		150.0	
10538-	IEEE 802.11ac WiFi (40MHz, MCS4,	Z X	5.07 5.22	66.54 66.56	15.97 16.02	0.00	150.0 150.0	± 9.6 %
AAB	99pc duty cycle)			00.04	40.04	<u> </u>	150.0	-
		Y	5.11	66.64	16.04		150.0	
10515		Z	5.16	66.56	16.02	0.00	150.0	1069
10540- AAB	IEEE 802.11ac WiFi (40MHz, MCS6, 99pc duty cycle)	X	5.14	66.57	16.03	0.00	150.0	± 9.6 %
		Υ	5.04	66.62	16.05		150.0	
		Z	5.10	66.60	16.05		150.0	

10541-	IEEE 802.11ac WiFi (40MHz, MCS7,	X	5,11	66.43	15.96	0.00	150.0	± 9.6 %
AAB	99pc duty cycle)					0.00		19.0 %
		Y	5.02	66.51	15.98		150.0	
10542-	IEEE 802.11ac WiFi (40MHz, MCS8,	$\frac{1}{x}$	5.07 5.27	66.45 66.51	15.97	0.00	150.0	
AAB	99pc duty cycle)				16.02	0.00	150.0	± 9.6 %
		Y	5.18	66.61	16.04		150.0	
10543-	IEEE 802.11ac WiFi (40MHz, MCS9,	Z	5.22	66.53	16.03		150.0	
AAB	99pc duty cycle)	X	5.36	66.57	16.06	0.00	150.0	± 9.6 %
		Y	5.24	66.63	16.08		150.0	
10544-	IEEE 802.11ac WiFi (80MHz, MCS0,	Z X	5.30	66.57	16.07		150.0	
AAB	99pc duty cycle)		5.43	66.55	15.94	0.00	150.0	± 9.6 %
		Y	5.37	66.65	15.97		150.0	
10545-	IEEE 802.11ac WiFi (80MHz, MCS1,	Z	5.40	66.56	15.95		150.0	
AAB	99pc duty cycle)	X	5.64	67.00	16.11	0.00	150.0	±9.6%
		Y	5.55	67.08	16.15		150.0	
10546-	IEEE 802 1100 M/SE: /90M !- MOOC	Z	5.60	67.02	16.13		150.0	
AAB	IEEE 802.11ac WiFi (80MHz, MCS2, 99pc duty cycle)	X	5.50	66.78	16.02	0.00	150.0	± 9.6 %
		Y	5.41	66.80	16.02		150.0	
10547-	IEEE 900 44 co MUE: (OOM III MOOO	Z	5.46	66.76	16.01		150.0	
AAB	IEEE 802.11ac WiFi (80MHz, MCS3, 99pc duty cycle)	Х	5.58	66.83	16.03	0.00	150.0	±9.6 %
		Y	5.49	66.87	16.05		150.0	
10548-	IEEE 000 44 MEE: (00MH MOOA	Z	5.53	66.81	16.03		150.0	
AAB	IEEE 802.11ac WiFi (80MHz, MCS4, 99pc duty cycle)	X	5.89	67.94	16.56	0.00	150.0	± 9.6 %
·		Y	5.69	67.68	16.43		150.0	
40550	IFFE 000 dd DAIEL (0014)	Z	5.80	67.83	16.51		150.0	
10550- AAB	IEEE 802.11ac WiFi (80MHz, MCS6, 99pc duty cycle)	×	5.53	66.79	16.03	0.00	150.0	±9.6 %
		Y	5.46	66.91	16.08		150.0	
40554	1555 000 44 1855 (0014) 140 05	Z	5.49	66.81	16.05		150.0	
10551- AAB	IEEE 802.11ac WiFi (80MHz, MCS7, 99pc duty cycle)	X	5.53	66.82	16.01	0.00	150.0	± 9.6 %
		Y	5.44	66,85	16.02		150.0	
40550		Z	5.49	66.83	16.02		150.0	
10552- AAB	IEEE 802.11ac WiFi (80MHz, MCS8, 99pc duty cycle)	Х	5.44	66.61	15.91	0.00	150.0	± 9.6 %
	***************************************	Y	5.38	66.72	15.95		150.0	
		Z	5.40	66.62	15.92		150.0	
10553- AAB	IEEE 802.11ac WiFi (80MHz, MCS9, 99pc duty cycle)	X	5.53	66.66	15.96	0.00	150.0	± 9.6 %
		Y	5.45	66.72	15.99		150.0	
4000		Z	5.48	66.65	15.97		150.0	
10554- AAC	IEEE 802.11ac WiFi (160MHz, MCS0, 99pc duty cycle)	X	5.84	66.93	16.04	0.00	150.0	± 9.6 %
***************************************		Υ	5.78	67.01	16.06		150.0	
		Z	5.81	66.94	16.05		150.0	
10555- AAC	IEEE 802.11ac WiFi (160MHz, MCS1, 99pc duty cycle)	Х	5.98	67.25	16.17	0.00	150.0	± 9.6 %
		Y	5.90	67.29	16.19		150.0	
40555		Z	5.94	67.25	16.18		150.0	
10556- AAC	IEEE 802.11ac WiFi (160MHz, MCS2, 99pc duty cycle)	X	6.00	67.29	16.19	0.00	150.0	±9.6%
		Υ	5.93	67.35	16.21		150.0	
·		Z	5.96	67.30	16.20		150.0	
10557- AAC	IEEE 802.11ac WiFi (160MHz, MCS3, 99pc duty cycle)	X	5.96	67.20	16.16	0.00	150.0	±9.6 %
		Υ	5.88	67.23	16.17		150.0	
		Z	5.92	67.18	16.16		150,0	

10558- AAC	IEEE 802.11ac WiFi (160MHz, MCS4, 99pc duty cycle)	Х	6.01	67.37	16.26	0.00	150.0	± 9.6 %
		Y	5.92	67.38	16.26		150.0	
***************************************		Z	5.97	67.35	16.26	<u> </u>	150.0	
10560- AAC	IEEE 802.11ac WiFi (160MHz, MCS6, 99pc duty cycle)	X	6.01	67.21	16.22	0.00	150.0	± 9.6 %
-		Y	5.92	67.24	16.23		150.0	
		Z	5.96	67.19	16.22		150.0	
10561- AAC	IEEE 802.11ac WiFi (160MHz, MCS7, 99pc duty cycle)	Х	5.93	67.18	16.25	0.00	150.0	± 9.6 %
		Y	5.85	67.23	16.26		150.0	
		Ζ	5.89	67.18	16.25		150.0	
10562- AAC	IEEE 802.11ac WiFi (160MHz, MCS8, 99pc duty cycle)	X	6.07	67.61	16.46	0.00	150.0	± 9.6 %
		Υ	5.94	67.50	16.40		150.0	
		Ζ	6.01	67.54	16.43		150.0	
10563- AAC	IEEE 802.11ac WiFi (160MHz, MCS9, 99pc duty cycle)	Х	6.39	68.16	16.69	0.00	150.0	± 9.6 %
		Υ	6.02	67.41	16.31		150.0	
	***************************************	Z	6.19	67.71	16.48		150.0	
10564- AAA	IEEE 802.11g WiFi 2.4 GHz (DSSS- OFDM, 9 Mbps, 99pc duty cycle)	X	4.86	66.83	16.26	0.46	150.0	±9.6%
		Υ	4.78	67.03	16.31		150.0	
		Ζ	4.81	66.87	16.27		150.0	
10565- AAA	IEEE 802.11g WiFi 2.4 GHz (DSSS- OFDM, 12 Mbps, 99pc duty cycle)	Х	5.09	67.28	16.58	0.46	150.0	± 9.6 %
		Υ	4.98	67.43	16.60		150.0	i''
		Z	5,03	67.31	16.59		150.0	
10566- AAA	IEEE 802.11g WiFi 2.4 GHz (DSSS- OFDM, 18 Mbps, 99pc duty cycle)	Х	4.93	67,13	16.40	0.46	150.0	±9.6 %
		Υ	4.82	67.27	16.42		150.0	
		Z	4.87	67.15	16.40		150.0	
10567- AAA	IEEE 802.11g WiFi 2.4 GHz (DSSS- OFDM, 24 Mbps, 99pc duty cycle)	X	4.95	67.50	16.74	0.46	150.0	± 9.6 %
		Y	4.84	67.61	16.74		150.0	
		Z	4.90	67.52	16.74		150.0	
10568- AAA	IEEE 802.11g WiFi 2.4 GHz (DSSS- OFDM, 36 Mbps, 99pc duty cycle)	X	4.85	66.93	16.19	0.46	150.0	± 9.6 %
		Y	4.74	67.12	16.24		150.0	
		Z	4.79	66.97	16.19		150.0	
10569- AAA	IEEE 802.11g WiFi 2.4 GHz (DSSS- OFDM, 48 Mbps, 99pc duty cycle)	Х	4.91	67.57	16.79	0.46	150.0	± 9.6 %
.,		Y	4.82	67.76	16.84		150.0	
		Z	4.86	67.64	16.82		150.0	
10570- AAA	IEEE 802.11g WiFi 2.4 GHz (DSSS- OFDM, 54 Mbps, 99pc duty cycle)	X	4.94	67.43	16.73	0.46	150.0	±9.6 %
		Υ	4.84	67.60	16.77		150.0	
		Z	4.89	67.48	16.75		150.0	
10571- AAA	IEEE 802.11b WiFi 2.4 GHz (DSSS, 1 Mbps, 90pc duty cycle)	Х	1.25	65.19	15.53	0.46	130.0	± 9.6 %
		Y	1.27	65.45	15.71		130.0	
		Ż	1.24	65.29	15.60		130.0	
10572- AAA	IEEE 802.11b WiFi 2.4 GHz (DSSS, 2 Mbps, 90pc duty cycle)	X	1.27	65.79	15.87	0.46	130.0	± 9.6 %
		Υ	1.28	66.03	16.05	-	130.0	
		Z	1.26	65.90	15.96		130.0	
10573- AAA	IEEE 802.11b WiFi 2.4 GHz (DSSS, 5.5 Mbps, 90pc duty cycle)	X	2.61	85.52	21.81	0.46	130.0	± 9.6 %
1		Y	2.97	88.51	23.34		130.0	
		Ż	3.01	88.05	22.71		130.0	
10574- AAA	IEEE 802.11b WiFi 2.4 GHz (DSSS, 11 Mbps, 90pc duty cycle)	X	1.44	71.64	18.59	0.46	130.0	± 9.6 %
	par adea add alaid	Y	1.44	71.68	18.74	1	130.0	1

10575- AAA	IEEE 802.11g WiFi 2.4 GHz (DSSS-	X	4.68	66.71	16.37	0.46	130.0	± 9.6 %
AAA	OFDM, 6 Mbps, 90pc duty cycle)	 . _	4.50					
		Y Z	4.59 4.63	66.91 66.76	16.41		130.0	1
10576-	IEEE 802.11g WiFi 2.4 GHz (DSSS-	X	4.70	66.86	16.38	0.46	130.0 130.0	± 9.6 %
AAA	OFDM, 9 Mbps, 90pc duty cycle)				10.70	0.40	100.0	1 3.0 %
		Y	4.61	67.07	16.47		130.0	
10577-	IEEE 802.11g WiFi 2.4 GHz (DSSS-	Z	4.65	66.92	16,44		130.0	
AAA	OFDM, 12 Mbps, 90pc duty cycle)		4.91	67.16	16.60	0.46	130.0	± 9.6 %
		Y	4.79 4.85	67.31	16.62		130.0	
10578- AAA	IEEE 802.11g WiFi 2.4 GHz (DSSS- OFDM, 18 Mbps, 90pc duty cycle)	X	4.81	67.20 67.32	16.60 16.69	0.46	130.0 130.0	± 9.6 %
		Y	4.69	67.44	16.70		130.0	
40570		Z	4.75	67.35	16.70		130.0	
10579- AAA	IEEE 802.11g WiFi 2.4 GHz (DSSS- OFDM, 24 Mbps, 90pc duty cycle)	X	4.58	66.65	16.03	0.46	130.0	± 9.6 %
~		Y	4.47	66.80	16.06		130.0	
10580-	IEEE 802.11g WiFi 2.4 GHz (DSSS-	Z	4.52	66.66	16.02		130.0	
AAA	OFDM, 36 Mbps, 90pc duty cycle)	^ _	4.63	66.68	16.05	0.46	130.0	± 9.6 %
*****		Z	4.52 4.57	66.87	16.11 16.05		130.0	
10581-	IEEE 802.11g WiFi 2.4 GHz (DSSS-	X	4.71	67.36	16.64	0.46	130.0 130.0	± 9.6 %
AAA	OFDM, 48 Mbps, 90pc duty cycle)					0.70		19.0 %
		Y	4.60	67.52	16.66		130.0	
10582- AAA	IEEE 802.11g WiFi 2.4 GHz (DSSS- OFDM, 54 Mbps, 90pc duty cycle)	X	4.65 4.53	67.41 66.42	16.65 15.83	0.46	130.0 130.0	± 9.6 %
	ST SWI, OF MISPS, COPE daily cycle)	Y	4.41	66.60	15.88		130.0	
		Z	4.46	66.43	15.82		130.0	
10583- AAB	IEEE 802.11a/h WiFi 5 GHz (OFDM, 6 Mbps, 90pc duty cycle)	Х	4.68	66.71	16.37	0.46	130.0	± 9.6 %
		Υ	4.59	66.91	16.41		130.0	
10584-	IEEE 802.11a/h WiFi 5 GHz (OFDM, 9	Z	4.63	66.76	16.38		130.0	
AAB	Mbps, 90pc duty cycle)	X	4.70	66.86	16.43	0.46	130.0	± 9.6 %
		Y	4.61	67.07	16.47		130.0	
10585- AAB	IEEE 802.11a/h WiFi 5 GHz (OFDM, 12 Mbps, 90pc duty cycle)	X	4.65 4.91	66.92 67.16	16.44 16.60	0.46	130.0 130.0	± 9.6 %
		Y	4.79	67.31	16,62		130.0	
		Z	4.85	67.20	16.60		130.0	
10586- AAB	IEEE 802.11a/h WiFi 5 GHz (OFDM, 18 Mbps, 90pc duty cycle)	Х	4.81	67.32	16.69	0.46	130.0	± 9.6 %
		Υ	4.69	67.44	16.70		130.0	
10587-	IEEE 902 44 of Wift E CUL (OFDM 24	Z	4.75	67.35	16.70		130.0	
AAB	IEEE 802.11a/h WiFi 5 GHz (OFDM, 24 Mbps, 90pc duty cycle)	X	4.58	66.65	16.03	0.46	130.0	± 9.6 %
		Y	4.47 4.52	66.80	16.06		130.0	
10588-	IEEE 802.11a/h WiFi 5 GHz (OFDM, 36	X	4.63	66.66 66.68	16.02 16.05	0.46	130.0 130.0	± 9.6 %
AAB	Mbps, 90pc duty cycle)	^ Y	4.52	66.87	16.11	V. T U	L	± 3.0 76
		Z	4.57	66.71	16.11		130.0 130.0	
10589- AAB	IEEE 802.11a/h WiFi 5 GHz (OFDM, 48 Mbps, 90pc duty cycle)	X	4.71	67.36	16.64	0.46	130.0	± 9.6 %
		Υ	4.60	67.52	16.66		130.0	
10500		Z	4.65	67.41	16.65		130.0	
10590- AAB	IEEE 802.11a/h WiFi 5 GHz (OFDM, 54 Mbps, 90pc duty cycle)	X	4.53	66.42	15.83	0.46	130.0	± 9.6 %
		Y	4.41	66,60	15.88		130.0	
		Z	4.46	66.43	15.82		130.0	

10591-	IEEE 802.11n (HT Mixed, 20MHz,	X	4.83	66.77	16.47	0.46	130.0	± 9.6 %
AAB	MCS0, 90pc duty cycle)			60.00	16.50		130.0	
		Y	4.74 4.78	66.96 66.82	16.48		130.0	
	IEEE OOO 44 - (IEE Mins of COMMINS	Z	4.78	67.10	16.60	0.46	130.0	± 9.6 %
10592- AAB	IEEE 802.11n (HT Mixed, 20MHz, MCS1, 90pc duty cycle)			l l		0.40		
		Y	4.87	67.27	16.63		130.0	
		Z	4.93	67.14	16.61		130.0	1000
10593- AAB	IEEE 802.11n (HT Mixed, 20MHz, MCS2, 90pc duty cycle)	X	4.91	67.02	16.48	0.46	130.0	± 9.6 %
		Υ	4.80	67.17	16.51		130.0	
		Z	4.85	67.05	16.49		130.0	
10594- AAB	IEEE 802.11n (HT Mixed, 20MHz, MCS3, 90pc duty cycle)	X	4.96	67,18	16.63	0.46	130.0	± 9.6 %
		Y	4.85	67.33	16.66		130.0	
		Z	4.90	67.22	16.64		130.0	
10595- AAB	IEEE 802.11n (HT Mixed, 20MHz, MCS4, 90pc duty cycle)	X	4.93	67.14	16.53	0.46	130.0	± 9.6 %
, , , , ,		Y	4.82	67.31	16.57		130.0	
		T ż	4.87	67.18	16.54		130.0	
10596- AAB	IEEE 802.11n (HT Mixed, 20MHz, MCS5, 90pc duty cycle)	X	4.87	67.14	16.54	0.46	130.0	± 9.6 %
7/\L	MOOO, Jopo daty bydie)	17	4.76	67.30	16.57		130.0	
		Ż	4.81	67.18	16.54		130.0	
10597- AAB	IEEE 802.11n (HT Mixed, 20MHz, MCS6, 90pc duty cycle)	X	4.82	67.05	16.42	0.46	130.0	± 9.6 %
AND	WOSO, Sope daty cycle)	Y	4.71	67.19	16.44		130.0	
		Z	4.76	67.07	16.42		130.0	
10598- AAB	IEEE 802.11n (HT Mixed, 20MHz, MCS7, 90pc duty cycle)	X	4.80	67.28	16.68	0.46	130.0	± 9.6 %
AAD	WC37, 90pc daty cyclej	Y	4.69	67.37	16.67		130.0	
		Z	4.74	67.29	16.67		130.0	
10599-	IEEE 802.11n (HT Mixed, 40MHz,	X	5.50	67.33	16.69	0.46	130.0	± 9.6 %
AAB	MCS0, 90pc duty cycle)	Y	5.40	67.43	16.72		130.0	
		$\frac{1}{Z}$	5.46	67.38	16.72		130.0	
10600-	IEEE 802.11n (HT Mixed, 40MHz,	X	5.67	67.87	16.93	0.46	130.0	±9.6%
AAB	MCS1, 90pc duty cycle)	$\neg \uparrow \neg$	5.53	67.86	16.92		130.0	
		Z	5.61	67.87	16.94	ļ	130.0	
10601-	IEEE 802.11n (HT Mixed, 40MHz,	X	5.54	67.56	16.79	0.46	130.0	± 9.6 %
AAB	MCS2, 90pc duty cycle)	Y	5.42	67.61	16.80		130.0	
		Z	5.48	67.56	16.80		130.0	
10602-	IEEE 802.11n (HT Mixed, 40MHz,	X	5.63	67.58	16.72	0.46	130.0	± 9.6 %
AAB	MCS3, 90pc duty cycle)	Y	5.55	67.79	16.82		130.0	
		Z	5.59	67.64	16.76		130.0	
10603- AAB	IEEE 802.11n (HT Mixed, 40MHz, MCS4, 90pc duty cycle)	X	5.71	67.86	16.99	0.46	130.0	± 9.6 %
AVD	Wicos, John duty Cycle)	Y	5.61	68.00	17.05		130.0	
		$-\frac{1}{Z}$	5.65	67.89	17.01		130.0	
10604- AAB	IEEE 802.11n (HT Mixed, 40MHz, MCS5, 90pc duty cycle)	X	5.50	67.29	16.70	0.46	130.0	± 9.6 %
	inoco, oopo daty oyoto)	Y	5.49	67.68	16.88		130.0	
		Ż	5.47	67.39	16.75		130.0	
10605- AAB	IEEE 802.11n (HT Mixed, 40MHz, MCS6, 90pc duty cycle)	X	5.63	67.69	16.90	0.46	130.0	± 9.6 %
WVD	ivioco, sopo daty cycle)	Y	5.53	67.80	16.94		130.0	_
		Z	5.59	67.74	16.92		130.0	
40606	IEEE 802.11n (HT Mixed, 40MHz,	X	5.39	67.07	16.45	0,46	130.0	± 9.6 %
10606- AAB	MCS7, 90pc duty cycle)					0,70	130.0	- 5.0 /0
ļ		Y	5.27	67.10	16.45	-		-
		Z	5.31	66.99	16.41		130.0	

AAB			4.65	66.04	16.07	0.46	130.0	± 9.6 %
	90pc duty cycle)	Y	4.58	66.26	40.40		1000	
		Z	4.61	66.10	16.12 16.08		130.0 130.0	
10608- AAB	IEEE 802.11ac WiFi (20MHz, MCS1, 90pc duty cycle)	X	4.85	66.45	16.23	0.46	130.0	± 9.6 %
		Y	4.74	66.63	16.28		130.0	
		Z	4.79	66.50	16.25		130.0	
10609- AAB	IEEE 802.11ac WiFi (20MHz, MCS2, 90pc duty cycle)	Х	4.74	66.30	16.07	0.46	130.0	± 9.6 %
		Y	4.63	66.48	16.11		130.0	
10610-	IEEE 000 44 - WEEE (000 H) MOOO	Z	4.68	66.35	16.08		130.0	
AAB	IEEE 802.11ac WiFi (20MHz, MCS3, 90pc duty cycle)	X	4.79	66.46	16.23	0.46	130.0	± 9.6 %
****		Y	4.68	66.63	16.27		130.0	
10611-	IEEE 902 44 oo M//E: /2004 I - 1400 4	Z	4.73	66.50	16.25		130.0	
AAB	IEEE 802.11ac WiFi (20MHz, MCS4, 90pc duty cycle)	X	4.70	66.28	16.09	0.46	130.0	± 9.6 %
		Y	4.60	66.45	16.12		130.0	
10612-	IEEE 802.11ac WiFi (20MHz, MCS5,	Z	4.65	66.31	16.10		130.0	
AAB	90pc duty cycle)	X	4.72	66.43	16.13	0.46	130.0	± 9.6 %
		Y	4.60	66.61	16.18		130.0	
10613-	IEEE 802.11ac WiFi (20MHz, MCS6,	Z	4.66	66.47	16.14		130.0	
AAB	90pc duty cycle)	X	4.72	66.33	16.02	0.46	130.0	± 9.6 %
		Y	4.60	66.47	16.05		130.0	
10614- AAB	IEEE 802.11ac WiFi (20MHz, MCS7, 90pc duty cycle)	Z X	4.66 4.66	66.35 66.50	16.02 16.24	0.46	130.0 130.0	± 9.6 %
7010	cope daty cycle)	Y	4.55	66.60	40.05		400.0	
		Z	4.60	66.62 66.53	16.25 16.25		130.0	
10615- AAB	IEEE 802.11ac WiFi (20MHz, MCS8, 90pc duty cycle)	X	4.71	66.12	15.87	0.46	130.0 130.0	± 9.6 %
	- sope day system	Y	4.60	66.33	15.93		130.0	
		Ż	4.65	66.16	15.88		130.0	
10616- AAB	IEEE 802.11ac WiFi (40MHz, MCS0, 90pc duty cycle)	X	5.31	66.56	16.28	0.46	130.0	± 9.6 %
		Y	5.21	66.65	16.31		130.0	
		Z	5.26	66.57	16.29		130.0	
10617- AAB	IEEE 802.11ac WiFi (40MHz, MCS1, 90pc duty cycle)	X	5.38	66.74	16.35	0.46	130.0	± 9.6 %
		Y	5.29	66.86	16.39		130.0	
		Z	5.34	66.79	16.37		130.0	
10618- AAB	IEEE 802.11ac WiFi (40MHz, MCS2, 90pc duty cycle)	X	5.2 6	66.74	16.36	0.46	130.0	± 9.6 %
		Y	5.18	66.87	16.40		130.0	
40040	IEEE 000 44	Z	5.22	66.77	16.38		130.0	
10619- AAB	IEEE 802.11ac WiFi (40MHz, MCS3, 90pc duty cycle)	X	5.29	66.59	16.22	0.46	130.0	± 9.6 %
		Y	5.19	66.67	16.25		130.0	
40000	IEEE 000 44- 1975 (4019)	Z	5.23	66.58	16.22		130.0	
10620- AAB	IEEE 802.11ac WiFi (40MHz, MCS4, 90pc duty cycle)	Х	5.38	66.62	16.29	0.46	130.0	± 9.6 %
		Y	5.27	66.70	16.31		130.0	
10621- AAB	IEEE 802.11ac WiFi (40MHz, MCS5, 90pc duty cycle)	Z	5.32 5.37	66.62 66.71	16.29 16.45	0.46	130.0 130.0	± 9.6 %
WD	Jope duty cycle)	Y	5.27	66.00	10.47		400.0	
w		Z	5.32	66.80 66.74	16.47 16.47		130.0 130.0	
10622- AAB	IEEE 802.11ac WiFi (40MHz, MCS6, 90pc duty cycle)	X	5,39	66.89	16.53	0.46	130.0	± 9.6 %
WAR	1 000 444, 0,00	Y	5.29	66.97	16.55		130.0	
					. ILL. Lil I		. 1.307.17	

10623-	IEEE 802.11ac WiFi (40MHz, MCS7,	X	5.26	66.41	16.17	0.46	130.0	± 9.6 %
AAB	90pc duty cycle)	^	0.20	00.41	10.11	0.40	100.0	± 0.0 70
, , , ,		Y	5.16	66.51	16.20		130.0	
		Z	5.21	66.44	16.19		130.0	
10624- AAB	IEEE 802.11ac WiFi (40MHz, MCS8, 90pc duty cycle)	X	5.45	66.63	16.34	0.46	130.0	± 9.6 %
		Y	5.35	66.71	16.36		130.0	
		Z	5.40	66.64	16.35		130.0	
10625- AAB	IEEE 802.11ac WiFi (40MHz, MCS9, 90pc duty cycle)	Х	5.87	67.75	16.95	0.46	130.0	± 9.6 %
		Υ	5.59	67.32	16.72		130.0	
		Z	5.77	67.62	16.89		130.0	
10626- AAB	IEEE 802.11ac WiFi (80MHz, MCS0, 90pc duty cycle)	Х	5,59	66.61	16.24	0.46	130.0	± 9.6 %
		Y	5.53	66.71	16.27		130.0	
		Z	5.56	66.63	16.25	0.40	130.0	
10627- AAB	IEEE 802.11ac WiFi (80MHz, MCS1, 90pc duty cycle)	Х	5.86	67.23	16.51	0.46	130.0	± 9.6 %
		Y	5.77	67.31	16.54		130.0	·
		Z	5.82	67.26	16.53		130.0	
10628- AAB	IEEE 802.11ac WiFi (80MHz, MCS2, 90pc duty cycle)	X	5.64	66.75	16.20	0.46	130.0	± 9.6 %
		Υ	5.54	66.76	16.20		130.0	
		Z	5.59	66.73	16.20	0.42	130.0	1000
10629- AAB	IEEE 802.11ac WiFi (80MHz, MCS3, 90pc duty cycle)	Х	5.74	66.86	16.25	0.46	130.0	± 9.6 %
		Y	5.63	66.85	16.25		130.0	
10630-	IEEE 802.11ac WiFi (80MHz, MCS4,	X	5.67 6.27	66.78 68.62	16.22 17.13	0.46	130.0 130.0	± 9.6 %
AAB	90pc duty cycle)	Y	5.98	68.12	16.89		130.0	
		Z	6.16	68.44	17.05		130.0	
10631- AAB	IEEE 802.11ac WiFi (80MHz, MCS5, 90pc duty cycle)	X	6.08	68.18	17.10	0.46	130.0	±9.6 %
71710	Sopo daty cyclo)	Y	5.89	67.92	16.96		130.0	
		Z	6.00	68.07	17.05		130.0	
10632- AAB	IEEE 802.11ac WiFi (80MHz, MCS6, 90pc duty cycle)	X	5,81	67.25	16.65	0.46	130.0	± 9.6 %
		Υ	5.73	67.36	16.70		130.0	
		Z	5.78	67.29	16.68		130.0	
10633- AAB	IEEE 802.11ac WiFi (80MHz, MCS7, 90pc duty cycle)	Х	5.70	66.88	16.30	0.46	130.0	± 9.6 %
		Υ	5.61	66.94	16.32		130.0	
		Z	5.64	66.86	16.29		130.0	
10634- AAB	IEEE 802.11ac WiFi (80MHz, MCS8, 90pc duty cycle)	X	5.68	66.90	16.36	0.46	130.0	± 9.6 %
		Υ	5.59	66.94	16.37		130.0	ļ
		Z	5.63	66.89	16.36		130.0	
10635- AAB	IEEE 802.11ac WiFi (80MHz, MCS9, 90pc duty cycle)	X	5.57	66.28	15.80	0.46	130.0	± 9.6 %
		Y	5.47	66.33	15.83		130.0	
		Z	5.52	66.25	15.79		130.0	
10636- AAC	IEEE 802.11ac WiFi (160MHz, MCS0, 90pc duty cycle)	Х	6.01	67.00	16.34	0.46	130.0	± 9.6 %
		Y	5.95	67.08	16.37	ļ	130.0	
		Z	5.98	67.00	16.35		130.0	1.5.5.5.
10637- AAC	IEEE 802.11ac WiFi (160MHz, MCS1, 90pc duty cycle)	X	6.18	67.41	16.53	0.46	130.0	± 9.6 %
		Y	6.10	67.45	16.54		130.0	<u> </u>
		Z	6.14	67.41	16.54		130.0	1.000
10638- AAC	IEEE 802.11ac WiFi (160MHz, MCS2, 90pc duty cycle)	X	6.18	67.38	16.49	0.46	130.0	± 9.6 %
		Y	6.10	67.42	16.51		130.0	
		Z	6.14	67.38	16.50		130.0	

10639- AAC	IEEE 802.11ac WiFi (160MHz, MCS3,	X	6.15	67.32	16.51	0.46	130.0	± 9.6 %
AAO	90pc duty cycle)	Y	6.07	67.34	16.50	-	130.0	
		Z	6.11	67.30	16.50		130.0	ļ
10640- AAC	IEEE 802.11ac WiFi (160MHz, MCS4, 90pc duty cycle)	X	6.17	67.36	16.47	0.46	130.0	± 9.6 %
		Υ	6.07	67.36	16.47		130.0	
		Z	6.11	67.32	16.45		130.0	
10641- AAC	IEEE 802.11ac WiFi (160MHz, MCS5, 90pc duty cycle)	Х	6.20	67.22	16.42	0.46	130.0	± 9.6 %
		Y	6.14	67.34	16.48		130.0	
10642-	IEEE 000 44 MEE: (400ML 14000	Z	6.17	67.26	16.44		130.0	
AAC	IEEE 802.11ac WiFi (160MHz, MCS6, 90pc duty cycle)	X	6.24	67.47	16.71	0.46	130.0	± 9.6 %
		Y	6.15	67.50	16.71		130.0	
10643-	IEEE 802.11ac WiFi (160MHz, MCS7,	Z	6.19	67.46	16.71		130.0	
AAC	90pc duty cycle)	X	6.08	67.18	16.46	0,46	130.0	± 9.6 %
		Y	6.01	67.25	16.50		130.0	
10644-	IEEE 802.11ac WiFi (160MHz, MCS8,	Z	6.04	67.18	16.47		130.0	
AAC	90pc duty cycle)	X	6.27	67.76	16.77	0.46	130.0	± 9.6 %
		Y	6.11	67.57	16.67		130.0	
10645-	IEEE 802.11ac WiFi (160MHz, MCS9,	Z	6.19	67.64	16.72	0.40	130.0	
AAC	90pc duty cycle)	X	6.75	68.75	17.22	0.46	130.0	± 9.6 %
		Y	6.24	67.62	16.66		130.0	
10646- AAD	LTE-TDD (SC-FDMA, 1 RB, 5 MHz, QPSK, UL Subframe=2,7)	X	6.47 46.96	68.11 124.69	16.92 40.77	9.30	130.0 60.0	± 9.6 %
	a. ord or odorrano z _i rj	Y	100.00	148.37	48.20		60.0	
		Ż	67.01	134.85	43.85		60.0	
10647- AAC	LTE-TDD (SC-FDMA, 1 RB, 20 MHz, QPSK, UL Subframe=2,7)	Х	46.42	125.36	41.11	9.30	60.0	± 9.6 %
	•	Y	100.00	149.72	48.78		60.0	
		Z	63.71	134.73	44.00		60.0	
10648- AAA	CDMA2000 (1x Advanced)	X	0.63	62.54	9.79	0.00	150.0	± 9.6 %
*****		Υ	0.58	62.24	9.19		150.0	
		Z	0.59	62.30	9.35		150.0	
10652- AAB	LTE-TDD (OFDMA, 5 MHz, E-TM 3.1, Clipping 44%)	Х	4.19	68.34	17.06	2.23	80.0	± 9.6 %
		Υ	4.08	68.62	17.03		80.0	
		Z	4.14	68.48	17.06		80.0	
10653- AAB	LTE-TDD (OFDMA, 10 MHz, E-TM 3.1, Clipping 44%)	X	4.68	67.61	17.18	2.23	80.0	± 9.6 %
		Υ	4.56	67.77	17.19		80.0	
10654-	THE TOD (OFDIAM ACARL E TIME)	Z	4.62	67.66	17.19		80.0	
AAB	LTE-TDD (OFDMA, 15 MHz, E-TM 3.1, Clipping 44%)	X	4.63	67.27	17.19	2.23	80.0	± 9.6 %
		Y	4.54	67.39	17.21		80.0	
10655-	LTE-TDD (OFDMA, 20 MHz, E-TM 3.1,	Z X	4.58	67.31	17.20	0.00	80.0	1000
AAB	Clipping 44%)	Y	4.69	67.27	17.23	2.23	80.0	± 9.6 %
		Z	4.60 4.64	67.35	17.25	ļ	80.0	
10658- AAA	Pulse Waveform (200Hz, 10%)	X	19.17	67.28 92.59	17.23 24.24	10.00	80.0 50.0	± 9.6 %
1		Y	41.94	104.68	27.26		50.0	
		Z	24.50	96.17	24.98		50.0	
10659- AAA	Pulse Waveform (200Hz, 20%)	X	100.00	114.36	28.32	6.99	60.0	± 9.6 %
		1	400.00	444.00	07.00			
		Υ	100.00	114.20	27.89		60.0	

10660- AAA	Pulse Waveform (200Hz, 40%)	X	100.00	111.43	25.50	3.98	80.0	± 9.6 %
		Y	100.00	112.46	25.73		80.0	
· · · · · · · · · · · · · · · · · · ·		Z	100.00	110.79	25.07		80.0	
10661- AAA	Pulse Waveform (200Hz, 60%)	X	100.00	110.47	23.74	2.22	100.0	± 9.6 %
		Y	100.00	113.22	24.78		100.0	
***********		Z	100.00	109.90	23.38		100.0	
10662- AAA	Pulse Waveform (200Hz, 80%)	Х	100.00	107.83	20.92	0.97	120.0	± 9.6 %
		Y	100.00	115.39	23.98		120.0	
		Z	100.00	107.00	20.48		120.0	

^E Uncertainty is determined using the max. deviation from linear response applying rectangular distribution and is expressed for the square of the field value.