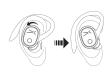
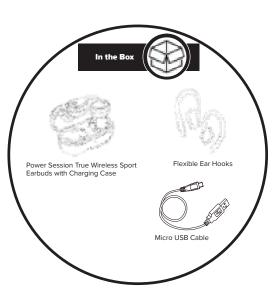


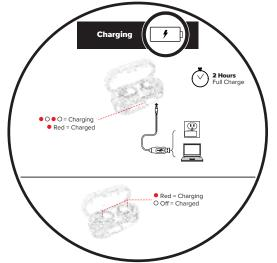
Wearing the Ear Hooks

Your Power Session Sport earbuds come with flexible ear hooks that offers seamless support, comfortability, and security during activities. Below is a visual depiction of how the hooks should fit.



For additional user materials and warranty information, please visit alteclansing.com





Earbud Controls

Left Earbud

Press & Hold 3 sec: ON/OFF Press: Play/Pause/Answer & End call Press 2X: Next Track Press 3X: Increase Volume Press & Hold 2 sec: Reject call/Just Ask*

Right Earbud

Right Earbud
Press & Hold 3 sec: ON/OFF
Press: Phay/Pause/Answer &
End call
Press 2X: Previous Track
Press 3X: Decrease Volume
Press & Hold 2 sec: Reject
call/Just Ask*

Reset Function:

NESSET UNIXOUS.

1. Turn off Bluetooth device and turn off bluetooth Earbuds.

2. Take out one earbud from charging case, the indicator light flashes red and blue alternately, and then click the button four times quickly to turn off the earbud.

3. Take out the other earbud and repeat the step 2

*To use Siri or Google Assistant, you must have a phone that is compatible with one of the two voice assistants (iOS or Android, respectively).

*Your Wireless Earbuds will not work with Siri or Google Assistant if the assistant is not first enabled within the settings on the phone. For more information, see your phone's user manual.

You must be within Bluetooth® range to use Siri or Google Assistant via your Wireless Earbuds.



This device complies with Part IS of the FCC Rules. Operation is subject to the following two conditions: (1) this device may not cause harmful interference, and (2) this device must accept any interference received, including interference that may cause harmful interference that may cause harmful the present of the pre

This equipment has been tested and found to comply with the limits for a Class B digital device, pursuant to Part IS of the FCC Rules. These limits are designed to provide reasonable protection against harmful interference in a residential installation. This equipment generates, such as a can radiate radio frequency energy and, if not installed and used in accordance withthe instructions, may cause harmful interference to radio communications. However, there is no guarantee that interference will not occur in a particular installation.

If this equipment does cause harmful interference to radio or television reception, which can be determined by turning the equipment off and on, the user is encouraged to try to correct the interference by one or more of the following measures:

OLLOW US ON 🔼 👔 🔊 #myalteclansing







