

#### FN-LINK TECHNOLOGY Ltd.

# 承认书 Acknowledgment Letter

Supplier Name: FN-LINK TECHNOLOGY Ltd.

Supplier Address: Office Address: 14th Floor, Block B, Phoenix Zhigu, No.50 Tiezai Road, Gongle Community, Xixiang Street, Baoan District, Shenzhen, China 518000

Supplier Factory: Factory address: No.8, Litong Road, Liuyang Economic & Technical Development Zone, Changsha, Hunan, China 41032

Phone number:86-755-2955-8186 website:www.fn-link.com



# antenna testing

Customer	
Project Name	R110NB-IA
Customer NO.	
specification	R110NB-IA Antenna
Supplier NO.	
Specification NO.	
Write by	Pan Yilin
REV.	Ver.1
Date	2024-8-6
Note	



Version change log Change person Approved by Change date Change content version



# 1. Recognition Letter Project Table (Index)

Number	content	Page number
_	Acknowledgment Letter Cover	one
_	Antenna test report	two
_	Version change record	three
one	Confirmation Letter Project Table	four
two	Test equipment and conditions	five
three	Prototype structure specification	six
four	Finished antenna diagram	seven
five	S11	eight
six	Gain/Efficiency/3D Graph	nine -ten
seven	packing	eleven



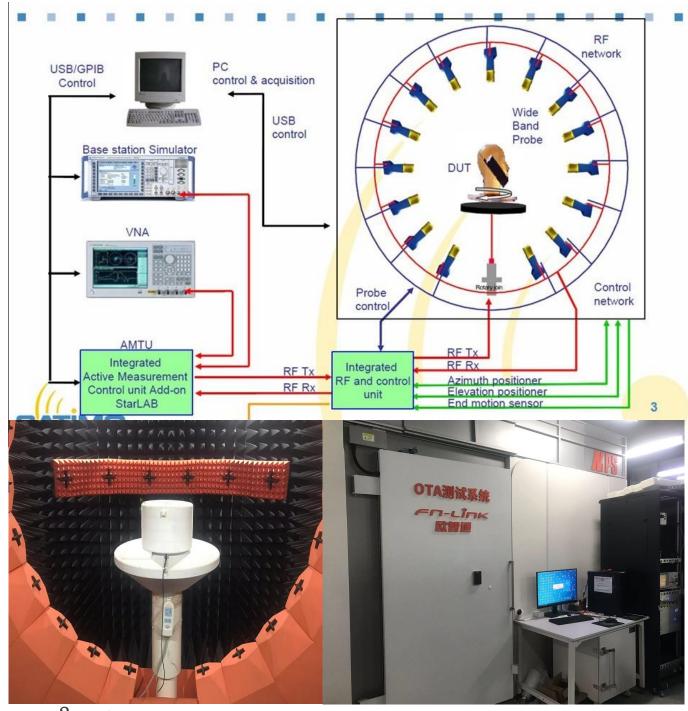
#### (Test Equipment & Conditions)

1.1. Network Analyzers: KEYSIGHT P5002A1.2. Communications

Test Set: R&S CMW 500

1.3. 3D Chamber Test System: (24 probe testing system)

1. Testing principle diagram of microwave anechoic chamber




2. Explanation.

This report summarizes the electrical performance results of the antenna for the project, including the S11 parameters, Gain, and Efficiency of the antenna



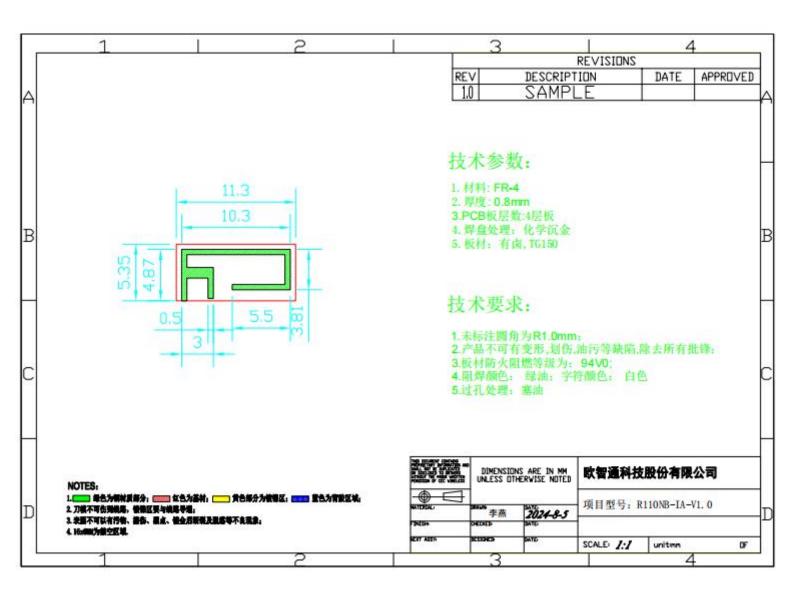
# catalogue

- 1. Complete machine description
- 2. Debugging data report
- 3. Test data

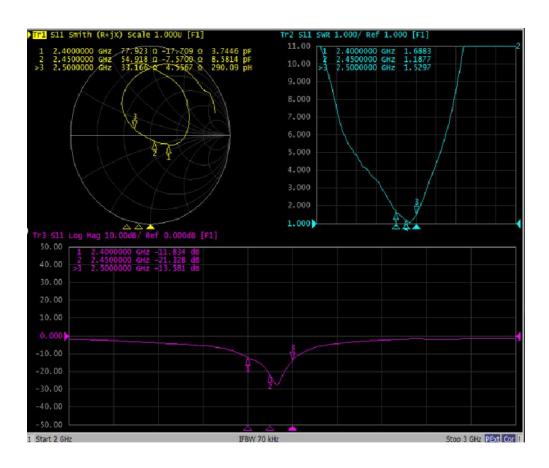




# Finished antenna diagram



#### antenna S11



Freq/GHz	2400	2450	2500
VSWR	1.6	1. 1	1.5



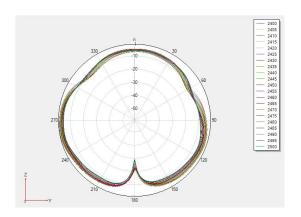
MaxGain/dBi	Efficiency / %
0.04	47.32
0.32	47.97
0.57	48.31
0.76	48.31
0.95	48.64
1.03	48.42
1.11	48.08
1.14	48.42
1.13	47.42
1.03	46.67
1.07	46.88
0.92	45.5
0.91	44.57
0.73	44.06
0.47	41.88
0.22	40.36
0.25	39.54
-0.08	37.15
-0.2	36.06
-0.35	35.32
-0.59	32.96
	0.04 0.32 0.57 0.76 0.95 1.03 1.11 1.14 1.13 1.03 1.07 0.92 0.91 0.73 0.47 0.22 0.25 -0.08 -0.2 -0.35



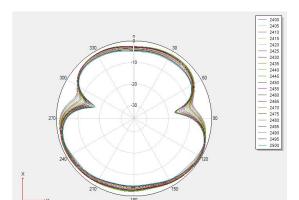
# 2400-2500 antenna Apple diagram Direction diagram

#### ZOX


## ZOY



# XOY



### 3D



#### 产品包装规范 PACKING CRITERION

Page: 1 of 1 Date: 2023.10.13 Part Number: ANTRR-004113L195MMIX Revision: A Customer: ALL Name: 2.4GHz Antenna 1. 200PCS/PE BAG R-NIP-BAG-220150 2.PACKING . Pearl cotton : 1pcs/BOX SIZE:29.0x21.0x16.5cm 4000PCS/BOX 3. SEALING. SIDE FRONT