Test Mode: LTE Band 66 / 5MHz / 1RB / 16QAM



Test Mode: LTE Band 66 / 5MHz / 25RB / 16QAM

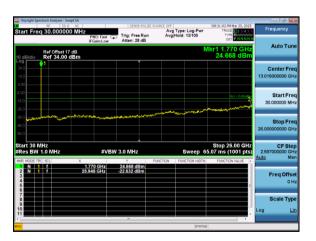


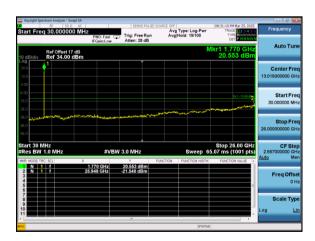
Lowest channel





Middle channel



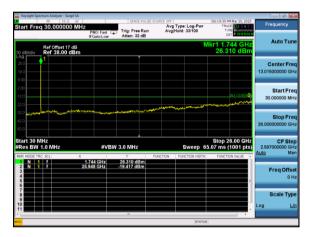


Highest channel

Test Mode: LTE Band 66 / 10MHz / 1RB / 16QAM



Lowest channel



Middle channel

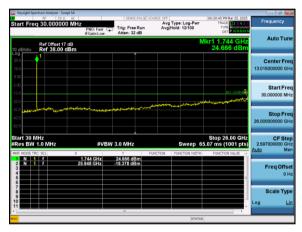


Highest channel

Test Mode: LTE Band 66 / 15MHz / 1RB / 16QAM



Lowest channel



Middle channel

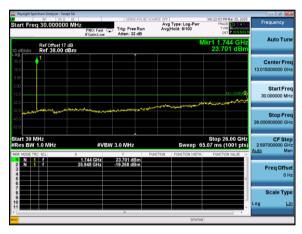


Highest channel

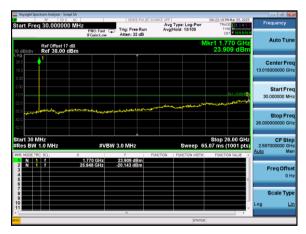
Test Mode: LTE Band 66 / 20MHz / 1RB / 16QAM



Lowest channel

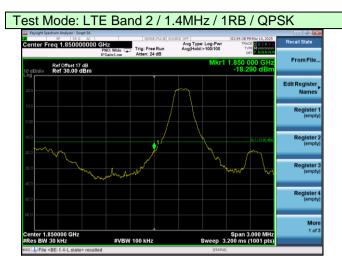


Middle channel



Highest channel

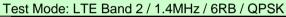
Band Edge





Lowest channel

Highest channel





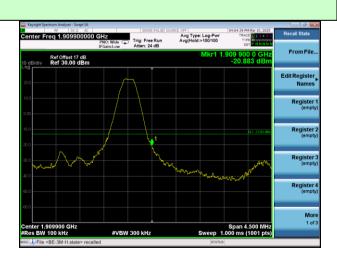


Lowest channel

Highest channel

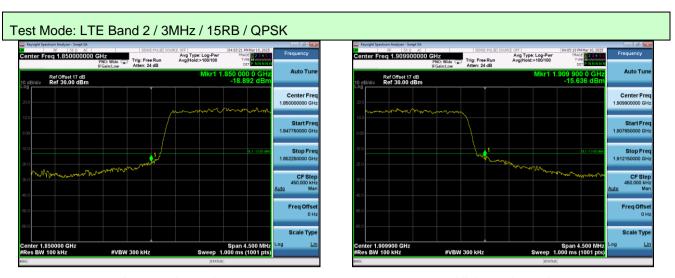
Test Mode: LTE Band 2 / 3MHz / 1RB / QPSK





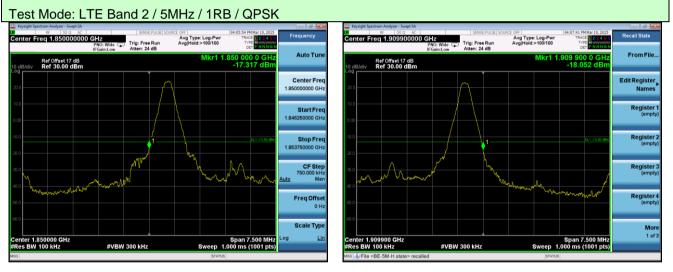
Lowest channel

Highest channel



Lowest channel

Highest channel



Lowest channel



Lowest channel

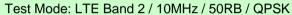
Highest channel

Test Mode: LTE Band 2 / 10MHz / 1RB / QPSK Start Freq 1.850000000 CHz Ref Offset 17 d8 Ref 30,000 dBm Ref 30,000 dBm



Lowest channel

Highest channel







Lowest channel

Highest channel

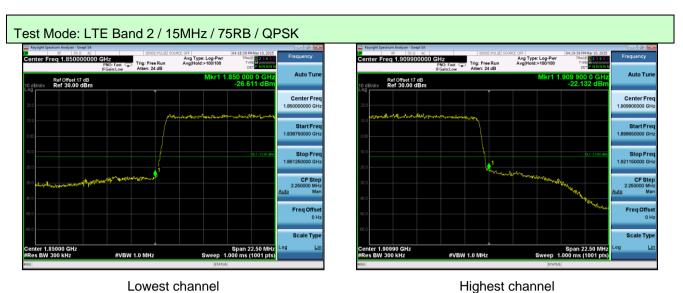
Test Mode: LTE Band 2 / 15MHz / 1RB / QPSK





Lowest channel

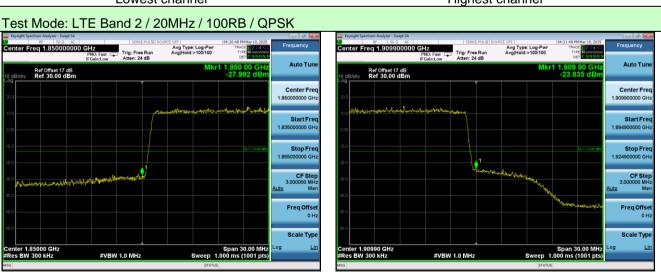
Highest channel



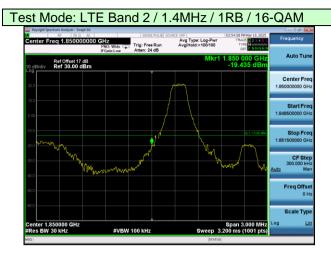
Test Mode: LTE Band 2 / 20MHz / 1RB / QPSK

| Suppression Marger State | Su

Lowest channel Highest channel



Lowest channel Highest channel





Lowest channel

Highest channel

Test Mode: LTE Band 2 / 1.4MHz / 6RB / 16-QAM





Lowest channel

Highest channel

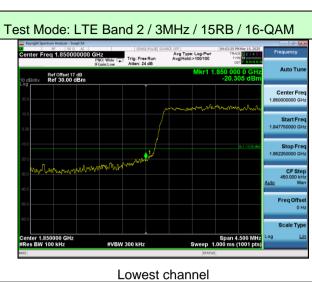
Test Mode: LTE Band 2 / 3MHz / 1RB / 16-QAM





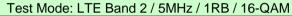
Lowest channel

Highest channel





Highest channel



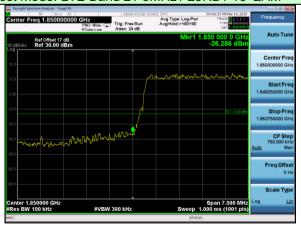




Lowest channel

Highest channel

Test Mode: LTE Band 2 / 5MHz / 25RB / 16-QAM





Lowest channel

Highest channel

Test Mode: LTE Band 2 / 10MHz / 1RB / 16-QAM





Lowest channel

Highest channel

Test Mode: LTE Band 2 / 15MHz / 1RB / 16-QAM



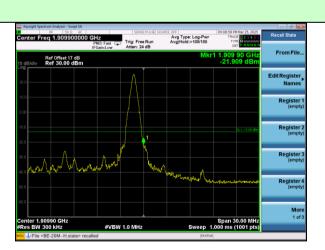


Lowest channel

Highest channel

Test Mode: LTE Band 2 / 20MHz / 1RB / 16-QAM





Lowest channel

Highest channel

Test Mode: LTE Band 4 / 1.4MHz / 1RB / QPSK RF | 50 Ω AC | enter Freq 1.710000000 GHz Avg Type: Log-Pwr Avg|Hold:>100/100 Avg Type: Log-Pwr Avg|Hold:>100/100 Ref Offset 17 dB Ref 30.00 dBm Ref Offset 17 dB Ref 30.00 dBm Center Fre Lowest channel

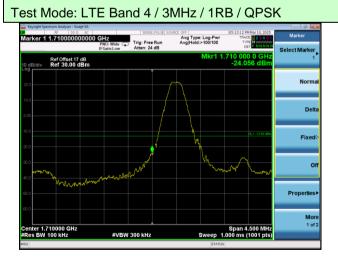


Highest channel



Lowest channel

Highest channel





Lowest channel

Highest channel