



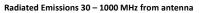
TEST SET-UP PHOTOS Project no.: PRJ0042939 FCC ID: NPI103651 IC: 3072A-103651


Page 1 (2)





Radiated Emissions 30 – 1000 MHz, device in XY-orientation






Radiated Emissions 1 - 18 GHz, device in YZ-orientation The EMCO 3115 antenna is used for EIRP and Band Edge measurements




TEST SET-UP PHOTOS Project no.: PRJ0042939 FCC ID: NPI103651 IC: 3072A-103651

Page 2 (2)



Radiated Emissions 1 – 18 GHz
The EMCO 3117PA antenna is used for spurious measurements

Radiated Emissions 1 – 18 GHz from device, device in YZ-orientation



Radiated Emissions 18 – 26 GHz, device in XY-orientation. Antenna, preamplifier and spectrum analyser in background