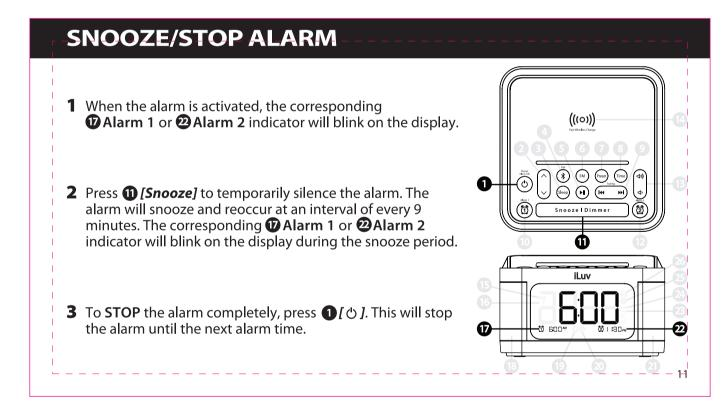
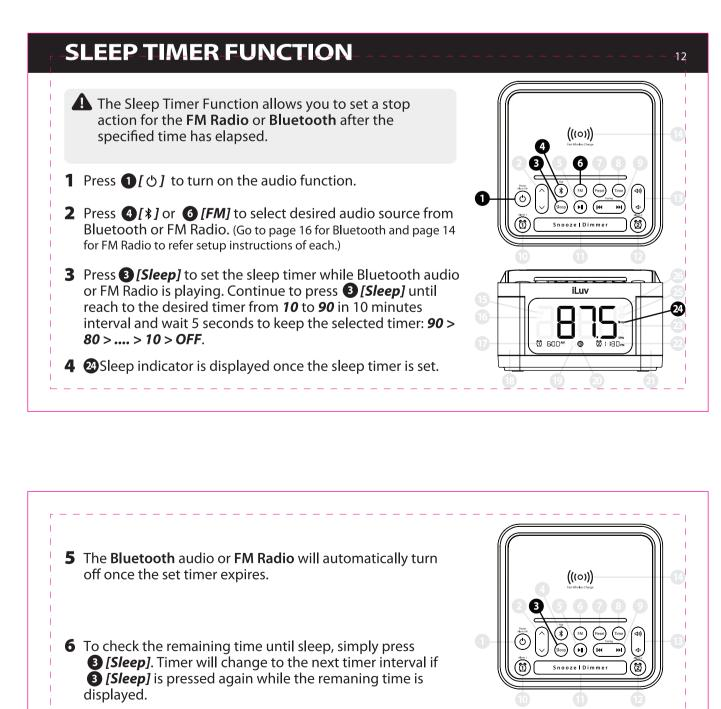


18 19 20 2


-SET ALARMS-

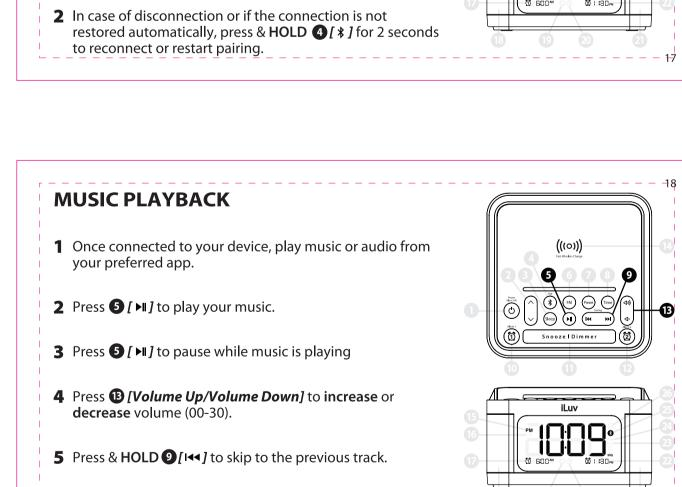
TO SET AN ALARM: Alarm Time > Alarm Source > Alarm Sound Volume



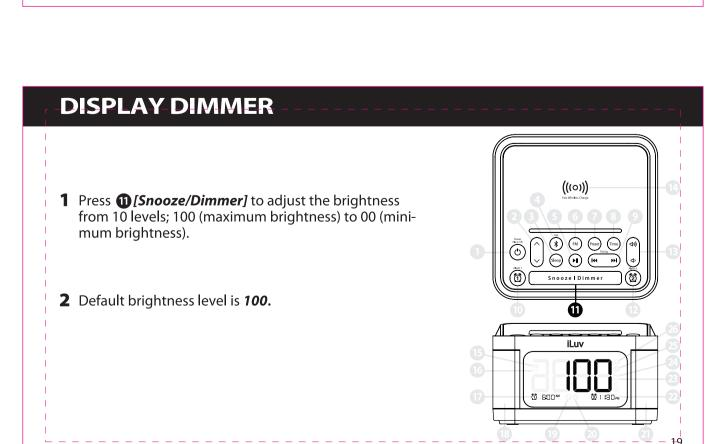


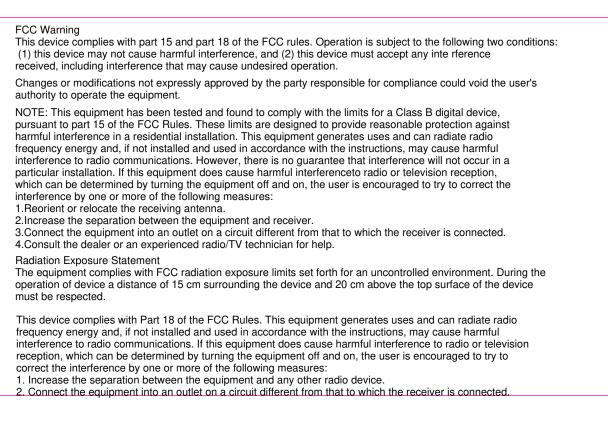


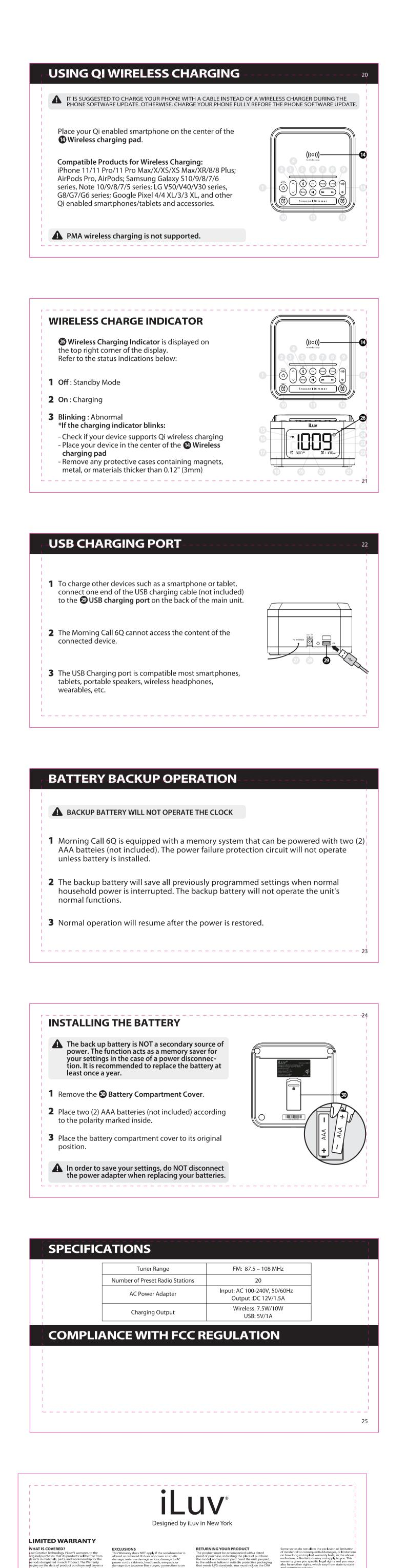




6 Press ⑨[▶] to skip to the next track.







INSTRUCTIONS ON ENVIRONMENT PROTECTION

Port Washington, NY 1105

TAL OR CONSEQUENTIAL DAMAGES FOR 100 FANY EXPRESS OR IMPLIED WARRANTY ON RODUCT, SECEPT TO THE EXTENT PROHIBITED PULCABLE LAW, ANY IMPLIED WARRANTY OF CHANTABILITY OR FITNESS FOR A PARTICULAR RPOSE ON THIS PRODUCT IS LIMITED TO THE INFORM

CUSTOMER SUPPORT If you have any questions or need support, please contact us by visiting http://support.iLuv.com or call our customer service department at 1-866-807-5946,

 the option, ace your product incurred while the product is being returned to ituk int, equivalent to reation on proper seconsult the manual if a replacement manual e, www.iLuv.com
 by an unauthorized service agent, or damage while the product is being returned to ituk if the product was purchased outside the United States, please find an authorized distributor as listed on our web site: www.iLuv.com
 acc str seconsult the manual on our web site: www.iLuv.com

 e, www.iLuv.com
 OBTAINING WARRANTY SERVICE Customers must obtain a Customer Return Authorization number (CRA) on our web site,

OTICE (USA) vice complex with Part 15 of the FCC Rules, or is subject to the condition that this device at cause harmful interference, earch