



EMC Laboratory EMC-measurements Page: 1 of 4

EMC Laboratory MS-Word2000

14 TEST SETUP PHOTOGRAPHS



Picture 1: Test setup for radiated RF output power and spurious emission test below 3 GHz frequency, EUT in vertical orientation



Picture 2: Test setup for spurious emission test over 3 GHz frequency, EUT in horizontal orientation



EMC Laboratory

Page: 2 of 4 MS-Word2000



Picture 3: Test setup for conducted measurements



Picture 4: EUT flip closed



Picture 5: EUT flip open




EMC Laboratory

Page: 3 of 4 MS-Word2000

Identification: T03-070A-EMC

EUT orientations



Picture 6: **VER**



Picture 7: **HOR**





EMC-measurements Page: 4 of 4
EMC Laboratory MS-Word2000



Picture 8: HOR2