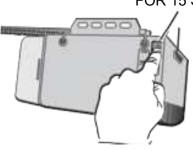
KEYPAD PROGRAMMING INSTRUCTIONS



PRESS THE OPERATOR'S LEARN BUTTON

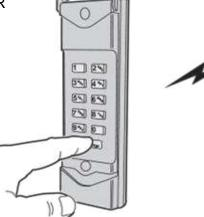
PRESS THE OPERATOR'S FOR 15 SECONDS



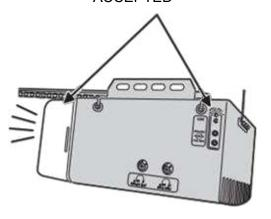
NOTE: PRESSING THE LEARN BUTTON FOR MORE THAN 10 SECONDS WILL ERASE ALL KEYPAD CODES AND REMOTE CONTROLS



WHILE THE LEARN LIGHT IS ON, ENTER A 1-6 DIGIT KEYPAD CODE AND PRESS THE KEYPAD'S START/STOP KEY



OPERATOR LIGHTS FLASH WHEN THE KEYPAD CODE IS ACCEPTED





REPEAT STEPS 1 & 2 FOR ANY ADDITIONAL KEYPAD CODES



Please take attention that changes or modification not expressly approved by the party responsible for compliance could void the user's authority to operate the equipment.

This device complies with Part 15 of the FCC Rules. Operation is subject to the following two conditions:

- (1) This device may not cause harmful interference, and
- (2) This device must accept any interference received, including interference that may cause undesired operation.