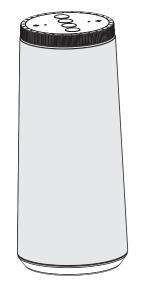
WiFi smart voice speaker ALEXA



# User manual

**TF-06C** 

Thank you for choosing Muzo WiFi speaker. Please read This manual carefully before using and keep it for future reference.

#### **Important Safety Instructions** Keep the unit away from high temperature and high humidity. Do not disassemble, modify or repair the unit.

Warning: Changes or modifications to this unit not expressly approved by the party responsible for compliance could void the user's authority to operate the equipment.

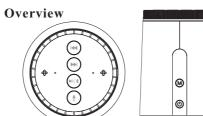
NOTE: This equipment has been tested and found to comply with the limits for a Class B digital device, pursuant to Part 15 of the FCC Rules. These limits are designed to provide reasonable protection against harmful interference in a residential installation. This equipment generate, uses and can radiate radio frequency energy and, if not installed and used in accordance with the instruction, may cause harmful interference to radio communications.

However, there is no guarantee that interference will not occur in a particular installation. If this equipment does cause harmful interference to radio or television reception, which can be determined by turning the equipment off and on, the users is encouraged to try to correct the interference by one or more of the following measures:

·Reorient or relocate the receiving antenna. ·Increase the separation between the equipment and receiver. ·Connect the equipment into an outlet on a circuit different from that to which the receiver is connected. ·Consult the dealer or an experienced radio/TV technician for help.

This device complies with Part 15 of the FCC Rules. Operation is subject to the following two conditions: 1) this device may not cause harmful interference, and 2) this device must accept any interference received, including interference that may cause undesired operation.

The device has been evaluated to meet general RF exposure requirement. The device can be used in portable exposure condition without restriction.



- じ : Long press to turn ON/OFF unit
- ► ||/# : Short press to play or pause music in Bluetooth mode and TF card mode. Long press to mute the microphone.

VOL+/-: Turn the knob to adjust the volume.

- : Short press to select previous music.
- ➡ : Short press to select next music.
- Long press to network setup mode. Push to Talk: under WiFi MODE Short press this button to talk to Alexa.

M : Long Press 10s to reset. Short press this button to switch WiFi, Bluetooth, AUX and TF card mode. In Bluetooth mode, search"TF-06C" and pair your device with the speaker

USB Cable x 1

Power Adaptor x 1

Warranty Card x 1

#### Specification:

Power Output: 16W=8W+8W WiFi Speaker x 1 Frequency response: 50Hz-20KHz Power Input: 5V-2A User Manual x 1 Separation:  $\geq 40$ db S/N Ration:  $\geq$  75db

Dimension: 76 \*88\*198 mm

#### About Alexa

Alexa is a Amazon's cloud-based voice service that is always getting smarter. Alexa provides capacities or Skills that enables customers to interact with devices in a more intuitive way using just your voice.

Just ask Alexa to answer your questions, play music, read the news, get weather and traffic reports, add things to your to-do list, control your smart home, and more. The more your use Alexa, the more it adapts to your speech patterns, vocabulary, and preferences with news features continually being added.

## Enable Alexa

Download MUZO App and connect your device to internet. Then please log in your Amazon Account in MUZO App to enable the Alexa function.

### About Our App

Visit Apple Store (Amazon Apple Store), search "MUZO" to down the APP, Using our APP, you may play various online music and radio. For each different music resources. you should register an account to enable the connection. We can make change "MUZO" to Customer's name

Remark: If your device is Android O/S Devices, you can get MUZO at Google Market, once you place order with us, We also can change MUZO to your kind of name.

# Package Contents: | Online resources

You may explore various music services in the MUZO APP Amazon Music iHeart Radio Tuneln Find out more in our APP

Amazo, Alexa and all related logos are trademarks of Amazon.com. Inc. or its affiliates

# Things to Try with Alexa

Just Ask "Alexa, [Insert Below]" Play Music Play some Jazz from Amazon Music. Shuffle my dinner party playlist. Play my [artist name] station Add this to my library.

Discover & Buv Music What song is this? Buy this song.

Kindle EBooks and Audiobooks Read my Kindle Book. Read [Book Name] from Audible.

**Ouestions & Answers** 

Tell me a joke Wikipedia: Abraham Lincoln. What is the time in Moscow?

#### Sports

What's the score of the [team name] game? When do the [team name] play next?

To explore more Things to Try with Alexa go to www.amazon.com/Meet Alexa and download the Amazon Alexa App on iOS or Android

News, Weather & Traffic Play my Flash Briefing. What's the weather? How is my commute looking?

Shop Amazon Order laundry detergent. Buy more paper towels.

Alarms & Timers Set an alarm for 7 a.m. Set a timer for 45 minutes.


> Use These Anytime Volume five. Repeat that.



MUZO Open your mind, you are the maker

We'd love to hear from you!

**TF-06C** 



# **FCC Caution:**

This device complies with part 15 of the FCC Rules. Operation is subject to the following two conditions: (1) This device may not cause harmful interference, and (2) this device must accept any interference received, including interference that may cause undesired operation.

Any Changes or modifications not expressly approved by the party responsible for compliance could void the user's authority to operate the equipment.

**Note:** This equipment has been tested and found to comply with the limits for a Class B digital device, pursuant to part 15 of the FCC Rules. These limits are designed to provide reasonable protection against harmful interference in a residential installation. This equipment generates uses and can radiate radio frequency energy and, if not installed and used in accordance with the instructions, may cause harmful interference to radio communications. However, there is no guarantee that interference will not occur in a particular installation. If this equipment does cause harmful interference to radio or television reception, which can be determined by turning the equipment off and on, the user is encouraged to try to correct the interference by one or more of the following measures:

-Reorient or relocate the receiving antenna.

-Increase the separation between the equipment and receiver.

-Connect the equipment into an outlet on a circuit different from that to which the receiver is connected.

-Consult the dealer or an experienced radio/TV technician for help.

The device has been evaluated to meet general RF exposure requirement. The device can be used in portable exposure condition without restriction.