## 16. TEST SETUP PHOTOGRAPHS

FCC ID: ZNFQ720PS	PCTEST*	HAC (T-COIL) TEST REPORT	LG	Approved by: Quality Manager
Filename:	Test Dates:	DUT Type:		Page 84 of 86
1M1904220061-11-R1.ZNF	05/14/2019 - 05/16/2019	Portable Handset		

© 2019 PCTEST Engineering Laboratory, Inc.




Figure 16-1
Test Setup for Wireless Device





Figure 16-2 Test Setup for Wireless Device

FCC ID: ZNFQ720PS	PCTEST*	HAC (T-COIL) TEST REPORT	(LG	Approved by: Quality Manager
Filename:	Test Dates:	DUT Type:		Page 85 of 86
1M1904220061-11-R1.ZNF	05/14/2019 - 05/16/2019	Portable Handset		

© 2019 PCTEST Engineering Laboratory, Inc.



Axial Radial (Transverse)

Figure 16-3

T-Coil Scan Overlay Magnetic Field Distributions

Note: Final measurement locations are indicated by a cursor on the contour plots. The VoWIFI over IMS for Radial measurement location is indicated by a blue cursor.

FCC ID: ZNFQ720PS	PCTEST*	HAC (T-COIL) TEST REPORT	(LG	Approved by: Quality Manager
Filename:	Test Dates:	DUT Type:		Page 86 of 86
1M1904220061-11-R1.ZNF	05/14/2019 - 05/16/2019	Portable Handset		

© 2019 PCTEST Engineering Laboratory, Inc.

REV 3.3.M 2/1/2019