

# 1. Photographs of AC Conducted Emissions Test Configuration

## Test Mode: Mode 1



FRONT VIEW



**REAR VIEW** 

SPORTON INTERNATIONA	L INC. EMC &	Wireless C	Communications	Laboratory
----------------------	--------------	------------	----------------	------------

Page No.

: 1 of 6



# 2. Photographs of Radiated Emissions Test Configuration

Test Configuration: 30MHz~1GHz / Test Mode: Mode 2



FRONT VIEW

**REAR VIEW** 

SPORTON INTERNATIONAL INC	C. EMC & Wireless	Communications	Laboratory
---------------------------	-------------------	----------------	------------

Page No.

: 2 of 6




## Test Configuration: Above 1GHz

Test Mode: Mode 1 and Mode 4

FRONT VIEW

**REAR VIEW** 



Appendix F


SPORTON INTERNATIONA	L INC. EMC &	& Wireless	Communications	Laboratory
----------------------	--------------	------------	----------------	------------

Page No.

: 3 of 6

SPORTON LAB.

Test Mode: Mode 2 and Mode 5



FRONT VIEW

**REAR VIEW** 

SPORTON INTERNATIONAL INC	. EMC & Wireless	Communications	Laboratory
---------------------------	------------------	----------------	------------

Page No.

: 4 of 6



Test Mode: Mode 3

FRONT VIEW



**REAR VIEW** 


SPORTON INTERNATIONA	L INC. EMC &	& Wireless	Communications	Laboratory
----------------------	--------------	------------	----------------	------------

Page No.

: 5 of 6



# 3. Photographs of RF Conducted Test Configuration



FRONT VIEW



------THE END------

SPORTON INTERNATIONAL INC. EMC & Wireless Communications Laboratory

Page No.

: 6 of 6