TEST PHOTOGRAPHS 18.

See following Attached Pages for setup photographs.

FCC ID: ZNFQ730VM	HAC (RF EMISSIONS) TEST REPORT		LG	Approved by: Quality Manager	
Filename:	Test Dates:	DUT Type:		Page 79 of 81	
1M2003310054-02-R1.ZNF	04/14/2020 - 04/23/2020	Portable Handset		rage 79 01 61	




Figure 18-1 Ear Reference Point HAC Phantom Alignment




Figure 18-2 HAC Phantom Plane Alignment

FCC ID: ZNFQ730VM	PCTEST: Froat to be port of the reserver.	HAC (RE EMISSIONS) TEST REPORT		Approved by: Quality Manager	
Filename:	Test Dates:	DUT Type:		Dogg 90 of 94	
1M2003310054-02-R1.ZNF	04/14/2020 - 04/23/2020	Portable Handset		Page 80 of 81	

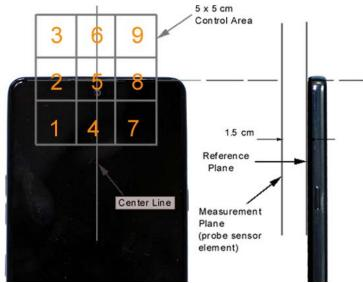


Figure 18-3 5x5 Scan grid above WD (Acoustic Scan Area pictured)



Figure 18-4 E-Field WD Scan overlay (T-Coil Centered Scan Area pictured)

FCC ID: ZNFQ730VM	HAC (RF EMISSIONS) TEST REPORT		① LG	Approved by: Quality Manager
Filename:	Test Dates:	DUT Type:		Page 81 of 81
1M2003310054-02-R1.ZNF	04/14/2020 - 04/23/2020	Portable Handset		Fage 61 01 61