

Page: 96 / 101 Rev.: 00

APPENDIX I PHOTOGRPHS OF TEST SETUP

RADIATED EMISSION MEASUREMENT SETUP


Below 1GHz









Page: 97 / 101 Rev.: 00






Page: 98 / 101 Rev.: 00







Page: 99 / 101 Rev.: 00



RF CONDUCTED SETUP






Page: 100 / 101 Rev.: 00

Report No.: T180918N02-RP1

CONDUCTED EMISSION SUREMENT SETUP

MODE: LINE







Page: 101 / 101 Rev.: 00

CONDUCTED EMISSION SUREMENT SETUP

MODE: PHONO

