## **Test Setup Photos of the EUT**

Test Setup Photo(s) of Radiated Emissions Measurement




Fig. 1 (Below 30MHz)





Fig. 2 (30MHz~1GHz)

## Test Setup Photo of Line Conducted Emissions Measurement



AC Conducted Emission of charge from power adapter mode