
DATE: JANUARY 19, 2016 IC ID: 20951-ANC1115

11. SETUP PHOTOS


11.1. ANTENNA PORT CONDUCTED RF MEASUREMENT SETUP




11.2. RADIATED RF MEASUREMENT SETUP (BELOW 1 GHz)

DATE: JANUARY 19, 2016

IC ID: 20951-ANC1115







11.3. RADIATED RF MEASUREMENT SETUP (ABOVE 1 GHz)


DATE: JANUARY 19, 2016


IC ID: 20951-ANC1115





11.4. POWERLINE CONDUCTED EMISSIONS MEASUREMENT SETUP





END OF REPORT

Page 25 of 25

DATE: JANUARY 19, 2016

IC ID: 20951-ANC1115